



living better together

Ladies and gentlemen, dear shareholders, dear UNIQA customers,

With this Solvency and Financial Condition Report, we want to share with you a comprehensible overview of the UNIQA Group and its risk and capital position for 2022. A sound solvency position and proactive approach to risks continue to form the basis of our business actions for the benefit of our customers, employees and shareholders.

The review for 2022 is unfortunately heavily marred by the tragic events in Ukraine. The UNIQA Group and its employees were also directly affected through our companies in Russia and Ukraine. The initial focus in Ukraine following the outbreak of the war was on supporting Ukrainian colleagues and their families in fleeing the war while also maintaining business operations. This ranged from organising housing outside the country, to collecting donations and setting up a buddy system for refugee colleagues.

Even though 2022 was challenging and heavily influenced by the war in Ukraine and the associated economic factors, the UNIQA Group recorded a noticeable increase in both its corporate result and its solvency ratio. This development was heavily influenced by the capital market environment. The effects on interest rate trends and the rise in the euro yield curve also had the most significant impact on the increase in the UNIQA Group's capitalisation ratio. This further reinforced our resilience to unexpected shocks. UNIQA will continue to monitor economic developments closely so as to be able to react quickly to potential changes or other events.

Huge efforts were made in 2022 to achieve the goals of the "UNIQA 3.0" corporate strategy. Following on from what has been a successful year, it is still important to continue setting ambitious goals. UNIQA not only wants to meet the expected challenges, but also use them as an opportunity to keep evolving. The continuous development of risk management and the models used to measure and control the solvency and financial condition form an essential basis for this.

We hope that this report on the 2022 solvency and financial condition of our company helps to further strengthen your trust in UNIQA and our products and services.

Many thanks for this trust. Yours sincerely,

ludos

Kurt Svoboda

CFO/CRO UNIQA Insurance Group AG

Contents

Executive summary	5
A Business and performance	8
A.1 Business activities	8
A.2 Technical result	12
A.3 Investment performance	16
A.4 Performance of other activities	18
A.5 Any other information	
B System of governance	20
B.1 General information on the system of governance	20
B.1.1 Supervisory Board	20
B.1.2 Management Board and committees	22
B.1.3 Key functions	26
B.1.4 Remuneration	
B.1.5 Significant related party transactions with companies and individuals	35
B.2 Fit and proper requirements	
B.3 Risk management system including the company's Own Risk and Solvency Assessment	
B.3.1 General	39
B.3.2 Risk management, governance and organisational structure	
B.3.3 Risk strategy	
B.3.4 Risk management process	41
B.3.5 Risk-related committees	
B.3.6 Governance of the partial internal model	
B.3.7 The company's Own Risk and Solvency Assessment (ORSA)	43
B.4 Internal control system	46
B.4.1 Overview of the internal control system	
B.4.2 Compliance function	46
B.5 Internal audit function	46
B.6 Actuarial function	47
B.7 Outsourcing	47
B.8 Any other information	
C Risk profile	
C.1 Underwriting risk	
C.1.1 Description of the risk	
C.1.2 Risk exposure	
C.1.3 Risk assessment	54
C.1.4 Risk concentration	56
C.1.5 Risk mitigation	
C.1.6 Stress and sensitivity analyses	58
C.2 Market risk	58
C.2.1 Description of the risk	58
C.2.2 Risk exposure	59
C.2.3 Risk assessment	59
C.2.4 Risk concentration	60
C.2.5 Risk mitigation	
C.2.6 Stress and sensitivity analyses	
C.3 Credit risk/default risk	62
C.3.1 Description of the risk	
C.3.2 Risk exposure	62

C.3.3 Risk assessment	63
C.3.4 Risk concentration	63
C.3.5 Risk mitigation	63
C.3.6 Stress and sensitivity analyses	63
C.4 Liquidity risk	64
C.4.1 Description of the risk	64
C.4.2 Risk exposure	64
C.4.3 Risk assessment and risk mitigation	64
C.4.4 Stress and sensitivity analyses	65
C.5 Operational risk	65
C.5.1 Description of the risk	65
C.5.2 Risk exposure	65
C.5.3 Risk assessment	65
C.5.4 Risk concentration	65
C.5.5 Risk mitigation	66
C.5.6 Stress and sensitivity analyses	66
C.6 Other material risks	66
C.7 Any other information	66
C.7.1 Risk concentration	66
C.7.2 Risk mitigation from deferred tax	68
D Measurement for solvency purposes	69
D.1 Assets	
D.2 Technical provisions	78
D.2.1 Non-life technical provisions	79
D.2.2 Life and health (similar to life) technical provisions	84
D.2.3 Use of volatility adjustments	87
D.3 Other liabilities	87
D.4 Alternative methods for measurement	
D.5 Any other information	
E Capital management	93
E.1 Own funds	93
E.2 Solvency capital requirement and minimum capital requirement	98
E.3 Use of the duration-based equity risk sub-module in the calculation of the solvency capital requirements	
E.4 Differences between the standard formula and any internal models used	
E.5 Non-compliance with the minimum capital requirement or solvency capital requirement	103
E.6 Any other information	
Appendix I – Affiliated companies and associates as at 31 December 2022	104
Appendix II – QRTs	
Appendix III – Regulatory requirements for the SFCR	
List of figures	
List of tables	
Glossary	134

Executive summary

The following executive summary is aimed at providing a compact overview of the main content in this Solvency and Financial Condition Report of the UNIQA Group.

The figures stated here, both in the executive summary and in the report itself, relate exclusively to UNIQA Group.

For all other figures, please refer to the respective reports of the individual companies for 2022.

We present the company and its underlying business model together with the most important figures related to premium revenues, benefits and investment performance in Chapter A, Business and performance. Overview:

The UNIQA Group provides its customer with a comprehensive portfolio of products in property and casualty insurance, life insurance and health insurance.

The listed holding company, UNIQA Insurance Group AG, manages the Group and also operates in the indirect insurance business (i.e. inward reinsurance).

UNIQA Österreich Versicherungen AG is a wholly owned subsidiary of UNIQA Insurance Group AG and has been the Group's only direct insurer on the Austrian market since 1 October 2016. Business activities include all product lines as in the UNIQA Group.

The UNIQA Group operates in the core markets of Austria and Central and Eastern Europe as well as, on a lesser scale, in Western Europe. The Group is now made up of more than 80 companies in 18 countries.

With its comprehensive product range, UNIQA is a multiline insurance company that sells its products based on a multi-channel strategy – that means using all sales channels likely to produce successful results (exclusive sales, insurance brokers, banks and direct sales). The objective is to achieve a balanced mix between the business lines, with a consciously managed surplus in property and casualty insurance in the previously ongoing low interest rate environment.

UNIQA's total premium volume, including savings portions from unit-linked and index-linked life insurance in the amount of €335.0 million (2021: €324.6 million), increased by 3.9 per cent to €6,605.2 million in 2022 (2021: €6,358.0 million). Premiums written in property and casualty insurance increased by 5.6 per cent to €3,686.0 million in 2022 (2021: €3,489.5 million). In health insurance, premiums written rose by 4.1 per cent to €1,277.3 million in the reporting period (2021: €1,226.5 million). In life insurance, premiums written including the savings portion of unit-linked and index-linked life insurance remained stable overall at €1,641.9 million (2021: €1,642.0 million).

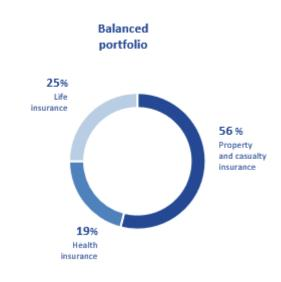


Figure 1: Distribution of premiums by UNIQA Group's lines of business

Details on the individual business lines and explanations on their developments are provided in Chapters A.2 to A.5.

As outlined in Chapter B, System of governance, UNIQA has developed the organisational structure further within the scope of the preparations for Solvency II, resulting in a transparent system with clear assignments and an appropriate separation of responsibilities. The core of this system is the "three lines" concept, with clear distinctions between those parts of the organisation that assume the risk within the scope of business activities (first line), those that monitor the assumed risk (second line) and those that carry out the independent internal reviews (third line).

A comprehensive committee structure is available as a strategic supervisory, advisory and decision-making body to the Holding Management Board. The topics of risk management, reserving, asset liability management (ALM), remuneration, as well as issues related to security management and data protection are covered in these committees. Last year, another committee was established for ESG (environmental, social and governance) issues. Establishing key functions is also a crucial element in the system of governance. UNIQA has also defined asset management and reinsurance as key functions in addition to four mandatory governance functions under statute (actuarial function, risk management, compliance and internal audit). Clear definitions of the remuneration principles and the requirements for the professional qualifications ("fit") and personal reliability ("proper") of persons who actively run the company or hold other key functions also form part of a fitting system of governance.

Particular attention is paid to the risk management system as an integral part of the system of governance. It defines responsibilities, processes and general rules that allow us to manage our risks effectively and appropriately. The clear objective is to allow the insights acquired from the risk management system – from risk identification to risk assessment – to be used in strategic and material corporate decision-making. The company's Own Risk and Solvency Assessment (ORSA) plays an important role here.

The details on the composition and calculation of the risk capital are outlined in Chapter C, Risk profile. This includes above all the material risks related to underwriting, market risks, credit risks or risks of default along with operational risks. As a multiline insurance company, UNIQA is well diversified. The following overview illustrates the capital requirements for the individual risk modules, the overall solvency capital requirement (SCR), and the accompanying own funds.

SCR development per risk module 5,607 0.8% Tier 3 17.6% Tier 2 145 492 463 2.339 220 56 2,284 2,066 -980 -330 Change vs. 2021 293 11 18 17 13 -16 -18 -414 -430 -456

Figure 2: Risk profile of the UNIQA Group (in € million)

As a result of the significant share of long-term liabilities from the life and health insurance business where we invest our customers' money, we set ourselves a correspondingly high risk capital requirement for market risks (62 per cent).

UNIQA has a sound capital position with a solvency ratio of 246 per cent. Even under various stress scenarios, the UNIQA Group's solvency ratio remains well above the minimum level of 135 per cent defined internally. It should be explicitly mentioned here that UNIQA does not make use of any transitional measures. If the volatility adjustment is not taken into account, the solvency ratio is reduced to 203 per cent.

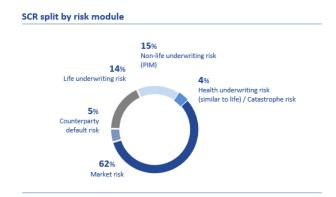


Figure 3: Distribution of the overall capital requirement across risk sub-modules

The methods used to measure individual balance sheet items in the solvency balance sheet are outlined in Chapter D, Measurement for solvency purposes, and a comparison with the IFRS consolidated financial statements is provided. The surplus of assets over liabilities stated in the solvency balance sheet amounts to €4,921 million (2021: €4,522 million) and is the Group'snet asset value.

Finally, in Chapter E, Capital management, the net asset value is reconciled with the own funds ultimately eligible. The eligible own funds of the UNIQA Group amount to €5,607 million (2021: €5,314 million). At around €4,612 million (2021: €4,214 million), most of the own funds consist of Tier 1 capital. This results in an SCR ratio of 246 per cent. The MCR ratio is 305 per cent.

The following table lists all the subsidiaries of the UNIQA Group that prepared and published a report about their solvency and financial condition at 31 December 2022 because they were requested to do so in accordance with Solvency II.

Subsidiary name	Country code	Report name	Published at
UNIQA Österreich Versicherungen AG	AT	Solvency and Financial Condition Report 2022	www.uniqa.at
UNIQA Insurance Group AG	AT	Solvency and Financial Condition Report 2022	www.uniqa.at
UNIQA Insurance plc.	BG	Отчет за финансовото състояние и платежоспособност към 31 декември 2022 г. на УНИКА АД	www.uniqa.bg
UNIQA Life plc.	BG	Отчет за финансовото състояние и платежоспособност към 31 декември 2022 г. на УНИКА Живот АД	www.uniqa.bg
UNIQA pojišťovna, a.s	CZ	Zpráva o solventnosti a finanční situaci 2022	www.uniqa.cz
UNIQA osiguranje d.d.	HR	Izvješće o solventnosti i financijskom stanju za 2022. godinu	www.uniqa.hr
UNIQA Biztosító Zrt.	HU	Fizetőképességről és pénzügyi helyzetről szóló jelentés 2022	www.uniqa.hu
UNIQA Versicherung AG	LI	Solvency and Financial Condition Report 2022	www.uniqa.li
UNIQA TU S.A.	PL	Sprawozdanie na temat wypłacalności i kondycji finansowej 2022	www.uniqa.pl
UNIQA TU na Zycie S.A.	PL	Sprawozdanie na temat wypłacalności i kondycji finansowej 2022	www.uniqa.pl
UNIQA Asigurari S.A.	RO	Raport privind Solvabilitatea și Situația Financiară 2022	www.uniqa.ro
UNIQA Asigurari de Viata SA	RO	Raport privind Solvabilitatea și Situația Financiară 2022	www.uniqa.ro

Table 1: Reports on the solvency and financial condition of the subsidiaries in the UNIQA Group

A Business and performance

A.1 BUSINESS ACTIVITIES

The insurance companies in the UNIQA Group provide their customers with comprehensive products in property and casualty insurance, life insurance and health insurance. The listed holding company, UNIQA Insurance Group AG, manages the Group and also operates in the indirect insurance business (i.e. inward reinsurance). In addition, it carries out numerous service functions for UNIQA Österreich Versicherungen AG and the international insurance companies in order to take best advantage of synergy effects and to consistently implement the Group's long-term corporate strategy.

UNIQA Österreich Versicherungen AG is a wholly owned subsidiary of UNIQA Insurance Group AG and has been the Group's only direct insurer on the Austrian market since 1 October 2016.

UNIQA Insurance Group AG Untere Donaustrasse 21 1029 Vienna, Austria www.uniqagroup.com

UNIQA Österreich Versicherungen AG Untere Donaustrasse 21 1029 Vienna, Austria www.uniqa.at

UNIQA Insurance Group AG and UNIQA Österreich Versicherungen AG are subject to supervision by the Austrian Financial Market Authority (FMA).

Financial Market Authority (FMA) Otto-Wagner-Platz 5 1090 Vienna, Austria www.fma.gv.at

PwC Wirtschaftsprüfung GmbH was appointed to conduct the audit for the current financial year.

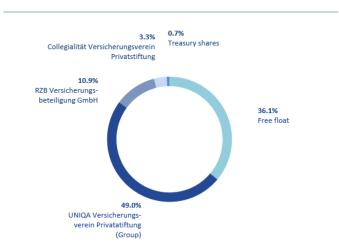
PwC Wirtschaftsprüfung GmbH Donau-City-Strasse 7 1220 Vienna, Austria www.pwc.at

Shareholder structure

The free float was at 36.1 per cent at the end of 2022. Therefore, market capitalisation based on the free float amounted to

Shareholder structure

approximately €780 million at the end of 2022. The core shareholder UNIQA Versicherungsverein Privatstiftung (Group) holds a total of 49 per cent (Austria Versicherungsverein Beteiligungs-Verwaltungs GmbH 41.3 per cent, UNIQA Versicherungsverein Privatstiftung 7.7 per cent). The Raiffeisen Banking Group holds 10.9 per cent via RZB Versicherungsbeteiligung GmbH as core shareholder. The core shareholder Collegialität Versicherungsverein Privatstiftung holds a 3.3 per cent stake in UNIQA. The portfolio of treasury shares now amounts to 0.7 per cent. There is a voting trust in place applicable to the shares of UNIQA Versicherungsverein Privatstiftung, Austria Versicherungsverein Beteiligungs-Verwaltungs GmbH, Collegialität Versicherungsverein Privatstiftung and RZB Versicherungsbeteiligung GmbH.



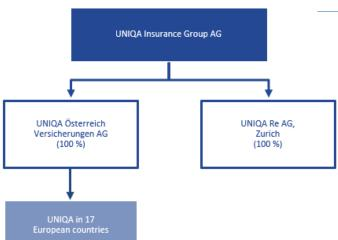


Figure 4: Shareholder structure of UNIQA Insurance Group AG

The UNIQA Group operates in the core markets of Austria and Central and Eastern Europe. Currently UNIQA is active in the following 18 countries: Austria, Poland, the Czech Republic, Slovakia, Hungary, Romania, Ukraine, Croatia, Serbia, Bosnia and Herzegovina, Kosovo, Montenegro, Albania, North Macedonia, Bulgaria, Russia, Switzerland and Liechtenstein. UNIQA Insurance Group AG prepares consolidated financial statements and a Group management report in accordance with International Financial Reporting Standards (IFRSs) as adopted by the EU.

Figure 5: Group structure of the UNIQA Group

Separate financial statements are also prepared at the UNIQA Insurance Group AG level. Likewise, UNIQA Österreich Versicherungen AG prepares separate financial statements. In addition to UNIQA Insurance Group AG, the UNIQA Group's 2022 IFRS consolidated financial statements also include 31 Austrian and 59 international subsidiaries, as well as four Austrian and nine international controlled pension and investment funds. The associates relate to four Austrian companies that were included in the consolidated financial statements using equity method accounting. Further details on the affiliated companies and associates are provided in Appendix I "Affiliated companies and associates".

There are no material differences between the scope of the Group as applied for the consolidated financial statements and the scope of the data to be consolidated for the provisions defined in Article 335 of the Delegated Regulation (EU) 2015/35.

Essential business lines

The UNIQA Group offers a comprehensive range of insurance and retirement products and covers property and casualty insurance, life insurance and health insurance with its services in virtually all markets.

The UNIQA Group covers different customer requirements with its multi-channel strategy. All sales channels likely to produce successful results are utilised, e.g. exclusive sales, insurance brokers, banks and direct sales. The banking sales channel supplements the UNIQA Group's extensive local presence.

Property and casualty insurance

Property insurance includes insurance such as fire, comprehensive motor vehicle insurance and third-party liability insurance. The principle of specific fulfilment of demand applies here: the insurance benefit is determined by the insured sum, the insured value and the amount of the claim. In contrast, casualty insurance is a fixed-sum insurance product: the insurance benefit is set to a precise amount in advance.

Premiums written, including savings portions from unit-linked and indexlinked life insurance



Figure 6: Premiums written, including savings portions from unit- and indexlinked life insurance (in € million)

Most property and casualty insurance contracts are taken out for a short term of up to three years. Broad distribution across a great many customers and the relatively short duration of these products enables moderate capital requirements and makes this business segment attractive.

Property and casualty insurance includes non-life insurance for private individuals and companies, as well as private casualty insurance. In property and casualty insurance, the UNIQA Group achieved premiums written in the amount of €3,686.0 million in 2022, i.e. 55.8 per cent of the total premium volume.

Life insurance

Life insurance covers economic risks that stem from the uncertainty as to how long a customer will live. The insured event is the attainment of a certain point in time, or the death of the insured during the insurance period. The customer or defined authorised beneficiary then receives a capital sum or a perpetuity as a benefit. The premium is calculated on the basis of the principle of equivalence, i.e. in accordance with an applicant's individual risk; its amount is based, among other things, on the type of insurance, age at the time the contract was signed, the policy term and the duration of premium payments.

Life insurance includes savings products such as classic and unit-linked life insurance. There are also so-called biometric products to secure against such risks as occupational disability, the need for nursing, or death. In life insurance, the UNIQA Group achieved a premium volume across the Group (including savings portions from unit-linked and index-linked life insurance) of €1,641.9 million in 2022, i.e. 24.9 per cent of the total premium volume.

Health insurance

Health insurance includes voluntary health insurance for private customers, commercial preventive healthcare and opt-out offers for certain independent contractors such as lawyers, architects and chemists. In 2022 health insurance premiums written amounted to €1,277.3 million across the Group, equating to 19.3 per cent of total premium volume.

The UNIQA Group is the undisputed market leader in this strategically important line of insurance in Austria with a 44 per cent market share. About 91 per cent of premiums come from Austria, with the remaining 9 per cent coming from international business.

About four-fifths of health insurance benefits go to inpatient care (for example, premium category), around one-fifth to outpatient care and fixed-sum insurance products such as daily benefits for hospital stays. In Austria, the UNIQA Group also operates private hospitals through the PremiQaMed Group, which is a wholly owned subsidiary of UNIQA Österreich Versicherungen AG.

Main geographical areas

The UNIQA Group is one of the leading insurance groups in its two core markets of Austria and Central and Eastern Europe (CEE) with a presence that covers the entire area. The UNIQA Group also includes insurance companies in Liechtenstein and Switzerland. More than 16 million customers have already placed their trust in UNIQA – around 23 per cent of them in Austria and 77 per cent in international markets. The UNIQA Group is the second-largest insurance group in Austria, with a market share of around 21 per cent based on premium volume. In 2022, our domestic market accounted for around 62 per cent of Group premiums. UNIQA is the undisputed leader in the strategically important health insurance line, with a market share of about 44 per cent.

Aside from these core markets, the UNIQA Group is also active in Western Europe – in Liechtenstein, Switzerland as well as in Germany, Italy and in the UK with branches.

Overview gross written premium

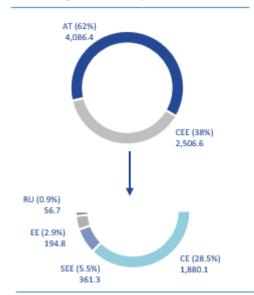


Figure 7: Premiums by geographical areas (in € million)

The UNIQA Group and its subsidiaries are represented in 15 countries in Central and Eastern Europe. These companies operate around 1,500 service centres. In 2022, the CEE markets accounted for around 38 per cent of Group premiums. We also work with the subsidiaries of Raiffeisen Bank International AG in Eastern Europe under the preferred partnership that was renewed in 2013 for a period of ten years.

In the Central Europe region (CE), which includes Poland, Slovakia, the Czech Republic and Hungary, the premiums written, including savings portions from unit-linked and index-linked life insurance, increased by 4.2 per cent to €1880.1 million in the 2022 financial year (2021: €1805.1 million). In Eastern Europe (EE) – comprising Romania and Ukraine – they fell by 8.0 per cent to €194.8 million (2021: €211.8 million). In the Southeastern Europe region (SEE), consisting of Albania, Bosnia and Herzegovina, Bulgaria, Croatia, Kosovo, Montenegro, North Macedonia and Serbia, the premiums written, including savings portions from unit-linked and index-linked life insurance rose by 11.6 per cent to €361.3 million in 2022 (2021: €323.7 million). In Russia (RU), they decreased by 23.2 per cent to €56.7 million (2021: €73.7 million). In Western Europe (WE) they amounted to €13.8 million (2021: €8.9 million).

Significant events after the reporting date

There are no significant events to be reported after the reporting date.

Legal structure and governance and organisational structure of the Group

Chapter B.1 provides a description of the legal structure and governance and organisational structure of the Group.

Relevant operations and transactions within the Group

Further information on this can be found in Chapter B.1.5.

A.2 TECHNICAL RESULT

This chapter describes the UNIQA Group's technical result in the reporting period. The result is described qualitatively and quantitatively on an aggregated basis as well as broken down by the essential business lines and geographical areas in which the UNIQA Group pursues its activities. The details are subsequently compared with the information submitted in the previous reporting period and contained in the company's consolidated financial statements.

Technical result in non-life insurance by essential business lines – gross

	,	miums written		emiums earned		Claims xpenses	te pro	ange in other echnical ovisions	i	xpenses ncurred		echnical result
In € million	2022	2021	2022	2021	2022	2021	2022	2021	2022	2021	2022	2021
Medical expense insurance	89	85	87	77	39	38	0	0	34	29	13	10
Income protection insurance	427	409	426	406	225	169	0	0	150	143	51	95
Workers' compensation insurance	0	0	0	0	0	0	0	0	0	0	0	0
Motor vehicle liability insurance	881	880	886	874	540	534	0	0	220	212	126	128
Other motor insurance	720	687	716	678	469	459	0	0	202	194	45	26
Marine, aviation and transport insurance	90	83	90	81	44	49	0	0	26	26	20	7
Fire and other damage to property insurance	987	880	945	844	587	553	0	0	312	280	45	11
General liability insurance	348	321	345	316	175	255	0	0	111	103	59	-41
Credit and suretyship insurance	38	34	32	71	12	15	0	0	13	11	7	45
Legal expenses insurance	109	103	108	103	34	44	0	0	33	32	41	27
Assistance	56	38	53	36	17	9	0	0	19	12	17	15
Miscellaneous financial loss	71	65	65	62	45	25	0	0	221	235	-201	-198
Accepted non-proportional reinsurance: health	0	0	0	0	0	0	0	0	0	0	0	0
Accepted non-proportional reinsurance: casualty	0	0	0	0	0	0	0	0	0	0	0	0
Accepted non-proportional reinsurance:	0	0	0	0	0	0	0	0	0	0	0	0
marine, aviation and transport												
Accepted non-proportional reinsurance:	0	0	0	0	0	0	0	0	0	0	0	0
property												
Total	3.817	3.584	3.754	3.549	2.188	2.149	0	0	1.341	1.276	225	124

Table 2: Technical result in non-life insurance by essential business lines – gross

Technical result in non-life insurance by essential business lines – net

		Change in other Expenses technical incurred provisions		expenses technical incurred		•		Technical result				
In € million	2022	2021	2022	2021	2022	2021	2022	2021	2022	2021	2022	2021
Medical expense insurance	85	84	83	76	38	37	0	0	34	30	11	9
Income protection insurance	425	407	424	405	225	169	0	0	149	149	51	87
Workers' compensation insurance	0	0	0	0	0	0	0	0	0	0	0	0
Motor vehicle liability insurance	870	848	875	839	515	509	0	0	220	172	140	158
Other motor insurance	711	669	707	661	461	425	0	0	201	179	46	57
Marine, aviation and transport insurance	81	72	81	70	46	32	0	0	25	25	10	14
Fire and other damage to property insurance	872	760	829	723	513	448	0	0	307	276	9	-1
General liability insurance	302	288	303	282	162	199	0	0	105	97	36	-14
Credit and suretyship insurance	27	24	21	66	4	11	0	0	10	9	8	46
Legal expenses insurance	108	103	108	103	34	44	0	0	33	34	41	25
Assistance	42	37	40	35	16	9	0	0	17	10	7	16
Miscellaneous financial loss	69	64	62	61	24	24	0	0	220	235	-182	-198
Accepted non-proportional reinsurance: health	0	0	0	0	0	0	0	0	0	0	0	0
Accepted non-proportional reinsurance: casualty	0	0	0	0	0	0	0	0	0	0	0	0
Accepted non-proportional reinsurance: marine, aviation and transport	0	0	0	0	0	0	0	0	0	0	0	0
Accepted non-proportional reinsurance: property	0	0	0	0	0	0	0	0	0	0	0	0
Total	3.594	3.355	3.534	3.322	2.038	1.907	0	0	1.320	1.217	175	198

Table 3: Technical result in non-life insurance by essential business lines - net

2022 / UNIQA GROUP 13

Technical result in non-life insurance by main geographical areas

Top countries (by amount of gross premiums written) – non-life insurance obligations

		Austria		Poland	Czech R	epublic	S	lovakia	Н	ungary	R	omania		Total
In € million	2022	2021	2022	2021	2022	2021	2022	2021	2022	2021	2022	2021	2022	2021
Premiums written					_				_					
Gross	1.993	1.879	690	676	350	318	153	141	142	134	78	78	3.406	3.226
Net	1.967	1.853	652	639	343	309	148	137	139	132	71	71	3.319	3.140
Premiums earned														
Gross	1.989	1.875	657	684	346	306	148	137	135	132	79	77	3.354	3.210
Net	1.964	1.849	618	641	338	298	143	133	132	130	72	70	3.268	3.120
Claims expenses														
Gross	1.279	1.260	366	399	189	185	80	67	60	61	29	35	2.003	2.006
Net	1.276	1.244	347	364	183	179	79	65	59	59	30	31	1.973	1.942
Change in other technica	l provisions													
Gross	0	0	0	0	0	0	0	0	0	0	0	0	0	0
Net	0	0	0	0	0	0	0	0	0	0	0	0	0	0
Expenses incurred	619	612	216	197	96	98	90	74	57	45	40	38	1.118	1.064
Technical result	69	-7	55	81	59	21	-26	-7	16	26	3	1	176	115
total – net	09	-/	33	01	39	21	-20	-/	10	20	3	- 1	1/0	113

Table 4: Technical result in non-life insurance by main geographical areas

Compared to the previous year, the premiums earned and the expenses incurred recorded an increase in 2022. Premiums earned increased compared to the previous year, especially in Austria, the Czech Republic and Slovakia.

As in the previous year, the focus of non-life business is on Austria. The increase in premiums earned in Austria is primarily due to the increased business volume in the "Fire and other property insurance" line. The technical result improved in Austria in the 2022 financial year due to increased premiums.

There was an increase in premiums earned in the Czech Republic, which was mainly due to the increased business volumes in "Other motor insurance" and "Motor vehicle liability insurance".

Technical result in life insurance by essential business lines – gross

		miums written		miums earned	Claims expenses		Change in other technical provisions		Expenses incurred			Technical result
In € million	2022	2021	2022	2021	2022	2021	2022	2021	2022	2021	2022	2021
Health insurance	1.203	1.145	1.203	1.144	992	910	0	0	218	213	-7	21
Insurance with profit participation	741	755	742	754	844	929	2	0	109	104	-209	-279
Index-linked and unit-linked insurance	88	140	88	140	3	-34	0	0	104	102	-18	72
Other life insurance	421	410	421	410	62	244	0	0	194	185	165	-19
Annuities stemming from non-life insurance												
contracts	0	0	0	0	0	0	0	0	0	0	0	0
and relating to health insurance obligations												
Annuities stemming from non-life insurance												
contracts	0	0	0	0	0	0	0	0	0	0	0	0
and relating to insurance obligations other than	U	U	U	U	U	U	U	U	U	U	U	U
health insurance obligations												
Health reinsurance	0	0	0	0	0	0	0	0	0	0	0	0
Life reinsurance	0	0	0	0	0	0	0	0	0	0	0	0
Total	2.453	2.450	2.454	2.448	1.901	2.050	2	0	625	604	-70	-205

Table 5: Technical result in life insurance by essential business lines – gross

Technical result in life insurance by essential business lines – net

		miums written		miums earned		Claims expenses		n other chnical ovisions		kpenses ncurred		Technical result
In € million	2022	2021	2022	2021	2022	2021	2022	2021	2022	2021	2022	2021
Health insurance	1.201	1.143	1.201	1.142	991	910	0	0	218	234	-8	-1
Insurance with profit participation	733	746	734	745	832	917	2	0	107	116	-203	-288
Index-linked and unit-linked insurance	88	140	88	140	3	-33	0	0	104	104	-19	69
Other life insurance	393	383	393	383	47	232	0	0	190	185	156	-34
Annuities stemming from non-life insurance												
contracts	0	0	0	0	0	0	0	0	0	0	0	0
and relating to health insurance obligations												
Annuities stemming from non-life insurance			-									
contracts	0	0	0	0	0	0	0	0	0	0	0	0
and relating to insurance obligations	0	0	U	U	0	0	U	0	U	0	0	0
other than health insurance obligations												
Health reinsurance	0	0	0	0	0	0	0	0	0	0	0	0
Life reinsurance	0	0	0	0	0	0	0	0	0	0	0	0
Total	2.415	2.411	2.415	2.410	1.873	2.025	2	0	618	640	-74	-254

Table 6: Technical result in life insurance by essential business lines - net

Technical result in life insurance by main geographical areas

				Top cour	ntries (by a	amount o	f gross pr	emiums v	vritten) –	- life insur	ance obli	gations		
		Austria		Poland	Czech R	epublic	S	lovakia		Russia		Jkraine		Total
In € million	2022	2021	2022	2021	2022	2021	2022	2021	2022	2021	2022	2021	2022	2021
Premiums written														
Gross	1.880	1.846	197	180	129	123	110	115	54	72	39	48	2.408	2.384
Net	1.867	1.831	179	165	129	123	110	115	53	72	38	47	2.375	2.353
Premiums earned														
Gross	1.881	1.844	196	175	130	124	110	116	54	72	39	46	2.410	2.376
Net	1.868	1.829	178	160	130	124	110	116	53	72	38	45	2.377	2.345
Claims expenses														
Gross	1.684	1.778	97	94	63	58	54	60	36	62	16	25	1.950	2.077
Net	1.667	1.762	89	87	63	58	54	60	36	62	16	24	1.925	2.053
Change in other technical	provisions													
Gross	0	0	0	0	-2	0	0	0	0	0	0	0	-2	0
Net	0	0	0	0	-2	0	0	0	0	0	0	0	-2	0
Expenses incurred	447	437	86	80	48	46	37	34	14	11	19	21	651	629
Technical result	-246	-370	2	-7	21	19	19	22	3	-2	4	-1	-197	-338
total – net	-240	-3/0	2	-/	21	19	19	22	3	-2	4	-1	-197	-330

Table 7: Technical result in life insurance by main geographical areas

Premiums earned increased in Austria, Poland and the Czech Republic. As in the previous year, the focus of the life insurance business is on Austria. Premiums written experienced an increase as compared with the previous year.

While the claims expenses decreased on the previous year, an increase was recorded in the expenses incurred for the life insurance business in Austria compared to the previous year. In the health insurance line, there was a significant increase in premiums earned in Austria, as in the previous year.

2022 / UNIQA GROUP

Changes in premiums, insurance benefits and operating expenses

		Non-life	Life (in	cl. health)		Total
In € million	2022	2021	2022	2021	2022	2021
Premiums earned (net)	3.534	3.322	2.415	2.410	5.949	5.732
Claims expenses (net)	-2.038	-1.907	-1.873	-2.025	-3.912	-3.931
Change in other technical provisions (net)	0	0	2	0	2	0
Expenses incurred (including asset management expenses) (net)	-1.320	-1.217	-618	-640	-1.939	-1.857
Other technical expenses	-65	-68	-11	-15	-76	-83
Technical result in accordance with reporting template	110	130	-85	-269	25	-139
Asset management expenses	25	21	20	20	45	41
Technical interest income	2	0	318	319	320	319
Other technical income	17	11	8	17	25	28
Health insurance (similar to non-life)	-11	-9	11	9	0	0
Differences in scope	53	-10	-57	-30	-4	-40
Technical result	195	144	215	65	411	209
in accordance with IFRS consolidated financial statements	193	144	213	63	411	209

Table 8: Changes in premiums, insurance benefits and operating expenses

Changes in premiums

UNIQA's total premium volume, including savings portions from unit-linked and index-linked life insurance in the amount of €335.0 million (2021: €324.6 million), increased by 3.9 per cent to €6,605.2 million in 2022 (2021: €6,358.0 million). The main driver for this was the solid growth in both property and casualty insurance and in health insurance.

In the area of insurance policies with recurring premium payments, there was a welcome increase of 3.7 per cent to €6,439.8 million (2021: €6,207.8 million). In single-premium business, the premium volume also increased to €165.4 million (2021: €150.2 million).

Premiums written in property and casualty insurance grew by 5.6 per cent to €3,686.0 million in 2022 (2021: €3,489.5 million) due to index adjustments and a good sales performance. In health insurance, premiums written rose by 4.1 per cent to €1,277.3 million in the reporting period due to premium adjustments (2021: €1,226.5 million). In life insurance, premiums written including the savings portion of unit-linked and index-linked life insurance remained stable overall at €1,641.9 million (2021: €1,642.0 million).

The Group premiums earned, including savings portions from unit-linked and index-linked life insurance (after reinsurance) in the amount of €335.0 million (2021: €324.6 million), rose by 4.4 per cent to €6,284.2 million (2021: €6,022.2 million). The volume of premiums earned (net, in accordance with IFRSs) grew by 4.4 per cent to €5,949.2 million (2021: €5,697.6 million).

Change in insurance benefits

The insurance benefits before reinsurance fell by 2.2 per cent to €4,268.2 million in the 2022 financial year (2021: €4,365.5 million). Consolidated insurance benefits (net) fell by 0.2 per cent last year to €4,095.8 million (2021: €4,104.2 million) despite an increase in premium income.

The loss ratio after reinsurance in property and casualty insurance decreased to 61.1 per cent in 2022 (2021: 61.3 per cent), despite a significant burden from natural catastrophe and major losses, due to a favourable development in basic claims and a good run-off result. The combined ratio after reinsurance therefore improved to 92.9 per cent due to the lower cost ratio at Group level (2021: 93.7 per cent).

Operating expenses

Total consolidated operating expenses, less reinsurance commissions received and the share of profit from reinsurance ceded, rose by 3.8 per cent to €1,711.7 million in the 2022 financial year (2021: €1,648.5 million). Expenses for the acquisition of insurance less reinsurance commission received and the share of profit from reinsurance ceded in the amount of €27.3 million (2021: €23.6 million) increased by 13.1 per cent to €1,163.8 million (2021: €1,029.2 million) due to increased commission costs resulting from index adjustments and higher acquisition commissions. Other operating expenses even fell by 11.5 percent to €547.9 million (2021: €619.4 million) despite inflationary pressures. This includes expenses amounting to around €45 million (2021: around €60 million) as part of the innovation and investment programme. The decrease in operating expenses is therefore due in part to the successes from the cost programme.

The cost ratio after reinsurance, i.e. the ratio of total operating expenses less the amounts received from reinsurance commission and share of profit from reinsurance ceded to the Group premiums earned, including savings portions from unit-linked and indexlinked life insurance, increased to 27.2 per cent during the past year (2021: 27.4 per cent) as a result of the developments mentioned above.

A.3 INVESTMENT PERFORMANCE

This chapter illustrates the UNIQA Group's investment results in the reporting period and compares these with the company's financial reports for the previous reporting period.

The capital investment portfolio amounted to €19,845.3 million as at 31 December 2022 (2021: €23,278.9 million). Investments consisted of investment property worth €2,948.3 million (2021: €2,785.9 million), affiliated companies worth €919.0 million (2021: €906.7 million) and financial assets worth €15,978.0 million (2021: €19,586.2 million).

Compared to 2021, the UNIQA Group recorded a decrease of €–3,433.6 million in investments, predominantly from the interest-bearing portfolio.

Net investment income classified by type of income	D	ividends		Interest		Rent		Net profits and losses		nrealised nd losses
In € million	2022	2021	2022	2021	2022	2021	2022	2021	2022	2021
Property	0	0	0	0	112	99	30	17	125	171
Equities	14	12	0	0	0	0	1	5	-48	61
Government bonds	0	0	211	232	0	0	-29	-28	-2.395	-851
Corporate bonds	0	0	108	107	0	0	-30	-14	-865	-192
Undertakings for collective investment	89	48	0	0	0	0	-29	13	-497	128
Derivatives	0	0	0	0	0	0	-4	1	-3	-3
Time deposits	0	0	14	11	0	0	-1	0	-2	1
Total	104	60	333	349	112	99	-62	-7	-3.684	-684

Table 9: Net investment income by type of income, excluding loans

The book value of investment property amounted to €2,948.3 million in 2022 (2021: €2,785.9 million). This portfolio increased by €162.4 million in 2022. The increase in the book value is primarily due to increases in market value as a result of periodic property appraisals, mainly in UNIQA Österreich Versicherungen AG, as well as the acquisition of office properties in Poland and disposals of 16 properties, mainly from Austria.

Gains from sales amounted to €30.0 million and originated predominantly from sales in Vienna and Salzburg. Rental income of €111.6 million is above the previous year's level due to lower Coronavirus-related rent reductions and rent defaults as well as higher indexations.

The book value of affiliated companies amounted to €919.0 million in 2022 (2021: €906.7 million), an increase of €12.3 million or 1.4 per cent. There were no material changes in the holdings and measurement methods at affiliated companies in 2022.

The book value of the equities amounted to €367.6 million in 2022 (2021: €359.9 million) and is composed of listed and unlisted equities.

The book value of listed equities decreased by €67.5 million to €143.0 million in 2022 (2021: €210.5 million). The decrease is a result of disposals of €–12.5 million on the one hand, and the negative measurement result of €–55.0 million on the other. The portfolio disposal of €–12.5 million was mainly from the sale of Moneta Money Bank AS. The measurement loss is attributable to the shares of Raiffeisen Bank International AG, at around €–57.0 million. The share price came under heavy pressure in 2022 due to the sanctions imposed on Russia as a result of the war of aggression against Ukraine.

The book value of unlisted equities increased by €75.2 million to €224.6 million in 2022 (2021: €149.4 million) and mainly included shares in unlisted Austrian companies. This increase can be explained by the positive measurement result from unlisted shares amounting to €8.1 million in UNIQA Insurance Group AG and by net additions mainly in UNIQA Ventures GmbH.

Significant changes in the portfolio resulted from net additions from the unlisted other investments held by UNIQA Ventures GmbH (portfolio 2022: €118.8 million, 2021: €48.0 million).

The unrealised measurement result is mainly composed of the write-up of CEESEG AG (Wiener Börse AG) in the amount of €9.1 million as well as write-downs from the investment in GALEBO Beteiligungsverw.GmbH in the amount of €–1.3 million and

from the ordinary shares of Leipnik-Lundenburger Invest Beteiligungs AG in the amount of €–4.0 million. The realised profit comes mainly from the sale of DEKRA-EXPERT Müszaki Szakertö Kft. in Hungary. The largest item, the Leipnik Lundenburger ordinary shares with a book value of €49.4 million, accounted for dividends of €1.1 million.

The bond portfolio consists of government and corporate bonds and of structured bonds. The bond portfolio amounted to €11,612.1 million in 2022 (2021: €14,785.1 million). The decrease of €–3,173.0 million in the bond portfolio is largely due to measurement losses, predominantly from government bonds. The measurement losses arose as a result of the sharp interest rate increases due to high inflation expectations. The highest volumes and therefore the highest measurement losses are on Western European, predominantly French, German and Austrian, and Polish government bonds.

The decrease in interest income from bonds from €338.1 million to €318.7 million in 2022 is due to strategic portfolio reallocations with volumes decreasing in part for fixed-income securities in UNIQA Österreich Versicherungen AG.

The government bond portfolio worth €7,232.7 million (2021: €9,579.3 million) and the corporate bond portfolio worth €4,145.5 million (2021: €5,030.9 million) recorded a measurement loss of €–3,315.3 million, mainly from Western and Central European securities, and a net addition of €83.0 million. UNIQA Österreich Versicherungen AG and UNIQA Re AG accounted for around 90 per cent of these measurement losses. The additions were made in accordance with the UNIQA Group's investment strategy as part of strategic asset allocation, primarily in the companies UNIQA Re AG and UNIQA Insurance Group AG.

As at 31 December 2022, in the direct portfolio, the UNIQA Group held government bonds with a book value of €221.8 million (of which €196.2 million in UNIQA Russia) issued by the Russian Federation and government bonds with a book value of €66.5 million (of which €66.5 million in UNIQA Ukraine) issued by Ukraine. The Russian government bonds had no rating, while the Ukrainian government bonds were in the non-investment grade range.

The portfolio of structured bonds was built up over the course of 2022 (2022: €233.9 million, 2021: €174.0 million), especially in UNIQA Österreich Versicherungen AG and UNIQA Re AG.

The book value of investment certificates decreased by €–637.4 million to €3,608.6 million compared to 2021 (2021: €4,246.0 million). This decrease is essentially due to measurement losses of €–526.4 million and net disposals of €–111.0 million.

The negative measurement result of €–526.4 million was composed of equity and alternative funds in the amount of €–73.3 million and bond funds in the amount of €–453.1 million.

The highest net disposals were attributable to UNIQA Re AG and UNIQA Insurance Group AG. Fund certificates worth €–138.6 million were disposed of at UNIQA Re AG, about half of which are fund certificates controlled by UNIQA. The sales took place in accordance with the UNIQA Group's investment strategy as part of strategic asset allocation and on the basis of plan specifications.

The entire fund portfolio of UNIQA Insurance Group AG (2021: €38.0 million) and UNIQA Versicherung AG in Liechtenstein (2021: €5.7 million) was disposed of in the fourth quarter of 2022. The fund certificates were sold as part of the ongoing monitoring of the risk limits. Measurement losses were realised on the sale of these bond funds, essentially due to the high interest rate environment and uncertainties on the capital markets due to the Russian war of aggression against Ukraine.

The fund portfolio was further expanded at UNIQA Österreich Versicherungen AG during 2022 in line with the long-term capital investment strategy (net addition in 2022 just under €80 million). The focus for new investments was primarily on infrastructure, ESG funds and private capital.

Income from dividends amounting to €89.3 million is €41.3 million higher than in the previous year. This increase is mainly the result of the UNIQA Group equity and bond funds that are subject to consolidation.

The UNIQA Group's derivatives portfolio of €14.6 million (2021: €3.0 million) consists primarily of forward exchange transactions and swaps and is held mainly by UNIQA Österreich Versicherungen AG and the companies in the Czech Republic. No significant income was generated from derivatives.

The portfolio of time deposits worth €375.1 million increased by €182.9 million compared to the previous year (2021: €192.2 million), primarily in the companies UNIQA Österreich Versicherungen AG and UNIQA Re AG. Current income of around €13.9 million was generated from time deposits and cash.

A.4 PERFORMANCE OF OTHER ACTIVITIES

Leases

There are around 1,500 contracts throughout the entire Group which fall within the scope of the standard and for which UNIQA is lessee. They are almost exclusively standard contracts of low complexity. These relate mainly to real estate and partly to office furniture and equipment. A significant portion of the capitalised usage rights consists of a small number of contracts concluded for an indefinite period. For these contracts, estimates were made on the basis of the most probable assumptions regarding the term and the exercise of termination options. The terms used to calculate these contracts are up to 40 years. The average term of the other contracts is between three and five years.

The discount rate used to determine the liability consists of the risk-free interest rate adjusted for country risk, creditworthiness and a repayment factor.

There is no breakdown of the non-lease components contained in the leases. Leases where the underlying asset value does not exceed a new value of €5 thousand and those with a contract term of less than twelve months were not recognised.

The usage rights and the lease liabilities shown in the solvency balance sheet have not been remeasured because they are not considered material. Since the UNIQA Group already makes use in the consolidated financial statements of the option of not recognising usage rights for intangible assets, there are no differences in measurement arising from this in the solvency balance sheet

The economic value of the usage rights amounts to €91.5 million (2021: €101.0 million) and the leasing liability to €92.8 million (2021: €102.0 million) in 2022.

Amounts recognised in the consolidated financial statements in		
accordance with IFRSs	2022	2021
In € million		
Amounts recognised in the consolidated income statement		
Interest expenses for lease liabilities	1	1
Expenses for short-term leases	0	2
Expenses for low-value assets (excluding expenses for short-term leases)	6	3
Amounts recognised in the consolidated statement of cash flows		
Cash outflows for leases	-17	-17

Table 10: Amounts recognised in the consolidated financial statements in accordance with IFRSs

Other income and expenses

Other income rose by 32.1 per cent in 2022 to €396.8 million (2021: €300.4 million). Other expenses rose by 50.4 per cent to €377.0 million in the reporting period (2021: €250.6 million). The details of other income and other expenses are as follows:

Other income in accordance with IFRSs In € million	2022	2021
Property and casualty insurance	55	30
Health insurance	165	156
Life insurance	176	114
of which:		
Revenues from medical services	158	153
Revenues from pension and investment funds	71	101
Revenues from other services	11	15
Changes in exchange rates	118	14
Other	39	18
Total	397	300

Table 11: Other income according to IFRSs

Other expenses in accordance with IFRSs	2022	2021
_In € million		
Property and casualty insurance	68	44
Health insurance	164	155
Life insurance	145	52
of which:		
Expenses for medical services	146	150
Expenses from pension and investment funds	18	27
Expenses for other services	31	27
Exchange rate losses	111	15
Other	72	31
Total	377	251

Table 12: Other expenses according to IFRSs

A.5 ANY OTHER INFORMATION

Options received

There is also the possibility to acquire the company shares held by the minority shareholders through exercising a mutual option between UNIQA and the minority shareholders in the SIGAL Group in accordance with previously agreed purchase price formulas. A new option period was agreed by extending the previous shareholders' agreement, with the exercise period agreed to be from 1 July 2023 to 30 June 2024.

Subscription obligations

There are subscription obligations, mainly in the form of funds, from investments in healthcare and investments in private debt, as well as in the infrastructure area in the amount of €833.2 million (2021: €794.8 million).

B System of governance

B.1 GENERAL INFORMATION ON THE SYSTEM OF GOVERNANCE

In accordance with Solvency II, insurance and reinsurance undertakings must establish an effective system of governance which guarantees sound and prudent management of the business and which is appropriate to the nature, scope and complexity of the business activity. This system must at a minimum include a suitable and transparent organisational structure with a clear allocation and appropriate separation of the responsibilities, along with an effective system aimed at guaranteeing the transmission of information.

UNIQA Insurance Group AG has defined adequate internal governance requirements for the entire Group that are in line with the structure, business model and risks of the Group and its affiliated companies.

In order to guarantee an effective system of governance for the entire Group, UNIQA has issued and implemented internal regulations, in particular covering the governance model, internal controls, internal audit, compliance, remuneration and risk management.

The objective of this chapter is to describe the organisational structure with its clearly defined roles, responsibilities and Group control tasks of the governing bodies, along with the governance and other key functions at UNIQA Insurance Group AG.

Identical composition of the Supervisory Board and Management Board of UNIQA Insurance Group AG and UNIQA Österreich Versicherungen AG

The shareholder representatives on the Supervisory Board of UNIQA Insurance Group AG (UIG) (referred to hereafter as the Holding Supervisory Board) and the Supervisory Board of UNIQA Österreich Versicherungen AG are the same individuals. Employee representatives are delegated only to the Holding Supervisory Board.

As regards the shareholder representatives, the committees of the Holding Supervisory Board and of the Supervisory Board of UNIQA Österreich Versicherungen AG are composed of the same individuals. The Management Board of UNIQA Insurance Group AG (referred to hereafter as the Holding Management Board) and the Management Board of UNIQA Österreich Versicherungen AG are also composed of the same individuals.

B.1.1 Supervisory Board

The Holding Supervisory Board

The Holding Supervisory Board supervises the management of the Holding Management Board. It reviews whether the management is implementing suitable measures in order to increase the company's value over the long term. It ensures that the significant company risks are determined and efficiently managed, and that the compliance and governance requirements are implemented. The Holding Supervisory Board can request a report from the Holding Management Board at any time on the UNIQA Insurance Group AG's affairs, including details on its relations with Group companies.

The information provided by the Holding Management Board also allows the Holding Supervisory Board to form an opinion primarily on strategic issues.

In addition, certain transactions and activities require consent from the Holding Supervisory Board in accordance with the rules of procedure of the Holding Supervisory Board and the Management Board.

The Supervisory Board appoints members of the Holding Management Board and dismisses them. If required for the good of the company, the Supervisory Board has the right and obligation to convene the Annual General Meeting.

The Holding Supervisory Board meets at least once per quarter.

Committees of the Holding Supervisory Board

The Holding Supervisory Board forms committees from its own members with responsibilities determined by the Holding Supervisory Board or set out in Section 92(4)(a) of the Austrian Stock Corporation Act and Section 123(7) of the 2016 Austrian

Insurance Supervision Act (VAG 2016) (mandatory Audit Committee). These serve to increase the efficiency of Supervisory Board work and to handle complex cases separately.

Audit Committee

An Audit Committee must be established pursuant to Section 92(4a) of the Stock Corporation Act and Section 123 (7 to 9) of the 2016 Austrian Insurance Supervision Act. The Audit Committee is currently made up of the chairman, his three deputies, two further shareholder representatives selected by the Holding Supervisory Board and three employee representatives. The Audit Committee carries out preparatory activities for the Holding Supervisory Board.

Key responsibilities of the Audit Committee are to address and examine in detail the annual and consolidated financial statements, the management report and group management report and the proposal for the appropriation of profit. Assigning work to the Audit Committee relieves the burden on the Holding Supervisory Board and helps the tasks assigned to be carried out in a more targeted manner. The Audit Committee also ensures that special knowledge is combined, which reduces the imbalance in information received by the Holding Management Board and the Holding Supervisory Board.

The Audit Committee meets at least three times each financial year.

Working Committee

In some cases, decisions on certain matters cannot wait until the next regular meeting of the Holding Supervisory Board. The Working Committee is called upon to make decisions only if the urgency of the matter means that the decision cannot wait until the next meeting of the Holding Supervisory Board. It is the responsibility of the Chairman of the Holding Supervisory Board to assess the urgency of the matter.

The Working Committee is made up of the chairman, his three deputies, two further shareholder representatives selected by the Holding Supervisory Board and three employee representatives. The resolutions passed must be reported in the next meeting of the Holding Supervisory Board.

In accordance with the above rules, the Working Committee can take decisions on all matters for which the Holding Supervisory Board is responsible, with the exception of the matters assigned to the full Supervisory Board by statute and the articles of association:

- Supervision of the executive management in general (Section 95(1) of the Stock Corporation Act)
- Examination of the annual financial statements, the proposal for profit distribution and the management report as well as reporting on this to the Annual General Meeting (Section 96 of the Stock Corporation Act)
- Participation in the adoption of the annual financial statements (Section 96(4) of the Stock Corporation Act)
- Convening of the Annual General Meeting
- Appointment and dismissal of members of the Holding Management Board
- Election and revocation of the Supervisory Board chairship
- Establishment, acquisition and sale of equity investments and real estate with a value in each individual case exceeding €75 million
- Establishment or discontinuation of business activities outside of Austria
- Reorganisations, amendments of the articles of association, capital measures

Committee for Board Affairs (Personnel Committee)

The Personnel Committee deals with legal employment formalities concerning the members of the Holding Management Board and with questions relating to the remuneration policy and succession planning for the Holding Management Board.

It is made up of the Holding Supervisory Board chairman and his three deputies.

Investment Committee

The Investment Committee advises the Holding Management Board on its investment policy. It has no authority to take decisions unless this authority is transferred to it.

The Investment Committee is made up of six shareholder representatives selected by the Holding Supervisory Board and three employee representatives. The Investment Committee meets at least four times a year.

IT Committee

The Holding Supervisory Board uses the IT Committee to exercise its advisory and supervisory rights within the scope of implementing a new IT core system for the UNIQA Group (UNIQA Insurance Platform, UIP). It has no authority to take decisions. IT Committee meetings take place in accordance with the meetings by the full Holding Supervisory Board. It is made up of four shareholder representatives and two employee representatives.

Digital Transformation Committee

The Digital Transformation Committee works on considerations regarding the development of new digital business models. It advises the Holding Management Board in accordance with the tasks assigned to it by the Holding Supervisory Board, in particular on the digitalisation of core processes, the reduction of complexities in the product portfolio and intensification of customerand employee-oriented digital work procedures.

The committee is made up of six shareholder representatives selected by the Holding Supervisory Board and three employee representatives. It has no authority to take decisions.

It meets at least four times a year and therefore meets in accordance with the full Holding Supervisory Board's meetings.

Human Resources and general remuneration Committee (HR Committee)

The committee advises the Holding Management Board in accordance with the tasks assigned to it by the full Supervisory Board; it has no decision-making authority:

- Diversity and inclusion matters
- Talent management
- Learning strategy
- Remuneration schemes for senior executives
- Employee participation schemes
- Providing advice in policy matters
- Other matters in agreement with or at the request of the Personnel Committee.

The committee is made up of four shareholder representatives selected by the Holding Supervisory Board and two employee representatives.

B.1.2 Management Board and committees

The Holding Management Board

Duties and rights of the Holding Management Board

The Holding Management Board is independently responsible for managing the business of UNIQA Insurance Group AG with the level of care dictated by prudent and diligent business management in accordance with the applicable statutory regulations and the articles of association and in line with the internal company rules of procedure.

It is responsible for all matters that have not been specifically assigned to the Annual General Meeting, the Holding Supervisory Board or one of its committees.

The Management Boards of UNIQA Insurance Group AG and UNIQA Österreich Versicherungen AG are composed of the same individuals. There are also uniform (identical) rules of procedure for the Management Board and the Supervisory Board, as well as a uniform (identical) allocation of responsibilities within the Management Boards.

The uniform Management Boards of UNIQA Insurance Group AG and UNIQA Österreich Versicherungen AG form the Group Executive Board.

As can be seen from the following chart, the Holding Management Board is composed of the same individuals as the Management Board of UNIQA Österreich Versicherungen AG and includes:

Andreas Brandstetter – Chief Executive Officer (CEO)
Peter Eichler – Personal Insurance & Asset Investment
Wolf-Christoph Gerlach – Operations

René Knapp - HR & Brand

Erik Leyers - Data & IT

Kurt Svoboda – Finance & Risk Management

Peter Humer - Customers & Markets Austria

Klaus Pekarek (until 31 December 2022) - Customers & Markets Bancassurance Austria

Wolfgang Kindl - Customers & Markets International

Allocation of responsibilities in the Holding Management Board

The allocation of responsibilities among the members of the Holding Management Board is laid down in the plan on the allocation of responsibilities, which must be submitted by the Holding Management Board to the Holding Supervisory Board for approval. Allocation of responsibilities does not affect the collective responsibility of the members of the Holding Management Board.

The members of the Holding Management Board keep each other up to date on all important business operations on an ongoing basis, independently of their departmental responsibilities.



UNIQA Insurance Group AG UNIQA Österreich Versicherungen AG Distribution of departments as at 31 December 2022

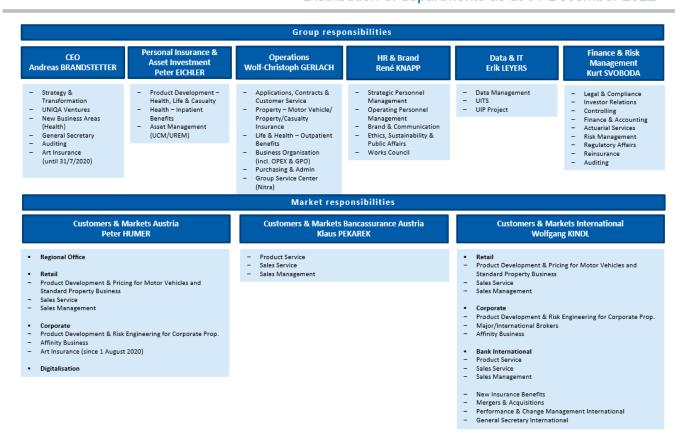


Figure 8: Distribution of departments

The committees of the Holding Management Board

There is a three-level committee structure aimed at enabling efficiency and in-depth content-related discussions with the appropriate parties with functional responsibility.

The committees fall under the responsibility of the Group Executive Board (Level 1) or under the responsibility of the member of the Management Board who is functionally in charge according to the allocation of responsibilities (Levels 2 and 3).

If a required decision exceeds the expertise of the relevant party responsible from the department or of the committee member, then this is escalated to the next level in the committee hierarchy.

The Management Board approves the Charters and Rules of Procedure for each committee with details set out here on the objectives, responsibilities, composition and organisation. With the Charters and Rules of Procedure, competencies of the Group Executive Board can be delegated to the committees headed by functionally responsible members of the Management Board (Level 2). The Operations & Risk Committee is required to report regularly on decisions made by the Level 2 committees. If the expertise of the Level 2 committees is exceeded, the Operations & Risk Committee serves as a decision-making body. Decisions of the committees are implementation recommendations to the individual Group companies and require executive decisions by the legal representatives of the Group companies concerned in order to be effective.

An overview of the different levels of the committee structure is provided below.

Overview of the committees

Level 1 committee

Operations & Risk Committee (ORC)

The ORC is under the responsibility of the Management Board. It serves as an aggregate informational meeting and, if necessary, as an escalation level. The relevant chairpersons of the Level 2 committees report on relevant points of discussion, decisions taken and follow-up activities from their meetings. In this regard, the ORC convenes after the Level 2 and Level 3 committees and is made up of:

- the members of the Management Board;
- the holders of the governance functions in accordance with Solvency II (actuarial, risk, audit, compliance); and further defined key functions Asset Management and Reinsurance.

Level 2 committees

The Management Board has defined the following separate committees (Level 2 committees) in order to cover the core topics. Level 2 committees are under the responsibility of the members of the Management Board with functional responsibility in accordance with the allocation of responsibilities. The following Level 2 committees are in place:

- Group Risk Committee (RICO) headed by the Management Board member responsible for Finance & Risk Management
- Group Reserving Committee (RESCO) headed by the Management Board member responsible for Finance & Risk Management
- Group Asset Liability Committee (ALCO) headed by the Management Board member responsible for Personal Insurance
 & Asset Investment
- Group Remuneration Committee (REMCO) headed by the Management Board member responsible for HR & Brand
- Group Security Committee (SECCO) headed by the Management Board member responsible for Finance & Risk Management
- Group Data Protection Committee (DPCO) headed by the Management Board member responsible for Finance & Risk Management
- Business Executive Committee International (BECI) headed by the Management Board member responsible for Customers & Markets International
- Environmental, Social & Governance Committee (ESGCO) headed by the Management Board member responsible for HR & Brand
- Group Diversity Committee (DIVCO) headed by the Management Board member responsible for HR & Brand
- Change & IT Committee (CITCO) headed by the Management Board member responsible for Data & IT

Group Risk Committee (RICO)

The RICO focuses on risk governance and risk management issues in the broadest sense. The committee reports on relevant quantitative (economic solvency position and risk profile) and qualitative (heat map, ICS) risk management topics. It also discusses regulatory changes and sets out action to be taken in connection with economic management (system of limits). The Committee is chaired by the Management Board member responsible for Finance & Risk Management.

Group Reserving Committee (RESCO)

The RESCO determines the UNIQA Group's reservation strategy, defines the reservation standard and reviews the adequacy of the reserves on an ongoing basis. The committee is chaired by the Management Board member responsible for Finance & Risk Management.

Group Asset Liability Committee (ALCO)

The Group Asset Liability Committee (ALCO) focuses on market risks as well as interaction between the assets and liabilities on the Group balance sheet. The committee decides on asset liability management topics relevant to the UNIQA Group. The ALCO puts forward proposals on risk preference in relation to the investment risk and strategic asset allocation (SAA) for the UNIQA Group's insurance companies. The committee is chaired by the Management Board member responsible for Personal Insurance & Asset Investment.

Group Remuneration Committee (REMCO)

The REMCO defines fundamental remuneration strategies for the entire UNIQA Group that provide a framework for policies and individual decisions in relation to compensation and benefits for Group executives and managers. The REMCO takes decisions related to the structure and targets for variable salary components as well as all compensation-related systems and in relation to the amount and structure of fixed and variable salary arrangements for individual managers. The REMCO takes these decisions in compliance with applicable laws, in particular with due regard to all of the regulations under Solvency II, and thereby follows the principle of internal fairness and external appropriateness. The committee is chaired by the Management Board member responsible for HR & Brand.

Group Security Committee (SECCO)

The State of Security Report on relevant security occurrences is disclosed in the SECCO. Based on this, potential measures are then discussed and decided upon. Updates are also provided here on current threats. The committee is chaired by the Management Board member responsible for Finance & Risk Management.

Group Data Protection Committee (DPCO)

The DPCO was founded on the basis of the Group Data Protection Management Policy in response to the introduction of the EU General Data Protection Regulation (GDPR) and focuses on the specification and implementation of data protection regulations within the UNIQA Group. The committee is chaired by the Management Board member responsible for Finance & Risk Management.

The DPCO mainly discusses and decides on the following topics:

- Coordinating introduction of the data protection management system in the subsidiaries
- Supervision of data protection and compliance with relevant legislation, in particular the GDPR, within the UNIQA Group
- Identifying and adopting improvement measures resulting from the data protection status
- Relevant information from the local data protection committees
- Approval of Level 2 and Level 3 data protection regulations for the UNIQA Group
- Introducing topics relevant to data protection in other committees (in particular SECCO and RICO)

Business Executive Committee International (BECI)

The BECI heads and manages the insurance business units on behalf of UIG and UAT and is dedicated to implementing customer-focused insurance business models across all insurance business units with the aim of

providing outstanding customer service that contributes significantly to UIG and UAT's revenue and profitability. It is responsible for the strategy, control, management and ultimately the results of the international insurance business of UIG and UAT.

The committee is chaired by the Management Board member responsible for Customers & Markets International.

Group Environmental, Social & Governance Committee (ESGCO)

The ESGCO is a dedicated body that addresses environmental, social and governance (ESG) issues within UIG and UAT and is responsible for integrating and strengthening ESG aspects in insurance, investment and asset management activities. In addition, the Group ESG Committee also oversees corporate responsibility, Group-wide climate strategy and Group-wide environmental management. The committee is chaired by

the Management Board member responsible for HR & Brand.

Group Diversity & Inclusion Committee (DIVCO)

DIVCO's mission is to provide governance and coordination of relevant diversity and inclusion issues. This makes DIVCO an important driver of cultural change by continuously emphasising the importance of diversity and inclusion in and for UIG and UAT. It also ensures alignment with the corporate strategy and commitment of the managers of the overall organisation. It brings together the decision-making competences for diversity and inclusion and thus improves cross-departmental coordination. The committee is chaired by the Management Board member responsible for HR & Brand.

Group Change & IT Committee (CITCO)

The CITCO is a joint committee for IT and change issues. The CITCO's mission is to coordinate all relevant IT and change issues at the strategic level and to create cross-departmental synergies. The CITCO ensures (Group-wide) control capability of the Group CIO and therefore prevents possible conflicts. In addition, it brings together the decision-making competences for IT and thereby improves coordination across business lines. The committee is chaired by the Management Board member responsible for Data & IT.

Level 3 committees

The UNIQA Group committees referred to above (Level 2) can in turn set up sub-committees (Level 3) for the purpose of adequately discussing special issues with experts involved. These sub-committees are explained and defined in greater detail in the corresponding guidelines (e.g. in the Group Risk Management Policy) or there are also separate committee procedures for each of them. The Level 3 committees currently in place are:

- Data Quality Committee (Level 3 of the RICO)
- Internal Model Committee (Level 3 of the RICO)
- Shareholder Business Committee (SBC) (Level 3 of the BECI)
- Group Business & IT Architecture Board (BITA) (Level 3 of the CITCO)
- Multi-Programme Management Steering Committee (MPMSCO) (Level 3 of the CITCO until 31 December 2022)
- Grading Committee (Level 3 of the REMCO)

B.1.3 Key functions

Governance functions

The system of governance includes the following governance functions in accordance with the applicable statutory regulations, in particular Solvency II and the 2016 Austrian Insurance Supervision Act:

- Actuarial function
- Risk management function
- Compliance function
- Internal audit function

Other key functions

People are also considered to be individuals holding key functions if they exercise particularly important functions for the company in view of its business activities and organisation.

The following functions have been defined as other key functions in accordance with a decision made by the Holding Management Board:

- Asset management
- Reinsurance

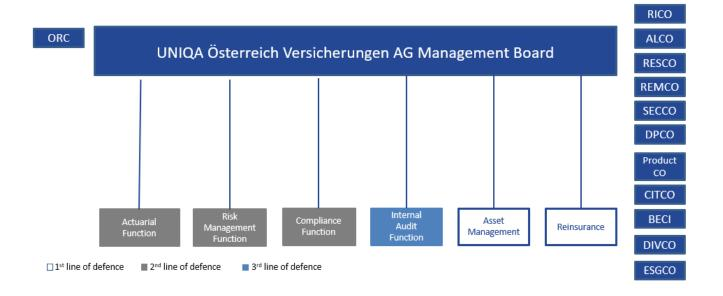


Figure 9: Presentation of the reporting lines of the key functions

Actuarial function

The actuarial function is organised at the level of both UNIQA Insurance Group AG and at the level of each UNIQA Group insurance company.

The actuarial function at UNIQA Insurance Group AG reports directly to the Management Board. From an organisational point of view, it reports to the Management Board member responsible for Finance & Risk Management.

The actuarial function is exercised independently of any further governance or key functions. The main task involves coordination of the calculation of technical provisions in accordance with Solvency II and ensuring an appropriate assessment associated with this (on methods and data quality). The actuarial function also makes an essential contribution to the company's Own Risk and Solvency Assessment (ORSA), which records consistent fulfilment of the requirements related to technical provisions and provides an analysis of the deviations from the assumptions of the solvency capital requirement (SCR) calculation from the risk profile.

The duty to inform the Management Board is met by taking part in crucial committees and by submitting a written report prepared at least once a year.

The tasks of the actuarial function at UNIQA Insurance Group AG at Group level are as follows:

- Issuing a technical opinion on the following topics:
- Group underwriting risks
- Asset-liability aspects
- Group solvency

- Performing stress tests and scenario analyses relating to the calculation of technical provisions, especially in connection with asset liability management for life insurance
- Profit participation, based on expected future profits
 - Creating Group policies, standards and other documents
 - Reinsurance arrangements and other forms of risk transfer
 - o Risk mitigation techniques for insurance risks
 - Risks related to sustainability
- Coordinating the calculation of the technical provisions
- Ensuring that the methods and models used are appropriate and that the assumptions made in calculating the technical provisions are reasonable
- Assessing whether the data is sufficient and of adequate quality
- Comparing best estimates with past experience
- Providing the Holding Management Board with information on whether the calculation of technical provisions is reliable and appropriate
- Reviewing the general underwriting and acceptance policy, also with regard to sustainability risks
- Reviewing whether reinsurance agreements are appropriate
- Supervising the calculation of the technical provisions
- Being involved in implementing the risk management system effectively, in particular in relation to the creation of risk models used as the basis for calculating the capital requirement

The specific focus in 2022 was on the following points in particular:

- Further establishment of the key function in existing processes and further development of reporting to the Management Board
- Preparation of the ORSA report
- Consistent and structured follow-up of the findings made in the actuarial function report
- Ongoing reporting to the Management Board on current developments
- Further development of the existing validation processes for technical provisions
- Analysis of the impact of inflation on the technical provisions
- Design and implementation work in preparation for a complete internal model
- Development of concepts to comply with the extended responsibilities of the actuarial function with regard to sustainability
- Development and completion of the actuarial modelling tools as well as implementation of transition and parallel accounting under IFRS 17

Risk management function

The risk management function is organised at the level of both UNIQA Insurance Group AG and at the level of each UNIQA Group insurance company. The risk management function of UNIQA Insurance Group AG reports directly to the Holding Management Board. From an organisational point of view, it reports to the Management Board member responsible for Finance & Risk Management. The risk management function is responsible for effective implementation of the risk management system and its monitoring. The key function has the duty to coordinate identification of risks at the UNIQA Group and to assess them independently. The risk management function plays a close supporting and advising role to the Management Board. It must be involved in all material business decisions. Close cooperation with the actuarial function is crucial for the purposes of fulfilling the main responsibilities. The risk management function has additional responsibilities within the framework of the internal model. The responsibilities of the risk management function at Group level are listed below:

- Developing and preparing the risk strategy
- Determining risk appetite and risk preference of the UNIQA Group and allocating economic capital for the operating companies

- · Identifying and monitoring relevant Group risks, and responsibility for the associated reporting system
- Calculating the risk capital for the UNIQA Group
- Executing, implementing and providing support for the uniform risk management process at the Group level in accordance with Group standards
- Preparing and maintaining standards for the specific risk management processes for all risk categories
- Preparing and monitoring UNIQA Group risk limits

And in the context of the internal model, the tasks include:

- Designing and implementing the internal model
- Testing, validating and documenting the internal model
- · Documenting the model
- Preparing summary reports
- Ensuring that the Holding Management Board is informed on a continuous basis

Compliance function

The compliance function of UNIQA Insurance Group AG reports directly to the Management Board of UNIQA Insurance Group AG. In organisational terms, it is integrated into the CFO/CRO department, Legal & Compliance. The UIG compliance function is exercised independently of any further governance or key functions.

The UIG compliance function is established at the UNIQA Insurance Group AG level. A local compliance function has been set up in each local (re)insurance company of the UNIQA Group. For the implementation of the compliance function in UNIQA Insurance Group AG and in the UNIQA Group, both the UIG Compliance Officer and their deputy were appointed by resolution of the Group Executive Board of UNIQA Insurance Group AG. For the purposes of implementing the local compliance function, in each local (re)insurance company of the UNIQA Group the local compliance officer and their deputy were appointed by the UIG compliance function following approval by resolution of the local Group Executive Board. The appointment of a deputy may be waived in exceptional cases in local (re)insurance undertakings where the proportionality principle needs to be applied (e.g. the number of back office employees, volume of business). Any such exception must be approved by the UIG compliance function. Depending on the organisational structure or need, there is the option in the local (re)insurance undertakings of establishing the role of compliance officer who is available to the local compliance function of the (re)insurance undertaking as a contact person for compliance issues and oversees compliance-related issues. The compliance officer of the local (re)insurance company decides on the need to establish the role of the compliance officer. A person responsible for compliance must be appointed in each branch office and in the non-(re)insurance companies that are of material importance to the UNIQA Group.

According to Art. 46(1) Solvency II as well as Section 108(1) no. 2 and Section 117 no. 4 of the 2016 Austrian Insurance Supervision Act, insurance and reinsurance undertakings must establish an effective internal control system which must in all cases also include a compliance function and have the tasks of monitoring compliance with the requirements as well as assessing the appropriateness of the measures taken by the entity to prevent non-compliance. The Group Compliance Policy and the Group Compliance Standard describe the compliance programme, consisting of compliance tasks and resulting measures, which is the core element for ensuring compliance with both external and – subsequently – internal regulations. Furthermore, the framework conditions and minimum standards for the establishment of the compliance function (e.g. in accordance with Solvency II) are defined. In addition, the Group Compliance Standard defines compliance-relevant topics and allocates responsibilities. The Group Compliance Policy also answers questions relating to the other three governance functions according to Solvency II.

The UIG compliance function fulfils strategic tasks for the entire UNIQA Group:

Control

The UIG compliance function is responsible for controlling compliance in the UNIQA Group. Its aim is to keep requirements for the compliance functions up to date and compliant with regulatory stipulations.

Early warning system

- Identifying and assessing developments (changes, innovations, trends) in the national and international legal and regulatory environment, e.g. legally binding/non-binding requirements (e.g. EIOPA pronouncements, IAIS standards), draft laws and ongoing legal proceedings
- Providing findings in a suitable form to the local compliance functions
- Advising the UNIQA Insurance Group AG Management Board with regard to possible (above-mentioned) developments

Internal requirements

Developing, specifying and issuing compliance-relevant internal regulations (policy, standard, etc.) including instructions for their implementation in the UNIQA Group in order to ensure uniform minimum standards. Group compliance rules and regulations must be reviewed at least once a year, or more frequently if necessary, to ensure that they are up to date, and must be amended if necessary.

Training

Organisation and implementation of (regular) compliance training (e.g. conferences, lectures or presentations on compliance) for employees of the local compliance function, with the aim of:

- Communicating current compliance content
- Supporting implementation of the compliance plan
- Ensuring the level of training of the compliance function in (re)insurance companies, branches and non-(re)insurance companies of UNIQA Insurance Group AG in accordance with the scope of application of the Group Compliance Policy and the Group Compliance Standard
- Providing advice to local Management Board members and/or the local compliance function on the implementation of internal and external regulations
- Right to be heard or have a say as regards appointment of the local compliance function

Methodology and tools for analysing and verifying compliance

Development and provision of the following tools and methodology to ensure uniform minimum standards for the entire UNIQA Group (e.g.compliance risk analysis, compliance review, structural and minimum standards of a procedure database, uniform reporting requirements to the local Supervisory Board to ensure a minimum standard, minimum standard for handling gifts, policy management system, etc.).

Compliance plan

The UIG compliance function can specify focal points and minimum content for local compliance plans. The UIG compliance function can give its opinion to the local compliance function and propose any changes.

Implementing (regular) company visits in accordance with the compliance plan

Local or remote review of the current implementation status of the applicable compliance plan in the company in the course of discussions with members of the Management Board, local compliance officers and other employees as well as through inspection of documents and/or random sampling. A report is prepared on each company visit and brought to the attention of the local compliance officer and the local Management Board member responsible for compliance. Alternatively, the UIG Compliance function may conduct a focused review of a topic area or task of the local compliance function in several business units in addition to or instead of company visits.

Compliance report (and reporting)

The UIG compliance function reports quarterly to the Management Board of UNIQA Insurance Group AG, to the Risk Committee of UNIQA Insurance Group AG and to the Supervisory Board of UNIQA Insurance Group AG. In addition, the UIG compliance function reports once a year to the Audit Committee of the Supervisory Board of UNIQA Insurance Group AG.

2022 / UNIQA GROUP 31

Internal audit function

The internal audit function (Internal Audit) is organised at the level of both UNIQA Insurance Group AG and at the level of each UNIQA Group insurance company.

Internal Audit reports directly to the Holding Management Board. From an organisational point of view, it is subordinate to the CEO as well as to the Management Board member responsible for Finance & Risk Management. Internal Audit also submits quarterly reports to the relevant chairperson of the Supervisory Board and/or to the Audit Committee. This reporting relates to the audit areas and material audit findings for the audits carried out in the relevant quarter.

The internal audit function is an exclusive one and it cannot be exercised in conjunction with other functions that are not audit-related. This ensures that it remains independent and thereby guarantees strict monitoring and measurement of the appropriateness and effectiveness of the internal control system and other components of the system of governance.

The responsibilities of Internal Audit, including its responsibilities in Group auditing, are summarised as follows:

- Holding overall responsibility for all the audit-specific activities of the companies in the UNIQA Group
- Ensuring that the Group strategy is implemented
- Determining the audit strategy and the quality criteria, and ensuring compliance
- Managing escalation in relation to audit matters
- Ensuring that the audit-specific reporting required by law is carried out
- Preparing the risk-based multi-year audit plan for Group Audit and, where required, obtaining approval from the legally authorised governing bodies in the case of material changes to the audit plan
- Carrying out scheduled audits and special audits in the companies of the UNIQA Group
- Initiating special audits by Group Audit in the event of imminent danger
- Reporting annually on whether the audit plan has been fulfilled
- · Defining and harmonising audit standards, including procedural instructions across the entire UNIQA Group
- Monitoring local audit units to ensure they are effective and fully operational

The internal audit function supports the top management of UNIQA Insurance Group AG along with the management teams of the UNIQA Group companies in their management and monitoring functions. It provides independent and objective audit and advisory services aimed at creating added value and improving business processes. Internal Audit supports the UNIQA Group in achieving its objectives. It audits and assesses the appropriateness and effectiveness of risk management, the internal control system, the management and monitoring processes, the compliance organisation and additional components in the system of governance and helps to improve these. Reviewing the legitimacy, regularity, appropriateness, cost-effectiveness, security and goal-oriented nature of the business and operations are a fixed part of its activities.

Internal Audit carries out its activities autonomously, independently, objectively and independently of other processes. It is not subject to any instructions whatsoever in carrying out its audits, reporting or assessing audit findings.

Asset management

The asset management function has been outsourced by UNIQA Insurance Group AG to UNIQA Capital Markets GmbH (UCM) with the consent of the Financial Market Authority. UCM is a wholly owned subsidiary of UNIQA Insurance Group AG. UCM's main responsibility involves providing financial services for the Group companies in the UNIQA Group. These services relate to portfolio management and investment advice. UCM also acts as a delegated fund manager for Austrian funds in which operating companies of the UNIQA Group are invested.

The asset management function of UNIQA Insurance Group AG reports to the Holding Management Board. From an organisational point of view, it is subordinate to the Management Board member responsible for Personal Insurance & Asset Investment.

The responsibilities of the asset management function of UNIQA Insurance Group AG at Group level are summarised as follows:

- Providing advice on investments
- Managing portfolios
- Accepting and transferring orders/contracts

- Tactical asset allocation
- Carrying out research
- Providing advice on strategic asset allocation
- Submitting monthly reports on trends in the finance portfolio

The following activities are provided in particular within the scope of portfolio management:

- Purchase and sale of securities and derivative instruments on behalf and for account of UNIQA Insurance Group AG
- · Authority to control the financial instruments on behalf and for account of UNIQA Insurance Group AG
- Conversion or exchange of financial instruments
- Exercise of rights related to financial instruments

The following are explicitly excluded from the scope of UCM's activities:

- Acquisition and sale of real estate
- Issuing and managing refinancing loans
- Fund management activities in relation to unit-linked insurance products
- Administration and deposit of securities
- Financial accounting
- Invoicing transactions

Reinsurance

The key function of reinsurance at UNIQA Insurance Group AG reports directly to the Holding Management Board and supports the latter in developing and formulating reinsurance strategies and corresponding guidelines. It is responsible for ensuring uniform organisational measures and processes across the entire Group which enable homogeneous and effective implementation of Group regulations and allow general compliance and governance requirements to be met.

It is also responsible for providing advice and technical support to the Group bodies and local Management Board members in relation to general reinsurance issues and the specific reinsurance-related objectives of the UNIQA Group. Consideration and monitoring of market-compliant action is of particular importance, both from an objective as well as a material point of view. The reinsurance key function is also responsible for establishing and ensuring comprehensive reporting on all reinsurance activities within the UNIQA Group.

The responsibilities of the reinsurance key function include:

- Drawing up and implementing policies governing the handling of reinsurance in the UNIQA Group
- Translating strategic objectives set by the UNIQA Group into uniform processes and the associated monitoring and control
- Helping the Holding Management Board develop and draft reinsurance strategies and corresponding policies
- Ensuring that uniform organisational measures and processes are put in place throughout the Group so that Group requirements are implemented efficiently and uniformly
- Providing advice and specialist support for the Holding Management Board and the management boards of the insurance companies in the UNIQA Group
- Ensuring that activities are in line with market requirements, both in substance and in all material respects, and carrying out associated monitoring
- Ensuring that all reinsurance activities within the Group are comprehensively reported
- Ensuring that the following requirements are taken into account in the structure of internal and external reinsurance relationships:
 - o Local risk capital requirement minimised through needs-based, tailored reinsurance structures
 - o Determination on the basis of regular local risk assessments
 - Use of diversification maximised across the Group
 - Optimisation of the proportion of business retained by the Group

- Reducing volatility as far as possible
- Efficient retrocession capacity purchased centrally with the aim of further reducing risk capital at Group level

B.1.4 Remuneration

The objective of the remuneration strategy at UNIQA is to ensure a balance between market trends, statutory and regulatory

requirements, and the expectations of the shareholders and post holders. UNIQA's core principles in relation to remuneration include the following:

Internal fairness encompasses fair remuneration for employees within a unit/department on the basis of evaluation of the job concerned and individual characteristics.

External competitiveness is reviewed using external salary benchmarks in order to ensure that UNIQA remuneration packages help to attract suitably skilled and qualified people to the company, to motivate them and to retain them over the long term.

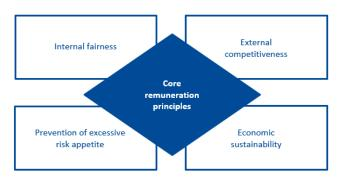


Figure 10: Core remuneration principles

The size and structure of remuneration packages and selected remuneration components are designed according to the types of risk to which the role is exposed with the aim of preventing an excessive risk appetite. Remuneration packages must also be economically sustainable in the sense that they must be consistent with the staff expenses budget and facilitate control over the impact from staff expenses on short-term and long-term profit or loss.

Performance and the contribution of individuals, teams, areas and companies to the success of the UNIQA Group are integrated into remuneration packages via performance-related, variable remuneration components. Performance and the contribution of individuals, teams, areas and companies to the success of the UNIQA Group are integrated into remuneration packages via performance-related, variable remuneration components.

Fixed remuneration

The basic annual salary is the fixed remuneration component determined based on the responsibility, complexity and hierarchical level of the position and individual characteristics of the individual in the role, such as experience, capabilities, talent and potential, taking into account external and internal salary benchmarks.

When determining the amount of basic annual salary for executives, care is taken to ensure that there is an appropriate balance between the basic annual salary and variable remuneration to prevent disproportionate dependence on variable remuneration components that could otherwise encourage excessive risk appetite.

Variable remuneration

Annual bonus - STI

In addition to fixed remuneration, UNIQA offers Management Board members and other executive managers the prospect of a performance-related variable remuneration component. An annual bonus is offered for this as short-term variable remuneration (short-term incentive, STI). The aim is to create a direct link between economic objectives and the performance of the business on one hand and remuneration on the other.

The actual amount of the annual bonus depends on the attainment of the company and business line targets specified at the beginning of a financial year. Personal objectives are taken into account in an individual bonus component within the STI, which is awarded on a discretionary basis.

The maximum STI that members of the Management Board can achieve is 100 per cent of their basic annual salary.

The first management level under the Management Board members receives an average STI percentage of approximately 28 per cent.

For the 2022 financial year, payments (STI) in the amount of €4.5 million are expected to be made in 2023 and 2026.

Deferred bonus

In accordance with the regulatory requirements under Solvency II, a significant proportion of the annual bonus for members of the Management Board and selected management functions must be classified as a deferred bonus in order to meet the requirement for a deferred variable component. The payment of the deferred bonus depends on the solvency ratio of the UNIQA Group over an analysis period of three years, which is determined in a sustainability review.

Long-term variable remuneration (LTI)

A long-term incentive (LTI) is also granted to the Management Board members annually as long-term variable compensation.

The long-term incentive (LTI) is a share-based compensation arrangement with cash settlement, and this provides for one-off payments after a period of four years in each case based on virtual investments in UNIQA shares each year and the performance of UNIQA shares, the P&C net combined ratio and the return on risk capital. Maximum limits are agreed. As part of the LTI, the members of the Management Board are obligated to make an annual investment in UNIQA shares with a holding period of four years in each case. The system is in line with Rule 27 of the Austrian Code of Corporate Governance in the version applicable at the reporting date.

There is no share option programme in place.

Pension schemes and similar benefits

Pension entitlements, occupational disability insurance, and survivor benefits have been agreed with the Board members for which a contractual arrangement has been set up with Valida Pension AG and which are covered by pension liability insurance policies with UNIQA Österreich Versicherungen AG. The retirement pension generally becomes due for payment when the beneficiary reaches 65 years of age. The pension entitlement is reduced in the event of an earlier retirement, with the pension eligible for payment once the beneficiary reaches 60 years of age. In the case of the occupational disability pension and survivor's benefits, basic amounts are provided as a minimum pension. The pension fund at Valida Pension AG is funded by UNIQA through ongoing contributions from Management Board members. Compensation payments to Valida Pension AG are mandatory if members of the Management Board resign before reaching 65 years of age (calculated duration of premium payments to avoid over-financing). In the case of pension liability insurance, the amount of the benefits corresponds to the annuitisation of the insurance proceeds from the pension liability insurance.

Active remuneration of members of the Management Board and Supervisory Board

The members of the Management Board of UNIQA Insurance Group AG assume a dual operational role in their function, as they also hold the Management Board function at UNIQA Österreich Versicherungen AG at the same time.

All employment contracts of the members of the Management Board are with UNIQA Insurance Group AG, which therefore also pays out all remuneration.

No allocations are made to UNIQA Österreich Versicherungen AG based on individual values, but instead based on a cost centre allocation procedure that is in line with the market and based on causation.

The active remuneration of the Management Board members paid out in the reporting year amounted to €10,616 thousand (2021: €6,621 thousand). Of this, fixed salary components accounted for €4,734 thousand (2021: €4,675 thousand) and variable components for €5,883 thousand (2021: €1,946 thousand). The fixed salary components included remuneration in kind equivalent to €100 thousand. The variable remuneration comprises the "deferred component" from the short-term incentive (STI) for the 2018 financial year and the part of the entitlement for the 2021 financial year for immediate disbursement.

Under the multi-year share-based remuneration (LTI), payments of €1,722 thousand were made to the Management Board members of UNIQA Insurance Group AG in 2022 from the 2018 LTI allocation. For the subsequent years 2023 to 2026, provisions have been formed for anticipated disbursements of €3,836 thousand for the virtual shares allocated up to 31 December 2022. The relative share of the total remuneration of the fixed salary components amounts to 45 per cent; the share of the variable remuneration components amounts to 55 per cent.

Termination benefit entitlements from holiday compensation benefits in the amount of €21 thousand and an anticipated contractual severance claim in the amount of €161 thousand were incurred in the reporting year due to the departure of Klaus Pekarek effective 31 December 2022.

There were no termination benefit entitlements to be paid in 2021.

In addition to the remuneration disbursements stated for the members of the Management Board of the company, the amount of €1,059 thousand was paid for pension commitments via Valida Pension AG and for pension liability insurance with UNIQA Österreich Versicherungen AG (2021: €1,245 thousand).

The amount expended on pensions in the reporting year for former members of the Management Board and their survivors was €1,964 thousand (2021: €2,043 thousand).

Remuneration of €835 thousand was paid to the members of the Supervisory Board in the reporting year for their activities in the 2022 financial year. Daily allowances and cash outlays of €72 thousand (2021: €65 thousand) were paid out in the financial year. Provisions of €1,152 thousand have been recognised for the remuneration to be paid for work completed in 2022.

The members of the Supervisory Board of UNIQA Insurance Group AG who are also members of the Supervisory Board of UNIQA Österreich Versicherungen AG receive their daily allowances and remuneration exclusively from UNIQA Insurance Group AG despite their dual function. These daily allowances and remunerations therefore also cover the Supervisory Board activities at UNIQA Österreich Versicherungen AG.

B.1.5 Significant related party transactions with companies and individuals

Companies in the UNIQA Group maintain various relationships with related companies and individuals. Related companies refer to companies which exercise either a controlling or a significant influence on UNIQA. The group of related companies also includes the non-consolidated subsidiaries, associates and joint ventures of UNIQA. Related persons include the members of management holding key positions along with their close family members. This also includes in particular the members of management in key positions at those companies that exercise either a controlling or a significant influence on the UNIQA Group, along with their close family members.

Transactions and balances with affiliated companies In € million	Companies with significant influence on the UNIQA Group	Unconsolidated subsidiaries	Associates of the UNIQA Group	Total affiliated companies	Total
Transactions 2022					
Premiums written (gross)	1	0	0	18	19
Income from investments	3	0	32	1	35
Expenses from investments	0	-12	0	0	-13
Other income	0	6	2	0	8
Other expenses	-2	-9	-3	-17	-31
At 31 December 2022					
Investments	142	14	759	58	973
Cash and cash equivalents	358	0	0	62	419
Receivables including receivables from insurance	^	2	^	1	2
business	0	Z	0	1	3
Liabilities and other items classified as equity or liabilities	0	3	0	4	7

Table 13: Related party transactions - companies

Related party transactions – individuals	2022	2021
Premiums written (gross)	1	1
Salaries and short-term benefits1)	-10	-10
Pension expenses	-2	-2
Post-employment benefits	0	0
Expenditures for share-based remuneration	-1	-3
Other income	0	0
Other expenses	0	0

 $^{{\}scriptstyle 1)} This\ item\ includes\ the\ fixed\ and\ variable\ remuneration\ of\ the\ Management\ Board\ as\ well\ as\ Supervisory\ Board\ remuneration.}$

B.2 FIT AND PROPER REQUIREMENTS

In accordance with the Solvency II Directive, the UNIQA Group has specified fit and proper requirements for persons who effectively run the business or hold other key functions.

This group of individuals comprises members of the Management Board and the Supervisory Board, holders of governance functions (risk management, compliance, internal audit and actuarial functions) and holders of other key functions in accordance with the Group Governance Policy.

The objective of these requirements is to ensure that the relevant individuals are fit and proper persons for the roles involved.

The UNIQA Group has implemented a process for carrying out suitability assessments and for documenting the results to ensure that the individuals satisfy the fit and proper requirements, both at the time they are appointed to a function and on an ongoing basis thereafter.

A distinction is made between requirements for members of the Management Board and Supervisory Board, and requirements for holders of key functions.

Members of the Management Board and Supervisory Board

Requirements to ensure that Management and Supervisory Board members are fit for the position include a minimum level of expertise and experience in the following areas:

- Insurance and financial markets
- Business strategy and model
- System of governance
- · Financial and actuarial analyses
- Regulatory frameworks and requirements

The principle of collective professional skills and qualifications also applies. This means that not every member of the Management Board or the Supervisory Board has to meet all of the above requirements, but rather that the Management Board and Supervisory Board members have to meet the requirements collectively. This knowledge is aimed at ensuring sound, prudent management.

The requirements to ensure that individuals are proper persons for the post include:

- No relevant criminal offences
- No relevant breaches of duty or administrative offences
- Honesty, reputation, integrity, freedom from conflicts of interest, good personal conduct and financial integrity

Holders of key functions

Requirements to ensure that holders of key functions are fit persons for the role include the following minimum level of qualifications, experience and knowledge:

- Degrees, training and technical abilities necessary for the function
- Technical knowledge required for the function
- A minimum of three years of professional experience in an area relevant to the function and/or in a similar sector
- Other professional experience as stated in the job requirements profile

The requirements to ensure that individuals are proper persons for the post include:

- No relevant criminal offences
- No relevant breaches of duty or administrative offences
- · Honesty, reputation, integrity, freedom from conflicts of interest, good personal conduct and financial integrity

The following additional requirements have been specified for the governance functions at UNIQA:

Actuarial function

- · Recognised actuary in accordance with the relevant statutory requirements
- The ability to represent the company externally and to argue for the position taken by the company in discussions with local authorities
- The ability to form a sound opinion independently of other departments within the company and to advocate associated ideas
- · The ability to identify irregularities in the company and report these to the Management Board

Risk management function

- Actuarial or business management training
- · Actuarial expertise, knowledge of accounting
- Very good knowledge of Solvency II calculation principles
- Very good knowledge of the risk management process

Compliance function

- Sufficient professional qualifications, knowledge and experience to ensure sound, prudent management
- Good repute and integrity
- · Completed studies in law or business management

Internal audit function

- Sufficient professional qualifications, knowledge and experience to ensure sound, prudent management
- Independence and exclusivity
- Objectivity
- Ability to carry out audits to establish whether operating activities are lawful, proper and fit for purpose, and whether the
 internal control system and the other components of the system of governance are appropriate and effective

Process for reviewing professional qualifications and personal trustworthiness

The knowledge, capabilities and experience necessary for each function are set out in the job descriptions. Other criteria that an individual must satisfy to be deemed a fit and proper person are also specified.

Verification that an individual satisfies the fit and proper requirements is integrated into the internal and external recruitment process and the responsibilities of the people involved in the process are clearly assigned.

Appropriate evidence, documentation and information are gathered for verification and documentary purposes as part of the recruitment process.

An overview of the internal and external recruitment process is shown in the following diagram:

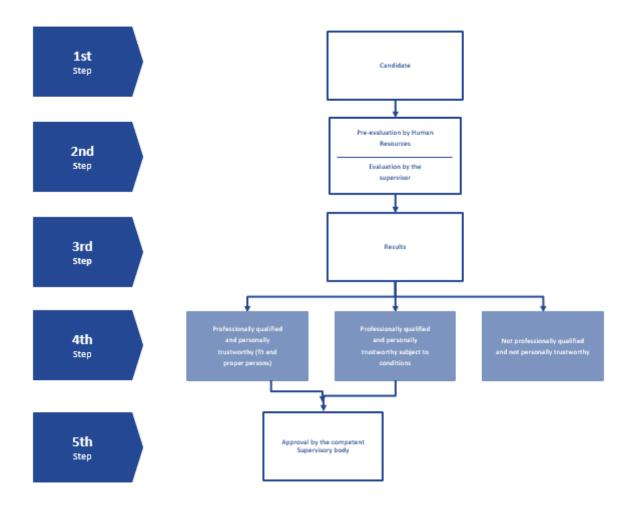


Figure 11: Process for reviewing professional qualifications and personal trustworthiness

Verification process for members of the Management Board and Supervisory Board

The evidence and information necessary to assess whether fit and proper requirements are satisfied are gathered by Group Human Resources in collaboration with the relevant general secretariat and/or legal department. The fit and proper assessment is carried out by the relevant chairperson or member of the Supervisory Board.

Verification process for key functions

The process of assessing and verifying whether the fit and proper requirements have been satisfied in respect to key functions is carried out by the immediate line manager in question with support from the Human Resources department. It gathers the documentation and evidence necessary to assess whether the fit and proper requirements are satisfied. Based on an initial assessment, it makes a recommendation to the responsible manager who carries out the fit and proper assessment and makes the decision on the appointment to the key function.

Result of the assessment

An individual is judged to be a fit and proper person overall if the individual satisfies the specified fit and proper criteria and the statutory requirements.

If the person concerned is assessed as fit and proper, the consent of the relevant supervisory body must also be obtained.

2022 / UNIQA GROUP 39

If an individual does not satisfy all the specified requirements for being a fit and proper person, an action plan can be set up to ensure that the person concerned meets the suitability requirements as soon as possible. The extent of the deficiency is included in the assessment.

The action plan and the corresponding timescale are drawn up by the person responsible for the fit and proper assessment in conjunction with the Human Resources department.

An individual cannot take on responsibility for the function concerned if he/she does not satisfy the criteria.

Reassessment

The members of the Management Board and Supervisory Board and the holders of key functions are under an obligation to notify the person responsible for their fit and proper assessment of any material changes in their status as a fit and proper person or in the documentation, declarations or any other information that they provided as part of the initial verification process. The person responsible will then decide whether a reassessment is required. In addition, there are clearly defined events that trigger the requirement for a reassessment. The process for reassessment is the same as the process for initial verification that the fit and proper requirements are satisfied.

Ongoing fulfilment of requirements

Members of the Management Board and Supervisory Board and holders of key functions are under an obligation to undertake continuous professional development to ensure that they continue to meet the requirements on an ongoing basis. This is reviewed annually as part of the fit and proper process.

B.3 RISK MANAGEMENT SYSTEM INCLUDING THE COMPANY'S OWN RISK AND SOLVENCY ASSESSMENT

B.3.1 General

The risk management system is an integral part of the governance system. Its purpose is to identify, measure and monitor short-term and long-term risks to which the UNIQA Group and its companies are exposed. The internal Group guidelines form the basis for uniform standards at various company levels within the UNIQA Group. They include a detailed description of the process and organisational structure.

B.3.2 Risk management, governance and organisational structure

The organisational structure for the risk management system reflects the "three lines" concept. It will be clearly defined below.

First line: risk management within the business activity

The individuals responsible for the business activities are also responsible for establishing and maintaining suitable controls. Business and litigation risks can be identified and monitored as a result of this.

Second line: supervisory functions including risk management functions

The supervisory functions such as risk management or compliance monitor business activities without intervening in operational decisions.

Third line: internal audits by the Internal Audit department

This enables an independent review of the structure and effectiveness of the entire internal control system, including risk management and compliance.

The organisational structure for the risk management system is illustrated below along with the most crucial responsibilities within the UNIQA Group:

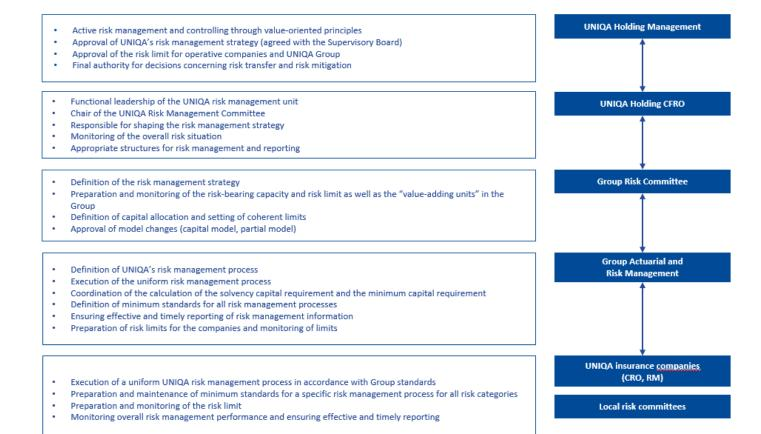


Figure 12: Organisational structure of the risk management system

The relevant responsibilities are shown in the above overview. In addition, the Supervisory Board at UNIQA Insurance Group AG receives comprehensive risk reports at Supervisory Board meetings.

B.3.3 Risk strategy

The risk strategy describes how the company handles risks that represent a potential danger in terms of attaining strategic business objectives. The main objectives are maintaining and protecting the UNIQA Group's financial stability, reputation and profitability so as to be able to meet our obligations towards customers, shareholders and stakeholders as a result.

The risk strategy is prepared by the UNIQA Group's risk management function and is approved by the Management Board of the UNIQA Group, within the framework of the Risk Management Committee. Determining risk appetite is a central element in the risk strategy. The UNIQA Group prefers risks that it can influence and that can be efficiently and effectively managed in accordance with a tried and tested model.

The figure below provides an overview of the defined risk preference divided into categories of risk. The risk preference of underwriting risks is classified as high.

The UNIQA Group defines its risk appetite based on the solvency capital requirement (SCR).

The market risks and underwriting risks within property and casualty insurance are calculated using a partial internal model. The other risk categories are calculated using the standard model according to Solvency II.

Sustainability risks or ESG risks include risks related to the sustainability factors of environment, social/employee and governance (ESG). They are not considered as a separate risk category but are taken into account as part of the existing risk categories.

Risk category		Risk preference	
	Low	Medium	High
Underwriting risk			\checkmark
Market risk and ALM		0	
Credit risk/default risk		0	
Operational risk	_	0	
Liquidity risk	×		
Concentration risk	×		
Strategic risk	×		
Reputational risk	×		
Contagion risk	×		
Emerging risk	×		

Figure 13: Risk strategy

The internal minimum capitalisation is defined at 135 per cent for the UNIQA Group. The Group's target capitalisation is defined as greater than 170 per cent. For subsidiaries there is also an internal minimum capitalisation and a lower limit for the target capitalisation. These are determined for each company on the basis of its local requirements.

Further details can be seen in the following figure.

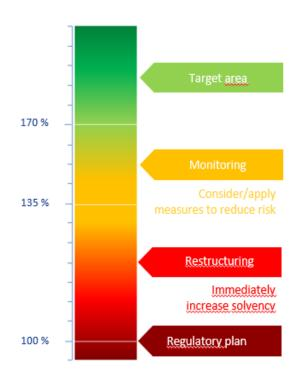


Figure 14: Target capitalisation of the UNIQA Group

B.3.4 Risk management process

Group Risk Management defines the risk categories that are at the focus of the risk management processes, along with the organisational and process structure, in order to ensure a transparent and optimal risk management process.

The risk management process provides information regularly on the risk situation and allows top management to implement controls aimed at achieving the long-term strategic objectives.

The process concentrates on risks relevant to the company and is defined for the following risk categories:

- Underwriting risk (property and casualty insurance, health and life insurance)
- Market risk/asset-liability management risk (ALM risk)
- Credit risk/default risk
- Operational risk
- Liquidity risk
- Concentration risk
- Strategic risk
- Reputational risk
- Contagion risk (only relevant at Group level)
- Emerging risk

A Group-wide, standardised risk management process regularly identifies, measures and reports on risks within these risk categories. For most of the risk categories stated above, guidelines are implemented that aim at regulating the process.

Risk identification is the starting point for the risk management process. All material risks are systematically captured and described in as much detail as possible. In order to conduct as complete a risk identification as possible, different approaches are used in parallel, and all risk categories, business lines/accounts departments, processes and systems are included.

The risk categories market risk, underwriting risk and default risk are measured at UNIQA by means of quantitative procedures either on the basis of the partial internal model or the standard Solvency II approach. Furthermore, risk drivers are identified

for the results from the standard approach and an analysis is done to assess whether the risk situation is adequately represented (in accordance with the ORSA process). All other risk categories are measured quantitatively or qualitatively with their own risk scenarios.

The limit and early warning system regularly determines risk-bearing capacity (available own funds according to IFRSs and net asset value) and capital requirements on the basis of the risk situation, thereby deriving the level of coverage. If critical coverage thresholds are reached, then a precisely defined process is set in motion. The objective of this is to bring the level of solvency coverage back to a non-critical level.

The process for managing and monitoring risks focuses on continuous reviews of the risk environment and on fulfilling the risk strategy. The process is implemented by the risk manager of the UNIQA Group, who is supported by the Risk Management Committee.

After detailed risk analysis and monitoring, an overview of the largest identified risks is prepared for each company of the UNIQA Group and for the UNIQA Group itself as part of quarterly reporting. All reports have the same structure, providing an overview of major risk indicators as well as risk-bearing capacity, solvency capital requirement and risk profile.

Operational and other important risks are measured on an ongoing basis using expert assessments in addition to the assessment in accordance with Solvency II and the 2016 Austrian Insurance Supervision Act.

B.3.5 Risk-related committees

An overview of the committees has already been presented in Chapter B.1.2.

The Risk Management Committee is responsible for management of the risk profile and the associated specification and monitoring of risk-bearing capacity and limits.

As at UNIQA Group level, each of the companies within the UNIQA Group has its own risk management committee, which forms a central element of the risk management organisation. This committee is responsible for management of the risk profile and the associated specification and monitoring of risk-bearing capacity and limits. The companies in the UNIQA Group report to the Risk Management department of UNIQA Insurance Group AG, which ensures effective and timely reporting of risk management information, and prepares and monitors risk limits for the companies.

B.3.6 Governance of the partial internal model

The UNIQA Group applies a partial internal model, which covers the risks for non-life and health similar to non-life technique and the market risks within the scope of the solvency capital requirement. The model was developed in two phases and submitted for approval to the College of Supervisors of the UNIQA Group under the direction of the Austrian Financial Market Authority (FMA). Authorisation to use the model for the risks of non-life and health similar to non-life technique was granted as at 14 November 2017. Approval to expand the model to include market risks was granted by the Financial Market Authority on 20 November 2019.

The partial internal model is developed and maintained by Group Risk Management at Group level. The model for the risks of non-life and health similar to non-life technique is implemented and applied for Group purposes within every UNIQA Insurance Business Unit that has a material portfolio of non-life business. Its expansion to include market risks affects UNIQA Insurance Group AG as an individual company, UNIQA Österreich Versicherungen AG and the UNIQA Group. The general methodology and the assumptions are determined by Group Risk Management at Group level and are included in the general model documentation. The assumptions and expert assessments required to operate the model are determined and documented at the relevant UNIQA insurance company. Independent validation of the model is guaranteed at each level.

Communication on the internal model is part of the committee structure of the UNIQA Group with varying levels of participation by the Group Management Board:

- Internal Model Committee (Level 3 committee/no regular participation by the Management Board or Supervisory Board): this is a technical committee with the objective of monitoring Group-wide implementation of the model governance standards (e.g. changes to the model) and providing recommendations to the CFO/CRO and the Group Risk Committee (e.g. from validation of the model).
- Group Risk Committee (Level 2 committee/chairperson: CFO/CRO): the results of the internal model and material changes to the model are enacted in this committee based on recommendations from the Internal Model Committee.

- Operations and Risk Committee (Level 1 committee/participation by the entire Holding Management Board): important decisions regarding model governance and the official approval process are taken in this committee. Information on the results of the internal model is also provided in this committee.
- Supervisory Board: the Supervisory Board is notified regularly of the results of the internal model and other important topics (e.g. the official approval process).

The following validation activities are carried out within the UNIQA Group in order to monitor the suitability of the internal model on an ongoing basis:

- Initial validation/revalidation: this is a complete validation of all parts of the internal model aimed at reviewing the suitability of the model and its methodology for the Group's risk profile.
- Ongoing validation: the main objective of the ongoing validation is to ensure that the latest version of the model is implemented appropriately and that it is used and works as planned. This is ensured using an annual process that includes confirmation of the model by the model owner, along with validation by an independent model expert. The latest model, including any changes to the model implemented since the last ongoing validation, forms the basis for the measurement in all cases. As the ongoing validation is an iterative process, it is important that the annual validation is based on the results of the previous validation. This means that the results and model weaknesses identified previously are reviewed once again after a suitable period of time has passed so that the weaknesses that were identified can be improved over time by the model owner. The focus is placed on parts of the model that are normally updated during use.

Ad hoc validation activities can also arise from the quarterly risk assessment process, with these intended to review whether the internal model covers all material risks and whether the scope is appropriate. Changes to the internal model also trigger an ad hoc validation.

There were no material adjustments within the internal model governance in the reporting period.

B.3.7 The company's Own Risk and Solvency Assessment (ORSA)

UNIQA's own corporate risk and solvency assessment process (ORSA) is forward-looking and is an integral component of the company strategy and the planning process, and at the same time of the overall risk management concept. The results of the ORSA cover the following content:

- Appropriateness of the risk capital calculation: process, methodology, appropriateness and deviations
- Assessment of the overall solvency needs (OSN): process, methodology, own funds, risk capital requirements, stress and scenario analyses (including climate scenario analysis), risk mitigation
- Assessment of ongoing compliance with the solvency/minimum capital requirements (SCR/MCR) and technical provisions: process, SCR projection, stress and scenario analyses
- Conclusions and action plan

Integration of the ORSA process

The ORSA process is of major importance to the entire UNIQA Group. An ongoing exchange takes place between the ORSA

and risk management processes that provides relevant input for the ORSA. The current risk profile along with every material strategic decision are considered under a baseline scenario and a stress scenario within the framework of the ORSA. This ensures effective and efficient management of the risks of the UNIQA Group and is thereby a fundamental element in fulfilling all regulatory capital requirements (SCR and MCR) and overall solvency needs (internal perspectives) both at the present time and beyond the overall planning period. The following figure shows how the ORSA is incorporated into the general planning and strategy process.

The reporting date for the UNIQA Group is 31 December of the relevant previous year. This ensures that the ORSA is up-to-date and that the results can be used in the strategic and planning process, as well as in the specifications for the risk and strategic framework for the following year. Unscheduled ORSAs can also take place in addition to the annual ORSA. The UNIQA Group has defined different events that initiate the process for an assessment to determine the need for an unscheduled ORSA.

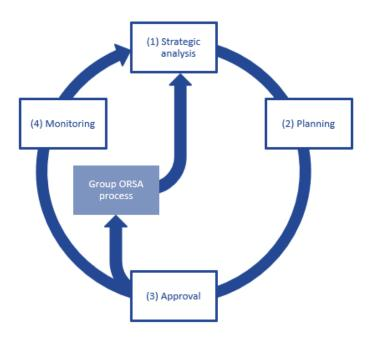


Figure 15: Strategy and planning process

The Management Board of the UNIQA Group and, if required, the Management Board of the relevant company in the UNIQA Group are notified whenever a triggering event takes place. The UNIQA Group Risk Management department then assesses whether an unscheduled ORSA needs to be implemented in collaboration with the risk management functions of the companies affected. The result is transmitted to the Management Board in the form of a recommendation, and the Board then decides whether an unscheduled ORSA is required.

The ORSA eight-step approach

The ORSA process at the UNIQA Group is based on an eight-step approach which is implemented as an integrated process between UNIQA Group Risk Management, the Group risk management function, and the Management Board of the UNIQA Group. The UNIQA Group's eight-step ORSA approach in detail:

- 1. Risk identification, specification of methods and assumptions
- 2. Implementation of risk assessment
- 3. Risk projection (in accordance with planning horizon) together with stress and scenario analyses
- 4. Documentation and explanation of analyses carried out
- 5. Review of risk mitigation measures
- 6. Continuous monitoring of the risk profile
- 7. Preparation of ORSA report
- 8. Specification of risk limits and capital allocation

The eight-step ORSA approach outlined above is characterised by an ongoing exchange of information between the various parties involved. As such, UNIQA Group Risk Management is not only responsible for consolidating the results from the different companies in the UNIQA Group. It also supports them with recommendations and receives specifications and input from the Management Board of the UNIQA Group on a continuous basis. The Management Board of the UNIQA Group bears the final responsibility for approving the ORSA and it also discusses the methods and assumptions for the ORSA process with Group

Risk Management. The Management Board also bears responsibility for approving the ORSA results, implementing the measures derived from the ORSA and for the ORSA report itself. The involvement of the Management Board of the UNIQA Group ensures that it remains constantly up to date on the UNIQA Group's risk position and the equity requirements resulting from this.

Risk identification

Risk identification is used as a basis for a comprehensive risk management and ORSA process. This identification process covers the risk exposure related to all risk categories as described in Chapter C. The risks are identified by the corresponding risk owner at the operational level for every company in the UNIQA Group. Identification is based on discussions with various experts regarding the risks. This identification follows an analysis of the individual processes that generate risks. The risk owners are selected based on the scope of their room for manoeuvre within the UNIQA Group company and the organisational structure within the company.

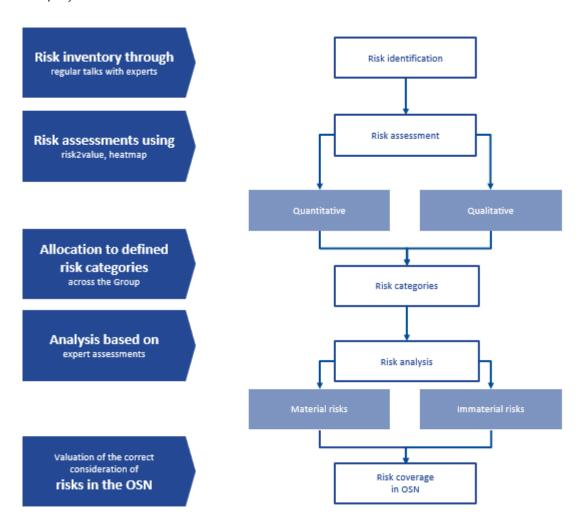


Figure 16: Risk identification

Overall solvency needs

The overall solvency needs (OSN) of the UNIQA Group are based on the regulatory solvency capital requirement (SCR) and represent the consolidated result of all capital requirements. Diversification effects in accordance with the Solvency II standard formula are also included for the individual risk modules and business lines for which the standard model is used. The risks are measured using the following methods: partial internal model, Solvency II standard approach or qualitative assessment for non-quantifiable risks.

Ongoing fulfilment of solvency capital requirements

The UNIQA Group ensures that it can guarantee the regulatory capital requirements over the business planning period and beyond based on projections. For this reason, the regulatory solvency capital requirement (SCR), the overall solvency needs and the availability of equity are projected over a forecasting period of five years. In addition, stress tests are carried out by performing scenario and sensitivity analyses. These scenario analyses are based on potential future scenarios with a material influence on the UNIQA Group's equity and/or solvency positions. The sensitivity analysis is used to test the impact on individual risk drivers using scenario tests. The UNIQA Group's entire risk budget can be determined based on the available equity and the risk appetite.

B.4 INTERNAL CONTROL SYSTEM

B.4.1 Overview of the internal control system

The UNIQA Group's internal control system (ICS) reduces secondary risks using effective and efficient control mechanisms. Responsibilities are assigned in a clear manner and the quality of the control measures including the documentation is continuously improved. At the same time, it ensures compliance with the applicable regulatory stipulations.

The foundation is the UNIQA Insurance Group AG ICS standard, which defines the minimum requirements related to organisation, methods and scope. Based on this, the local companies have each implemented a local ICS standard, thus ensuring that there is a uniform procedure throughout the UNIQA Insurance Group AG.

The ICS cycle consists of the following key elements:

- Scoping: one-time identification and subsequent annual review of key risks for each main process
- Risk and control self-assessment: one-time definition of key controls to reduce key risks and subsequent annual review of
 their validity. Documentation of the implementation of control measures. Evaluation of the effectiveness and efficiency of
 key controls at least once per year. Description of the remaining residual risk and, if necessary, use of further risk-reducing
 measures.
- Monitoring: observation of key risks and controls, as well as possible measures
- Reporting: providing well-structured ICS reports to the management at least once per year

The basis for identifying key risks is the UNIQA Insurance Group AG risk catalogue with the following risk groups:

- Risks inherent to the financial reporting
- Legal risks
- Compliance risks
- Operational risks

B.4.2 Compliance function

The compliance function and its tasks and responsibilities have already been described in Chapter B.1.3.

B.5 INTERNAL AUDIT FUNCTION

The internal audit function and its tasks and responsibilities have already been described in Chapter B.1.3.

B.6 ACTUARIAL FUNCTION

The actuarial function and its tasks and responsibilities have already been described in Chapter B.1.3.

B.7 OUTSOURCING

In accordance with Solvency II and the 2016 Austrian Insurance Supervision Act, insurance and reinsurance companies are required to regulate the topic of outsourcing with internal directives.

The Group Outsourcing Policy was issued by the Holding Management Board. It applies throughout the Group, meaning that all (re)insurance companies in the UNIQA Group are obliged to implement this.

In particular, the Group Outsourcing Policy includes:

- The legal definitions of outsourcing, sub-outsourcing, important and critical functions and activities
- How to assess whether an arrangement constitutes outsourcing according to Solvency II
- The procedure to determine whether the outsourcing relates to important and critical functions and activities
- The contract modules to be incorporated into the written agreement with the service provider taking into consideration the
 requirements laid down in the Delegated Regulation (EU) 2015/35 as well as the EIOPA guidelines for outsourcing to cloud
 providers (EIOPA-Bos-20-002)

The outsourcing policy is to be reviewed at least once a year to determine whether the contents still meet the requirements and still conform with the law.

Requirements for all outsourcing arrangements

In the case of an outsourcing arrangement, a written agreement must be entered into between the UNIQA Group's (re)insurance company and the service provider ("Outsourcing Agreement"), which in particular clearly governs all of the requirements listed in the Group Outsourcing Policy. The outsourcing agreements are to be entered in the outsourcing register.

The risks associated with outsourcing must be identified, analysed and evaluated.

The assessment of whether it is an important and critical function or insurance activity is a sub-area of the risk assessment and must be carried out before any outsourcing is arranged (so-called risk assessment).

The results of the risk assessment shall be documented in the outsourcing register.

Requirements for outsourcing critical or important functions or activities

In the event that a critical or important function or activity is outsourced, then in addition to the aforementioned obligation and before the outsourcing begins, the (re)insurance company must fulfil the following obligations:

Due diligence must be carried out for outsourcing outside the Group, a business impact analysis, a security control assessment, a review of the service provider's internal control system, as well as contingency plans and an exit strategy must be drawn up for outsourcing outside the Group.

The FMA must be notified of the outsourcing agreement in good time before the outsourcing is implemented. Prior approval is required by the FMA if the service provider is not an insurance or reinsurance undertaking.

Requirements for outsourcing a key function

In the event that a critical or important function or activity is outsourced, then in addition to the aforementioned obligation and before the outsourcing begins, the (re)insurance company must fulfil the following obligations:

Due diligence must be carried out for outsourcing outside the Group, with a business impact analysis, a security control assessment, a review of the service provider's internal control system, as well as contingency plans and an exit strategy also drawn up for outsourcing outside the Group.

The FMA must be notified of the outsourcing agreement in good time before the outsourcing is implemented. Prior approval is required by the FMA if the service provider is not an insurance or reinsurance undertaking.

Monitoring and review of the outsourced activity or function

In order to ensure the effective control of outsourced activities and to manage the risks associated with the outsourcing arrangement, the (re)insurance company must assess at regular intervals whether the service provider delivers according to contract.

The service provider must report regularly to the outsourcing manager. The content, form and scope depend on the specific agreements in each outsourcing contract. In the event of significant changes to the risk profile in relation to the outsourcing matter, a risk assessment must be carried out again.

B.8 ANY OTHER INFORMATION

The UNIQA Group is committed to high quality standards in the design of its system of governance. In particular, the "three lines" approach is strictly observed to achieve a clear separation of responsibilities.

This is underscored by the comprehensive committee system that the Holding Management Board uses for the structured incorporation of governance and key functions in the decision-making process.

The system of governance of the UNIQA Group is reviewed on an annual basis.

During the governance change in the UNIQA Group, there was no valid profit testing standard for UNIQA Österreich Versicherungen AG (UAT) in 2022. Product releases were agreed informally. This deficiency was discussed with the Pricing department. Also, the international pricing team developed a new profit testing standard that incorporates IFRS 17 considerations. UAT will adopt most of the content of this and adapt the escalation process. Both profit testing standards (international and for UAT) will be finalised by the end of May and will come into force on 1 June 2023.

C Risk profile

The solvency capital requirement of the UNIQA Group is calculated using a partial internal model in accordance with Section 182 et seq. (1) of the 2016 Austrian Insurance Supervision Act and is the sum of the following four components:

- Basic solvency capital requirement (BSCR)
- · Capital requirement for operational risks
- · Capital requirement for other companies
- · Adjustments for risk-mitigating effects

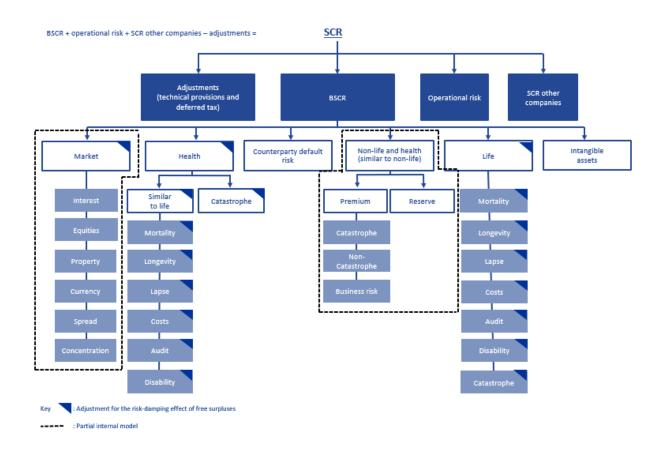


Figure 17: Structure of the solvency capital requirement

The BSCR is calculated by aggregating the different risk modules and risk sub-modules with due regard to correlation effects. The underlying risk measure is the 99.5 per cent value-at-risk (VaR) over a time horizon of one year.

The result of the partial internal model is integrated into the BSCR. The basis for integration is the BSCR in accordance with the Solvency II standard formula. A detailed description of the integration method for the partial internal model can be found in Chapter E.4.

An adjustment is also made for the loss-absorbing capacity of free surpluses. The total sum of the BSCR, the capital requirement for operational risk, the capital requirement for other entities as well as adjustments for free surpluses and deferred taxes results in the Solvency Capital Requirement (SCR).

All of the calculations for the risk modules and risk sub-modules, together with their aggregation, are based on the methodologies specified by law in the Delegated Regulation (EU) 2015/35 or 2019/981 as applicable.

The figure above shows the breakdown of the relevant risk modules and risk sub-modules presented in accordance with the Solvency II standard formula. The modules covered by the partial internal model are highlighted.

The following table outlines the risk profile and the composition of the SCR at 31 December 2022 for the UNIQA Group. The adjustment for the loss-absorbing capacity of free surpluses is already included in the BSCR.

Solvency capital requirement per risk category

Type of underlying model	Description of the components	Sub-components	SCR
applied			
Solvency capital requirement			2.284
		Non-life underwriting risk and health	492
	Non-life underwriting risk and health	underwriting risk similar to non-life, total	41.7
	underwriting risk similar to non-life	Premium risk (PIM NL)	413
		Reserve risk (PIM NL)	-277
		Diversification	2.066
Risks that use the partial internal		Market risk, total	1.064
nodel		Interest rate risk Equity risk	965
			176
	Market risk	Property risk	652
		Spread risk	
		Exchange rate risk Concentration risk	413
		Diversification	-1.455
		Counterparty default risk, total	-1.433
			91
	Counterparty default risk	Type 1 credit and default risk Type 2 credit and default risk	74
		Diversification	-10
		Life underwriting risk, total	463
		Mortality risk	32
		Longevity risk	27
		Disability-morbidity risk	33
	Life underwriting risk	Lapse risk	345
	the underwriting risk	Expense risk	137
		Revision risk	137
		Catastrophe risk	40
		Diversification	-153
		Health underwriting risk	145
lisks that use the standard		Underwriting risk similar to life, total	130
ormula	Health underwriting risk	Mortality risk	53
Simula		Longevity risk	(
		Disability-morbidity risk	C
		Lapse risk	118
		Expense risk	(
		Revision risk	(
		Diversification	-42
		Health insurance catastrophe risk	40
		Similar to life technique	29
		Similar to non-life technique	26
		Diversification	-14
		Diversification	-25
	Operational risk		220
	Capital requirement for other companies		56
	Risk from intangible assets		0
otal undiversified components			5.571
otal diversification			-2.957
Reduction from deferred taxes			-330
Own funds to cover SCR			5.607
Solvency ratio			246 %
Available surplus			3.323

The following figure shows the composition of the SCR as at 31 December 2022.

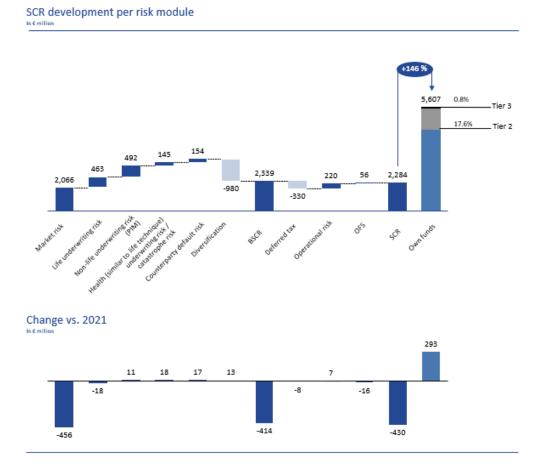


Figure 18: Risk profile of the UNIQA Group (in € million)

Because of the use of correlation matrices and the resulting diversification effects, the percentage disclosures given in the rest of the report for the proportion of a capital requirement accounted for by a risk module or sub-module are determined on the basis of the total for the risk modules or risk sub-modules concerned, taking into account the adjustment for the loss-absorbing capacity of free surpluses.

The greatest risk driver for the UNIQA Group is market risk, which accounts for 62 per cent of the BSCR (including the adjustment for the loss-absorbing capacity of free surpluses). The relevance of market risk is explained by the large portfolio of life and health insurance at UNIQA Österreich Versicherungen AG. The detailed composition of the individual risk modules is described in the following sub-sections.

C.1 UNDERWRITING RISK

C.1.1 Description of the risk

Underwriting risk is made up of the following risk modules in accordance with Section 179 of the 2016 Austrian Insurance Supervision Act:

- Non-life underwriting risk
- Life underwriting risk

Health underwriting risk

At UNIQA, non-life underwriting risk and health underwriting risk (similar to non-life) is measured based on a partial internal model (PIM). This results in the following measurement categories for the UNIQA Group:

- Non-life and health (similar to non-life) underwriting risk
- Life underwriting risk
- Health underwriting risk (similar to life technique)

Non-life and health (similar to non-life) underwriting risk

The non-life and health (similar to non-life) underwriting risk is generally defined as the risk of loss or of detrimental changes in terms of the value of insurance liabilities. The risks are divided into the following risk sub-modules for the purposes of the partial internal model as illustrated in the following table:

Risk sub-module	Definition
Premium risk	Risk of loss through an increase in damage in the next year. The following damage types are modelled: large and very
Premium risk	large losses, losses from natural catastrophes and remaining basic losses.
Reserve risk	Risk of loss through adverse changes in claims processing, e.g. higher reporting of late claims than expected.
Business risk	The risk of a loss due to fluctuations in premium sales as well as administrative and commission expenses.

Table 16: Risk sub-modules for non-life and health (similar to non-life) underwriting risk

The business risk is simulated and reported together with the premium risk.

Life underwriting risk

Life underwriting risk is generally defined as the risk of loss or of detrimental changes in terms of the value of insurance liabilities. The risks are divided into the following risk sub-modules for the purposes of the SCR model as illustrated in the following table:

Risk sub-module	Definition
Mortality risk	The risk of fluctuations related to the mortality rates that are attributable to an increase in mortality rates.
Languituriek	Potential detrimental effects of any incidental fluctuations related to the mortality rates that are attributable to a fall
Longevity risk	in mortality rates.
Disability-morbidity risk	The disability-morbidity risk is caused by potential fluctuations related to the invalidity, illness and morbidity rates.
Lanca rick	The risk of fluctuations related to cancellation, termination, extension, capital selection and surrender rates for
Lapse risk	insurance policies.
Evnonco rick	Potential detrimental effects on account of fluctuations related to the administrative costs of insurance and
Expense risk	reinsurance contracts.
Revision risk	The revision risk arises from fluctuations related to the revision rates for annuities that are attributable to changes in
REVISION TISK	the legal framework.
Catactrophorick	The risk that arises from significant uncertainty in relation to the pricing and the assumptions used to form the
Catastrophe risk	provisions for extreme or extraordinary events.

Table 17: Risk sub-modules for life underwriting risk

Health underwriting risk (similar to life technique)

The risk sub-modules are based on the above subdivision of life insurance, although there are minor deviations. The catastrophe risk in health insurance (similar to life technique) is the risk of possible adverse effects due to the occurrence of large-scale casualties, a concentration of casualties, or a pandemic.

C.1.2 Risk exposure

Non-life and health (similar to non-life) underwriting risk

The proportion of the risk module for non-life and health (similar to non-life) underwriting risk in the BSCR is 15 per cent. The following table shows the composition of the risk module for "non-life underwriting risk".

Capital requirement for non-life underwriting risk and health (similar to non-life)

	In € million	In per cent
Overall requirement	492	
Premium risk (PIM NL)	413	54 %
Reserve risk (PIM NL)	355	46 %
Diversification	-277	

Table 18: Non-life underwriting risk

Premium risk represents the largest share in non-life insurance this year at 54 per cent. This is mainly due to rising interest rates and the associated reduction in the reserve risk.

Because the Group is active in different countries and business segments there is also a significantly high level of diversification.

Life underwriting risk

The proportion of the life underwriting risk module in the BSCR is 14 per cent. Of the shocks for the lapse risk described in Chapter C.1.3, Risk assessment, mass lapse was the relevant shock in 2022.

The following table shows the composition of the solvency capital requirements of the life underwriting risk for each risk submodule. The lapse and expense risk sub-modules are the greatest drivers of the life underwriting risk.

Capital requirement for life underwriting risk

2022

	In € million	In per cent
SCR, life underwriting risk	463	
Mortality risk	32	5 %
Longevity risk	27	4 %
Disability-morbidity risk	33	5 %
Lapse risk	345	56 %
Expense risk	137	22 %
Revision risk	1	0 %
Catastrophe risk	40	7 %
Diversification	-153	

Table 10

Health underwriting risk (similar to life technique)

As described above, health underwriting risk is broken down as follows:

- Health underwriting risk (similar to life technique) which includes tariffs that are able to react promptly to changes in the calculation principles by increasing or reducing the insurance premium as a result of a clause
- Health underwriting risk (similar to non-life technique) which includes tariffs for casualty insurance and short-term health insurance.

The proportion of the health underwriting risk module in the BSCR is 4 per cent. The following table shows the composition of the solvency capital requirements for health underwriting risk by risk sub-module. The only relevant driver of health underwriting risk (similar to life technique) is the portfolio of the company UNIQA Österreich Versicherungen AG. The short-term health insurance business results primarily from the casualty insurance line. The catastrophe risk is measured for health insurance as a whole and is shown in the following table.

2022

Capital requirement for health underwriting risk

2022

	In € million	In per cent
SCR, health underwriting risk	145	
Underwriting risk (similar to life)	130	76 %
Health insurance catastrophe risk	40	24 %
Diversification	-25	

Table 20: Health underwriting risk

The following table shows the composition of the risk sub-module "Health underwriting risk (similar to life technique)". The main risk drivers for this risk sub-module are the mortality risk and lapse risk.

Capital requirement for health underwriting risk (similar to life technique)

2022

	In € million	In per cent
SCR, health underwriting risk (similar to life)	130	
Mortality risk	53	31 %
Longevity risk	0	0 %
Disability-morbidity risk	0	0 %
Lapse risk	118	69 %
Expense risk	0	0 %
Revision risk	0	0 %
Diversification	-42	

Table 21: Health underwriting risk (similar to life technique)

The biggest shock of the health underwriting risk (similar to life technique) is the lapse shock due to the steady increase in lapse rates. The scenario relates primarily to younger portfolios that are progressing well, since only minor age provisions have been accumulated here.

The mortality risk also has a significant influence on the underwriting risk, as future earnings will be lower as a result of increased mortality.

C.1.3 Risk assessment

Non-life and health (similar to non-life) underwriting risk

The non-life and health (similar to non-life) underwriting risk is made up of the following risk sub-modules:

- Premium risk
- Reserve risk
- Business risk

Non-life and health (similar to non-life) underwriting risk is measured based on a partial internal model. The model depicts the technical result for the next year and shows an entire distribution of possible realisations. The distributions and parameters used are derived from internal company data according to recognised actuarial methods.

Calculation of the non-life and health (similar to non-life) underwriting risk also includes unexpected losses from new business that is acquired within the next twelve months. However, there are no plans to offset any potential profit or loss from this new business in the economic balance sheet.

The following loss types are modelled in premium risk modelling:

- · Large and major damage claims
- Claims and natural catastrophes
- Basic losses

The risk of natural catastrophes is assessed for each threat: storm, earthquake, flood, hail, frost and snow pressure. Where available, models from external model providers are used. If necessary, the corresponding loss distributions are also determined from internal data.

The reserve risk represents the risk of a possible negative settlement of the loss reserves held. The simulation is based on a bootstrap approach, or for certain business areas also on a log-normal distribution, whereby the corresponding parameters are derived from claim triangles per business line.

The business risk covers other risks of the business process:

- Risk of fluctuation in premium sales (e.g. due to lapse or increased discounts)
- Risk of fluctuation in cost expenditure: commission expenses as well as costs of general administration (e.g. due to poor planning)

Here too, the corresponding distribution assumptions and parameters are derived from internal data.

For each simulation, the individual risk sub-modules are aggregated into an overall technical result using correlation assumptions that are also derived from internal data. The premium risk and the business risk are simulated together and cannot be shown separately.

Risk sub-module	Shock used
	Loss distributions for the individual loss types are parameterised from internal company data. Where available,
Premium risk	losses from natural catastrophes are modelled on the basis of data from external model providers. Measurement is
	done by business line or by threat.
Reserve risk	The fluctuation in benefits for the claims from the previous year is determined on the basis of claim triangles specific
Reserve risk	to the business line.
Business risk	The fluctuation parameters and distributions are determined on the basis of internal company data.

Table 22: Shocks used for each risk sub-module

Life underwriting risk

The solvency capital requirement for life underwriting risk and the risk mitigation from future profit participation are calculated based on the application of the risk factors and methods described in the chapter on the underwriting risk module in the 2016 Austrian Insurance Supervision Act Part 8 Section 1 in the module on underwriting risks. The solvency capital requirement for each risk sub-module is derived from the change in the best estimates for liabilities when applying shock scenarios. An example of the net asset value approach is shown in the following figure.

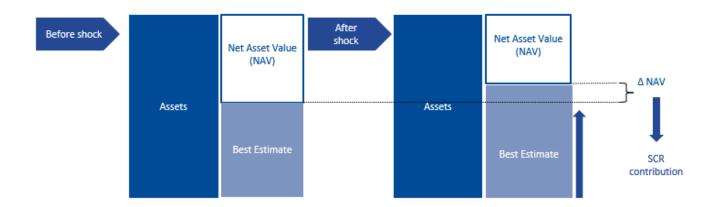


Figure 19: Presentation of the net asset value approach for underwriting risk

In the net asset value approach, the shocks presented in the table below are applied to each risk sub-module and the net asset value (also referred to as economic capital) is then determined on this basis.

The results of the risk sub-modules are aggregated for the purposes of determining the solvency capital requirement for the life underwriting risk using the correlation factors described in the Delegated Regulation (EU) 2015/35.

Only those scenarios that have the effect of increasing the best estimate are selected for the calculation of lapse risk (e.g. based on the assumption that lapse rates will fall or rise, or on the assumption of a mass lapse).

Health underwriting risk (similar to life technique)

When calculating the solvency capital requirement for the health underwriting risk, a distinction is made between the two types already mentioned as part of the definition:

- Health underwriting risk (similar to life technique)
- Health underwriting risk (similar to non-life technique)

The solvency capital requirement for health underwriting risk (similar to life technique) is calculated using the risk factors and methods that are described in the 2016 Austrian Insurance Supervision Act, Part 8 Section 1 in the "underwriting risk" submodule. The solvency capital requirement for each risk sub-module is derived from the change in the best estimates for guaranteed benefits when applying shock scenarios.

Only those scenarios that have the effect of increasing the best estimate are used in the calculation of lapse risk.

The results of the risk sub-modules are aggregated for the health underwriting risk (similar to life technique) using the correlation factors described in the Delegated Regulation (EU) 2015/35.

There are three stress scenarios calculated for the health insurance catastrophe risk. One scenario includes the large-scale accident risk, and a concentration risk also needs to be calculated for accidents; and then, finally, there is a pandemic scenario. The results of these three scenarios are correlated into an overall catastrophe risk.

Risk sub-module	Shock used
Mortality risk	Immediate and permanent increase of 15 per cent in the mortality rate
Longevity risk	Immediate and permanent fall of 20 per cent in the mortality rate
	A combination of the following immediate events:
Disability-morbidity risk	 Increase in medical payments by 5 per cent
	 Increase in the rate of inflation for medical payments by 1 per cent
	Three shocks are used:
Laws and the	 Immediate and permanent fall by 50 per cent in the lapse rate
Lapse risk	 Immediate and permanent rise by 50 per cent in the lapse rate
	 Mass lapse of 40 per cent of such contracts for which the technical provision would increase through the lapse
	A combination of the following immediate and permanent events:
Expense risk	– Increase in expenses by 10 per cent
·	 Increase in the expense inflation rate of 1 per cent
	Three shocks are calculated with specified factors for each risk and tariff group:
	 Large-scale casualty risk
Catastrophe risk	- Casualty concentration risk
	– Pandemic risk

Table 23: Shocks used for each risk sub-module

C.1.4 Risk concentration

In terms of underwriting risk, risk concentrations arise mainly for the non-life underwriting risk. These are outlined in this chapter.

Non-life underwriting risk

The risk concentration in non-life underwriting risk results from the fact that the UNIQA Group operates in various countries that neighbour one another. Uniform guidelines and standards are used to ensure that the local companies in the UNIQA Group have implemented comprehensive risk management processes and risk mitigation measures, and to reduce to a minimum the risks to which they are exposed. However, the total sum of the risks, which consists of a large number of local companies, must be considered at the UNIQA Group level. The risk of natural catastrophes represents the essential concentration risk, and relates in particular to the natural hazards of storms, hail, flooding and earthquakes. All these natural hazards have the potential to affect

a large geographical area. Any such natural hazard can affect multiple UNIQA companies at the same time due to the geographical concentration of the UNIQA Group in Central and Eastern Europe. One concrete example for such a scenario is a potential flood along the Danube, which could affect a large number of the UNIQA Group's local companies.

This type of catastrophe risk is measured by using models for natural catastrophes from various external providers and models developed internally since 2021 (storm). The same models are also used in the UNIQA Group's local companies in order to measure the precise impact of cross-border events. This means that an overall picture of the impact of catastrophes can be created at the level of the UNIQA Group.

Based on the results of these models, corresponding risk management measures are implemented. The most important risk mitigation measures are appropriate underwriting guidelines (e.g. no flood insurance sold for buildings in the so-called red zone), and adequate reinsurance protection purchased in order to cover any possible concentrations across the entire Group. This takes place primarily based on consideration of the period for covering potential natural catastrophes.

C.1.5 Risk mitigation

Non-life and health (similar to non-life) underwriting risk

Reinsurance is the essential risk-mitigation technique in terms of the non-life and health (similar to non-life) underwriting risk at the UNIQA Group. This is used in addition to the reduction in the volatility of profit or loss as a capital and risk control tool and as a replacement for risk capital. UNIQA Re AG serves as an internal reinsurance company for the UNIQA Group. UNIQA Re AG is responsible for coordinating and designing the internal and external reinsurance relations and plays a part in optimising the use of risk capital. Among other things, this structure allows risks to be balanced out and effective retrocession coverage to be acquired, and is therefore of central importance in terms of the UNIQA Group's risk strategy. Reinsurance protection is organised and acquired in order to manage the required risk capital.

Establishing and acquiring external reinsurance protection (retrocession) is very important in terms of reducing the required risk capital and balancing out the volatility of the UNIQA Group's technical result on a sustained basis. This is ensured by the requirement to implement an effectiveness analysis for reinsurance protection for each class or each contract.

The effectiveness of the risk mitigation mechanisms described for the non-life and health (similar to non-life) insurance is monitored within the framework of the partial internal model. Quantified measurement of the reinsurance protection takes place based on key figures, such as risk-weighted profitability (also known as return on risk adjusted capital or RoRAC) and economic value added (EVA), both before and after deduction of the reinsurance protection.

Increasing the profitability of the UNIQA Group's non-life portfolio forms part of the UNIQA 3.0 strategy and also contributes towards risk mitigation. UNIQA 3.0 sets out a long-term strategy until 2025 and focuses on the core business. A targeted, ongoing portfolio management process and consistent reviews of tariffs are essential components of this. The latter component is a crucial prerequisite for calculating and selling risk-adjusted premiums.

Life underwriting risk

Within the scope of life insurance, the essential risk-mitigation techniques involve the adjustment of future profit participation or corresponding premium adjustments, and taking out reinsurance, which all take place in compliance with the statutory and contractual structural conditions. These techniques are essential to the underlying risk models and include detailed disclosures and regulations, especially in relation to profit participation. Profitable new business supports the risk-bearing capacity of the existing portfolio in practice, with careful risk selection (e.g. health checks) and careful choice of the calculation principles when calculating premiums representing crucial cornerstones in terms of product design. By including premium adjustment clauses, the potential to reduce risk can be improved, especially in the risk and occupational disability portfolio.

The risk mitigation techniques can be divided into the following strategic categories:

- Management rules: determination of the profit participation is selected within the scope of the statutory provisions in such a
 way that permanent over-fulfilment of the minimum statutory contributions can be guaranteed. For the Austrian life insurance
 portfolio, in particular, this means maintaining buffers in the profit participation provision in order to retain adjustment options
 so as to be able to counteract unforeseeable loss scenarios.
- Profitability of new business: planned new products must pass profitability tests that demonstrate their sustainability and also define expectations of the risk profile.

- Ongoing portfolio management process: this process makes it possible to identify non-profitable segments along with potential measures for the purposes of responding to these non-profitable segments. A distinction is made here between the value of business in force and new business value.
- Use of reinsurance: organising and purchasing external reinsurance offers crucial benefits in terms of optimising and controlling the risk capital required. The amount of the risk transferred to UNIQA Re AG in Switzerland, and to external retrocessionaires, is determined in accordance with the planning for the solvency capital requirements defined within the scope of drawing up the risk strategy.
- The effectiveness of the risk mitigation mechanisms described for the life insurance business is monitored on an ongoing basis. A quantified measurement takes place using the key figures of embedded value and new business value/new business margin.

Health underwriting risk (similar to life technique)

As in life insurance, the main risk mitigation techniques in health insurance are the adjustment of future profit participation and/or corresponding adjustment to premiums. These adjustments are applied in accordance with statutory requirements and contractual terms and conditions. These techniques are essential to the underlying risk models and include detailed disclosures and regulations, especially in relation to profit participation. In this regard, conventional risk mitigation techniques are also relevant in practice. In terms of health insurance these include:

- Cautious determination of the discount rate at a level that can be earned over the long term
- A risk selection involving a targeted pre-selection of clients interested in health insurance products, e.g. through health checks
- Careful selection of the termination rate probabilities (death and lapse) in order to obtain adequate premiums for the benefits to be expected
- Consideration of premium adjustment clauses in different health insurance products so as to be able to adjust the premiums in line with changes in expected values in the event of a change in the calculation principles

Another significant component put in place by the UNIQA Group in addition to these traditional risk mitigation mechanisms is a continuous portfolio management process.

This process is implemented annually and involves ascertaining and measuring the need for tariff adjustments.

The effectiveness of the risk mitigation mechanisms for the health insurance business described is evaluated using comparisons of actuarial and actual benefits as well as contribution margin calculations.

The process also includes a quantitative approach using key figures such as embedded value, new business value and new business margin.

C.1.6 Stress and sensitivity analyses

A flat-rate change in lapse rates of 10 per cent is assumed for the underwriting risk of all business lines and the impact is determined on the technical provisions.

An increase in the lapse rates would lead to a reduction in the solvency ratio by -5 per cent to 241 per cent.

A reduction in the lapse rates would lead to a 3 per cent increase in the solvency ratio to 249 per cent.

For non-life underwriting risk and health underwriting risk (similar to non-life technique), the risk of an earthquake has been identified as the most significant sensitivity. An earthquake with an epicentre in Austria is assumed to recur every 250 years in this sensitivity analysis. Such an earthquake would lead to a reduction of the solvency ratio by –2 per cent to 244 per cent.

C.2 MARKET RISK

C.2.1 Description of the risk

In accordance with Section 179 of the 2016 Austrian Insurance Supervision Act, market risk measures the risk arising from fluctuations in the market prices of financial instruments that affect the value of assets and liabilities. UNIQA measures market

risk with an (approved) internal model. Market risk is divided into the following risk sub-modules as illustrated in the following table:

Market risk modules including change factors

Risk sub-module	Definition
Interest rate risk	Risk of a loss due to the fluctuation of the yield curve or the fluctuation of the implied
interest rate risk	interest rate volatilities
Equity risk	Risk of a loss due to the fluctuation of market prices for shares or funds without a review,
Equity risk	or due to fluctuations in implied equity volatilities
Property risk	Risk of a loss due to the fluctuation of real estate market prices
Credit spread risk	Risk of a loss due to the fluctuation of spread curves or the fluctuation of migration and
Credit spread risk	default probabilities
Exchange rate risk	Risk of a loss due to fluctuation of exchange rates

Table 24: Market risk modules including change factors

C.2.2 Risk exposure

Due to the fact that the personal insurance business stretches over so many years, the risk module of market risk represents the largest risk position. The greatest risks currently are the interest rate risk and equity risk. The aggregated capital requirement is lower than the sum of the requirements for the individual risk sub-modules, based on the fact that extreme shocks do not generally occur simultaneously for individual market risks (diversification).

Capital requirement for market risk

2022

In € million	In per cent
2.066	
1.064	30 %
965	27 %
176	5 %
652	19 %
413	12 %
251	7 %
-1.455	
	2.066 1.064 965 176 652 413 251

Table 25: Capital requirement for market risk

C.2.3 Risk assessment

The UNIQA Group calculates the market risk using the corresponding module from its partial internal model. Market risk is illustrated according to the projection of gains and losses due to stochastic fluctuations of the individual market risk drivers into the next year. Aggregated risk drivers are simulated using a calculated correlation matrix, whereby the historical time series of the individual market parameters and their correlations with one another are calculated from both external data sources and internal data. The impact on economic own funds is determined in each stochastic scenario. The corresponding risk figure shows the loss incurred in the event of a 200-year event, and is thus equal to the 99.5 per cent value-at-risk of the resulting stochastic distribution of the loss of own funds. In addition to the ratio for the total, diversified market risk, the following risk sub-modules are also illustrated:

- Interest rate risk
- Equity risk
- Property risk
- Credit spread risk
- Exchange rate risk
- Concentration risk

For a better understanding, the individual market risk sub-modules are briefly described below.

The capital requirement for interest-rate risk is determined by calculating the change in value for all assets and liabilities sensitive to interest rates based on a stochastic distribution of interest rate stress scenarios, as well as their impact on economic own funds. This distribution includes both scenarios that simulate a rise and scenarios that simulate a fall in interest rates. Furthermore, the interest rate risk sub-module contains stochastic fluctuations due to changes in underlying interest rate volatilities.

When calculating the capital requirement for the equity risk, all investments are subject to a shock by means of appropriate risk factor distributions of suitable equity or index prices. The equity risk sub-module also includes investments of own funds in affiliated companies of a strategic nature as well as the resulting effect of changes in implied equity volatilities.

The capital requirement for the property risk is calculated analogously using internal company data for property-specific risk drivers.

The capital requirement for the credit spread risk is calculated by aggregating the total sum of the capital requirements under stress scenarios for bonds and loans, securitisation positions and credit derivatives. The required distribution of economic own funds is determined using stochastic distributions of the corresponding spreads and the probabilities of default depending on the credit rating. Accordingly, the credit spread risk includes fluctuations in market value due to spreads, changes in the creditworthiness of issuers and the expected losses due to defaults.

The capital requirement for the exchange rate risk is calculated by subjecting all currency-sensitive positions on the asset and liability side to a shock according to stochastic simulation of the relevant exchange rates. As with all other risk sub-modules, the distribution of the exchange rate risk drivers includes both positive and negative shocks and the risk corresponds to the 99.5 per cent value-at-risk of the loss of economic own funds.

A more detailed description of the concentration risk is provided in the next section.

C.2.4 Risk concentration

As part of the market risk module of UNIQA's partial internal model, an estimate of the concentration risk is also carried out. The concentration of risk in market risk results from holding larger positions in debt securities of individual issuers or strongly interconnected groups of issuers. The potential default of one of these issuer(s) (or groups of issuers) results in a potentially larger individual loss than the probability of default averaged over many market participants.

The corresponding quantification is performed within the framework of the credit spread risk sub-module. The concentration risk is determined for this purpose by comparing two stochastic projections for spread-carrying securities. Firstly, the entire investment with a certain issuer (or group of issuers) is treated as a single security, and secondly, the individual securities are regarded as independent of each other. By considering the securities as independent value investments, a notional diversification between the securities would be included in the model.

For each of the two projection types, the credit spread risk is determined as described in the previous section. The concentration risk is measured by the difference between the risk calculated in the two projections.

C.2.5 Risk mitigation

The use of derivative financial instruments for the purposes of reducing the market risk is permissible and is implemented in order to reduce the following risks or in practice with the following financial instruments:

- Equity risk: exchange-traded futures on stock indexes
- Interest rate risk: exchange-traded futures on interest rate indexes for the currencies EUR and USD
- Exchange rate risk: non-exchange traded forwards

Derivatives can only be used if the base risk between the underlying security and the derivative used for risk mitigation purposes is low. A series of clearly defined conditions and requirements must be satisfied to ensure this is the case.

Other risk mitigation techniques include adjustments of future profit participation, which is carried out in compliance with legal and contractual framework conditions. Determination of the profit participation is selected within the scope of the statutory provisions in such a way that permanent over-fulfilment of the minimum statutory contributions can be guaranteed. For the Austrian life insurance portfolio, in particular, this means maintaining buffers in the profit participation provision in order to retain adjustment options so as to be able to counteract unforeseeable loss scenarios.

C.2.6 Stress and sensitivity analyses

The UNIQA Group carries out stress and sensitivity calculations annually in order to determine the impact of certain unfavourable events in the economic environment on the solvency capital requirement, own funds, and subsequently on the coverage ratio.

The following sensitivity calculations are carried out in relation to the economic environment:

Interest rate sensitivity

Interest is only subject to a shock within the liquid range of the yield curve (up to the last liquid point, LLP). After the LLP, the interest rates are extrapolated to the ultimate forward rate (UFR) with a convergence rate that remains the same. The UFR corresponds with the value that maps the interest rate development over the last decades, although it is supplemented by forecasts in the economic development of the eurozone.

There are three sensitivities that concentrate on interest rates:

- a parallel shift in the yield curve by +50 basis points up to the LLP followed by extrapolation at the UFR;
- a parallel shift in the yield curve by -50 basis points up to the LLP followed by extrapolation at the UFR;
- Use of interest rates that converge against a UFR reduced by 50 basis points.

Equity sensitivity

For equity sensitivity, a general decline in fair values of 25 per cent is assumed for the entire equity portfolio. The amount of the assumed market value losses is at a level that is standard for the sector.

Foreign exchange sensitivity

For foreign currency positions, an exchange rate change of +10 per cent or -10 per cent is assumed for all currencies. There are no exceptions for currencies that are pegged to the euro. These foreign exchange shocks are applied to:

- · All financial instruments with an underlying foreign currency exchange rate
- All securities that are quoted in a currency other than the portfolio currency

Spread sensitivity

To calculate the credit spread sensitivity, a widening of the spread by 50 basis points is assumed separately for government bonds and corporate bonds. Spreads are widened irrespective of the underlying rating.

Results

The following table provides an overview of the changes to the solvency ratio as a result of the shocks defined for the individual sensitivity calculations.

Results of the sensitivity calculation

In per cent Change Own funds SCR **SCR** ratio (percentage points) Basic scenario 5.607 2.284 246 % Key sensitivities: Interest rate sensitivity 5.650 2.195 257 % 11 % Parallel shift in interest rate of -50 bps (up to last liquid point) Parallel shift in interest rate of -50 bps (up to last liquid point) 5.525 2.364 234 % 12 % Decrease in ultimate forward rate (UFR) of 50 bps 5,417 2.343 231 % -15 % **Equity sensitivity** Fall in the fair value by 25 per cent 5.488 2.241 245 % -1 % Foreign exchange sensitivity 7 % Foreign currency shock of +10 per cent 5.776 2.284 253 % Foreign currency shock of -10 per cent 5.423 2.284 237 % -9 % Spread sensitivity Widening in credit spread for corporate bonds of 50 bps 5.505 2.272 242 % -4 % 2.311 235 % -11 % Widening in credit spread for government bonds of 50 bps 5.424

Table 26: Results of the sensitivity calculation

C.3 CREDIT RISK/DEFAULT RISK

C.3.1 Description of the risk

In accordance with Section 179(5) of the 2016 Austrian Insurance Supervision Act, the credit or default risk takes account of potential losses generated from an unexpected default or deterioration in the credit rating of counterparties and debtors of insurance and reinsurance undertakings during the next twelve months. The credit risk/default risk covers risk-mitigating contracts such as reinsurance agreements, securitisations and derivatives, as well as receivables from brokers and all other credit risks that are not covered by the sub-module for the spread risk. It accounts for the accessory collateral held by or for the insurance or reinsurance undertaking and the risks associated with this. The credit risk/default risk accounts for the entire risk exposure stemming from any potential counterparty default of the relevant insurance or reinsurance company in relation to all of its counterparties, irrespective of the legal form of its contractual obligations towards this company.

The credit or default risk is made up of the following two types:

- Type 1 risk exposure: these risk exposures normally feature low levels of diversification and relate to counterparties that
 have a high probability of being assessed using a rating. This normally includes among other things the following: reinsurance contracts, derivatives, securitisations, bank balances, other risk-mitigating contracts, letters of credit, guarantees and
 products with external guarantors.
- Type 2 risk exposure: this type usually includes all exposures not already classified as Type 1 and not covered by the spread
 risk sub-module. They are normally highly diversified and have no rating. This includes in particular receivables from brokers,
 receivables from policyholders, loans on policies, letters of credit, guarantees and mortgages.

C.3.2 Risk exposure

Credit risk or default risk accounts for 5 per cent of the UNIQA Group's BSCR (including the adjustment for the loss-absorbing capacity of free surpluses).

Capital requirement for Type 1 and Type 2 credit and default risk

In € million	
SCR, Type 1 and Type 2 credit and default risk	154
Total Type 1 credit and default risk	91
Total Type 2 credit and default risk	74
Diversification	-10

Table 27: Type 1 and Type 2 credit and default risk

0

2022

The table above shows the composition of the credit or default risk at 31 December 2022. A distinction is made between Type 1 and Type 2 risk exposure.

Type 1 risk exposure is the more significant component with a share of around 55 per cent of overall default risk (excluding diversification). The solvency capital requirement for Type 1 results mainly from bank deposits, deposits with cedants, reinsurance agreements and derivatives.

Type 2 risk exposures represent the remaining 45 per cent of the overall default risk (excluding diversification). The receivables from brokers and policyholders are the greatest risk drivers for this. Mortgages are also included in the solvency capital requirement for the counterparty default risk for Type 2.

C.3.3 Risk assessment

The solvency capital requirement for credit and default risk is calculated using the risk factors and methods described in the Delegated Regulations (EU) 2015/35 and 2019/981 in the chapter on the counterparty default risk module.

The capital requirement for both types of credit and counterparty default risk is determined based on the so-called loss given default (LGD). Under predefined circumstances, liabilities to counterparties to be offset in the event of counterparty default result in a reduction of the LGD. There are clear regulations for calculating the LGD in accordance with the type of exposure. Solvency II also provides clear regulations regarding the extent to which risk-mitigating effects can be used.

C.3.4 Risk concentration

The risk of potential concentrations arises from the transfer of reinsurance businesses to only a few reinsurers. This can have a material impact on the UNIQA Group's earnings in the event that an individual reinsurer is delayed or defaults with payment. This risk is managed in the UNIQA Group using an internal reinsurance undertaking to which the business units transfer their business and which is responsible for selecting external reinsurance parties. UNIQA Re AG has set out reinsurance standards for this purpose that govern the process for selecting the counterparties precisely and that avoid these types of external concentrations (e.g. there is a stipulation that an individual reinsurer can only hold a maximum of 20 per cent of the contract, and that each reinsurer must have an "A" rating as a minimum in order to be selected).

Another potential source of concentration within credit/default risk arises from bank deposits. For this reason, maximum investment volumes are specified for individual credit institutions taking into account any existing ratings (if available) and financial credit rating criteria. The greatest investment volumes (listed in decreasing amount) were reported for the following banks as at the relevant reporting date: Raiffeisen Bank International AG, Erste Group Bank AG, Genstar Capital L.P. and Commerzbank AG.

No material concentrations of risk exist for these areas due to the comparatively low absolute volume of off-market derivative transactions, mortgage loans and other relevant exposure.

C.3.5 Risk mitigation

The UNIQA Group has defined the following measures aimed at minimising the credit/default risk:

- Limits
- Minimum ratings
- Official warning processes

Limits for bank deposits are defined for each country in order to avoid concentrations related to the credit or default risk. These limits are monitored based on a two-week cycle.

Minimum ratings have been defined for external reinsurers, with upper limits defined for the exposure stated per reinsurer. Clear processes for official warnings have been implemented aimed at keeping arrears from insurance brokers and policyholders to the lowest level possible. These are reviewed regularly using precise measurement options.

C.3.6 Stress and sensitivity analyses

No separate stress or sensitivity analyses have been carried out due to the minor significance of the credit or default risk for the risk profile.

C.4 LIQUIDITY RISK

C.4.1 Description of the risk

The UNIQA Group distinguishes between two categories of liquidity risk: market liquidity risk and refinancing risk. Market liquidity risk exists when assets cannot be sold quickly enough, or will only be sold at a lower price than expected as a result of the market's low absorption capacity. Refinancing risk arises when an insurance company is unable to procure liquid funds – or can only do this at excessive costs – when these liquid funds are required urgently in order to meet its financial obligations.

C.4.2 Risk exposure

The liquidity requirements in the individual insurance companies of the UNIQA Group differ fundamentally by insurance lines. While there are generally net inflows (incoming premiums exceed costs and benefits) in health insurance and therefore no significant liquid funds are required in the short to medium term, the insurance pay-out requirements in life insurance are determined in particular by year-round maturities in the standard scenario. The UNIQA Group has defined a risk scenario for life insurance of a 50 per cent increase in redemption benefits as a result of a loss of reputation and a simultaneous 50 per cent decline in premium income.

In the property insurance line, natural catastrophes or a significant increase in large-scale or basic losses can lead to an increased need for insurance benefits. The risk scenario relevant for determining the liquidity risk in the area of property insurance is defined individually for each Group company and consists of the natural catastrophe scenario (storm, earthquake, flood or hail) with a probability of occurrence of 0.5 per cent that has the most adverse effect on the Group company concerned.

The following table depicts the anticipated profit calculated from future premiums as required by Article 295 of Delegated Regulation (EU) 2015/35. The values presented account for the probability of occurrence, the extent of the damage, and also take into account those risks that are categorised as material and immaterial.

Expected profits included in future premiums (EPIFP)

Expected profits included in future premiums (EPIFP)	2022
Expected profits included in future premiums (EPIFP)	4.538
of which non-life	549
of which in life insurance	3.989

Table 28: Expected profits included in future premiums (EPIFP)

The expected profits from life insurance also include the premiums from health insurance similar to life technique. Derivation of the expected profits from future premiums for these contracts is based on net liabilities (premiums, benefits and costs) from the calculation for the technical provisions. The cash value of the profits is determined from the ratio of the future expected premiums to the associated expected costs and benefits. Significant premiums in life insurance come from the health insurance business and from endowment insurance.

C.4.3 Risk assessment and risk mitigation

Various measures can be taken if a shortage of liquid funds is identified in one or more Group companies as part of liquidity planning and control. In practice, this problem was mostly handled through intra-Group financing. In addition, there is the possibility of taking out a bank loan or, in the event of a medium to long-term shortage of liquid funds for UNIQA Insurance Group AG, financing on the capital market. This would expose the company to refinancing risk. However, due to the high credit rating of UNIQA Insurance Group AG (S&P Rating: A- with negative outlook, as at 31 December 2022), this risk is considered low at the present time.

Depending on the Group company concerned, in the event of a need for liquid funds there is also the option of meeting this requirement by selling securities and thereby exposing itself to market liquidity risk. This in turn depends on the investment portfolio of the Group company concerned, but it is considered low for the largest Group company, UNIQA Österreich Versicherungen AG, due to historical empirical values and the availability of a considerable volume of highly liquid securities.

In order to ensure that the UNIQA Group can meet its payment obligations and has sufficient liquid funds, ongoing liquidity planning and controls take place at the local level in the operating companies. The aggregated reporting on this is submitted to the Management Board of UNIQA Insurance Group AG on a quarterly basis.

In addition to the liquidity plans, a minimum amount of cash reserves that must be available on a daily basis is defined for the main UNIQA Group companies to cover payment obligations that fall due within the next twelve months. In order to monitor the availability of sufficient liquid funds and to limit the market liquidity risk, compliance with a minimum liquidity ratio is also regularly checked for significant Group units in the event of a stress scenario.

For long-term payment obligations from life insurance, an effort is also made to coordinate the maturities of investments as part of the process of managing asset liability. Compliance with this approach is ensured with a regular and consistent monitoring system.

C.4.4 Stress and sensitivity analyses

Due to the ongoing monitoring of the liquidity requirement and the associated assessment of liquidity risk as low, no separate stress or sensitivity analyses have been carried out.

C.5 OPERATIONAL RISK

C.5.1 Description of the risk

In accordance with Section 177(3) of the 2016 Austrian Insurance Supervision Act, operational risk comprises those risks not already included in the risk modules referred to above. Risk assessment details are set out in the next chapter. Generally, operational risk is defined as the risk of loss caused by inadequacies or failures in internal processes, employees or systems, or by external events. Operational risk does not include reputational or strategic risk, as defined in Section 175(4) of the 2016 Austrian Insurance Supervision Act.

C.5.2 Risk exposure

The operational risk is quantified based on the standard formula and amounted to €220 million at 31 December 2022.

Capital requirement for operational risk

to Continue

2022

Operational risk 220

Table 29: Solvency capital requirement for the operational risk

The operational risk within the UNIQA Group is also determined qualitatively through expert estimates.

The greatest operational risk exposure is in regards to

- Litigation risk
- Personnel risks (staff shortages and dependency on holders of knowledge and expertise)
- IT risks (particularly IT security and the high complexity of the IT landscape, along with the risk of business interruptions)
- Miscellaneous project risks

C.5.3 Risk assessment

The operational risk is calculated quantitatively with a factor-based approach in accordance with the standard formula as described in the Solvency II Framework Directive and the 2016 Austrian Insurance Supervision Act.

The operational risk is measured regularly using qualitative criteria in risk assessments based on interviews with experts. A catalogue of threats includes potential risk scenarios which can be assessed based on the probability of occurrence and level of risk. The risk-bearing capacity or economic own funds represent the classification basis for this.

C.5.4 Risk concentration

Measurements of risk concentrations in the operational risk for the UNIQA Group are carried out on a regular basis and relate, for example, to dependencies on sales channels, essential customers or key staff. Corresponding measures are implemented in accordance with the result of the measurement (risk acceptance, risk minimisation or similar factors). There are no substantial risk concentrations in this respect for the UNIQA Group.

C.5.5 Risk mitigation

Defining the measures that mitigate risk is a crucial step in the risk management processes for operational risks. The risk preference for taking operational risks is categorised as "medium" in the risk strategy of the UNIQA Group. The classification is based on the current activities in the area of strategic initiatives, in particular initiatives relating to the modernisation of IT and the improvement of process efficiency.

The most significant risk mitigation measures for operational risk are:

- Implementation and maintenance of a comprehensive internal control system
- Process optimisation and maintenance
- Continuous education and training for employees
- Preparation of emergency plans

The specific measures defined for reducing risk are constantly monitored.

C.5.6 Stress and sensitivity analyses

No separate stress or sensitivity analyses have been carried out due to the minor significance of the operational risks for the risk profile.

C.6 OTHER MATERIAL RISKS

Risk management processes are also defined for reputational, contagion and strategic risks in addition to the risk categories described above.

Reputational risk describes the risk of loss that arises because of possible damage to the company's reputation, because of deterioration in prestige, or because of a negative overall impression caused by negative perception by customers, business partner, shareholders or supervisory agencies. A possible impact on the reputation of the company is taken into account in addition to the financial, operational and regulatory dimensions, when evaluating all operational risk factors.

The strategic risk refers to the risk that results from management decisions or insufficient implementation of management decisions that may influence current or future income or solvency. This includes the risk that arises from management decisions that are inadequate because they ignore a changed business environment.

Strategic risks are identified, assessed and reported in a process similar to the operational risks.

Risk Management then analyses whether the observed risk may occur in the Group or in another unit, and whether the danger of "contagion" within the Group is possible (contagion risk).

The contagion risk includes the possibility that any negative effects that arise in a company within the UNIQA Group could also widen to affect other companies. There is no standardised approach for handling the contagion risk since this risk can have various sources. Establishing an understanding of the correlations between the different types of risk is essential in particular for the purposes of identifying any potential contagion risk.

Sustainability risks are defined as risks related to the sustainability factors of environment, social/employee and governance (ESG). As they are considered to be part of the existing categories of risk, the identification, assessment and reporting of these risks takes place within the regular risk management processes.

C.7 ANY OTHER INFORMATION

C.7.1 Risk concentration

Aside from identification and measurement of risks in the local companies of the UNIQA Group, an additional assessment also takes place at the UNIQA Group level. The aim of this is to identify significant concentrations of risk that are not identifiable at the level of the local companies but which could become material at the level of the UNIQA Group as a whole. The following risk concentrations are considered in this chapter:

- Individual counterparties
- Groups of individual but affiliated counterparties (e.g. companies within the same group)
- Specific geographical areas or sectors
- Natural catastrophes

Following a decision by the FMA, a risk is considered material if it accounts for more than 10 per cent of the solvency capital requirement of the UNIQA Group. The final calculation of solvency capital at the end of the year is used to determine the threshold value.

The most important exposures from the balance sheet are regularly checked to make sure they do not exceed the materiality threshold. In the process, the following categories are analysed and monitored:

- Bonds
- Equity
- · Assets from reinsurance
- Other assets
- Liabilities from insurance
- · Liabilities from bonds
- · Liabilities from debts
- Other liabilities
- Contingent assets
- Contingent liabilities

Individual counterparties/groups of individual but affiliated counterparties

Risk concentrations in the asset portfolio are reviewed in accordance with the partial internal model (see Chapter C.2.4 for further details).

No material risk concentrations were identified in the other exposure categories at the end of 2022.

Specific geographical areas or sectors

The following table represents a breakdown of assets by branch of economic activity (NACE classification). This shows that the UNIQA Group's assets are primarily composed of publicly issued debt securities (e.g. government bonds, bonds from regional governments).

Exposure by NACE code

exposure by NACE code	2022
In per cent	2022
General public administration activities	24,12 %
Other monetary intermediation	20,81 %
Fund management activities	20,70 %
Renting and operating of own or leased real estate	13,72 %
Extra-territorial organisations and bodies	2,89 %
Civil engineering	2,47 %
Other activities related to financial services	1,64 %
Other financial service activities, except insurance and pension funding n.e.c.	1,50 %
Total	12,16 %
Total	100,00 %

Table 30: Exposure by NACE code

The following table provides an overview of the geographical distribution of the assets.

Exposure by country	2022
In per cent	2022
Austria	23,55 %
Luxembourg	8,24 %
Poland	5,82 %
France	5,72 %
Czech Republic	5,43 %
Germany	4,22 %
Canada	3,83 %
Netherlands	3,74 %
Ireland	3,18 %
Belgium	2,66 %
United States of America	2,44 %
Spain	1,84 %
United Kingdom of Great Britain and Northern Ireland	1,36 %
Hungary	1,36 %
Italy	1,34 %
Romania	1,20 %
Slovakia	1,10 %
Russia	0,92 %
Finland	0,71 %
Slovenia	0,66 %
Total	20,70 %
Total	100,00 %

Table 31: Exposure by country

Natural catastrophes

UNIQA Group's portfolio does not include any catastrophe-related bonds (CAT bonds). At year-end 2022, there were also no concentrations of natural catastrophe risks within insurance liabilities.

C.7.2 Risk mitigation from deferred tax

The use of deferred tax is a general risk mitigation technique that can be applied to all risk categories and business lines. It is taken into account in the calculation for the UNIQA Group's solvency capital requirements, as well as that of the business units.

Deferred tax is defined in Chapter D.1 Assets. When deferred tax is used as a risk mitigation technique, it is assumed – in the event that an extreme scenario occurs that reduces the value of the relevant asset (or increases the value of the liability) – that part of the impact can be absorbed because any potential existing and stated deferred tax liability will no longer be due following occurrence of the scenario. This reduces the overall influence of the scenario.

D Measurement for solvency purposes

The methods stated in the Framework Directive and Implementing Regulation are applied for the derivation of the solvency balance sheet. They are based on the going-concern principle as well as on individual assessment. The International Financial Reporting Standards (IFRSs) form the framework for recognition and measurement in the solvency balance sheet. In accordance with Article 75 of the Solvency II Framework Directive, assets and liabilities are measured at the amount for which they could be exchanged between knowledgeable willing parties in an arm's length transaction. If there are no fair values available for this purpose, then mark-to-market values must be assessed in line with the fair value hierarchy under Solvency II, or if these values are not available, then the mark-to-model measurement can be used for the measurement.

The deviations from the fair value permitted in accordance with IFRSs are not permissible under Solvency II. If individual balance sheet items are immaterial, the IFRS value deviating from the fair value is transferred to the solvency balance sheet and thus no remeasurement is made in accordance with Solvency II.

The relevant IFRS balance sheet forms the basis for creating the solvency balance sheet internally within UNIQA. The principles, methods and main assumptions used at Group level for the measurement of assets, technical provisions and other liabilities are consistent with those that are used in the subsidiaries and that comply with the Solvency II calculation principles.

The numbers in the subsequent tables and figures in this report are presented in € million, therefore there may be rounding differences.

Foreign currency translation

The following exchange rates of the European Central Bank are used for the remeasurement of solvency balance sheet items denominated in foreign currencies for the reporting period:

EUR closing rates	Code	2022
Albanian lek	ALL	114,60
Bosnia and Herzegovina convertible mark	BAM	1,96
Bulgarian lev	BGN	1,96
Swiss franc	CHF	0,98
Czech koruna	CZK	24,12
Euro	EUR	1,00
Croatian kuna	HRK	7,53
Hungarian forint	HUF	400,87
Macedonian denar	MKD	61,54
Polish zloty	PLN	4,68
Romanian leu	RON	4,95
Serbian dinar	RSD	117,33
Russian rouble	RUB	76,08
Ukrainian hryvnia	UAH	39,51
US dollar	USD	1,07

Table 32: Foreign currency exchange rates

D.1 ASSETS

The following table shows a comparison between the determination of the total assets in accordance with Solvency II and with IFRSs at the reporting point at 31 December 2022.

Ass In € mi	ets at the reporting date of 31 December	Solvency II	IFRS Rem	easurement
1	Goodwill	0	358	-358
2	Deferred acquisition costs	0	1.204	-1.204
3	Intangible assets	0	666	-666
4	Deferred tax assets	84	163	-78
5	Pension benefit surplus	0	0	0
6	Property, plant and equipment held for own use	533	339	194
7	Investments (other than assets held for index-linked and unit-linked contracts)	19.845	18.188	1.657
7.1	Property (other than for own use)	2.948	1.300	1.649
7.2	Shares in affiliated companies including equity investments	919	778	141
7.3	Equities	368	378	-11
	Equities – listed	143	153	-10
	Equities – unlisted	225	225	0
7.4	Bonds	11.612	12.446	-834
	Government bonds	7.233	7.906	-673
	Corporate bonds	4.146	4.512	-367
	Structured notes	234	28	206
	Collateralised securities	0	0	0
7.5	Undertakings for collective investment	3.609	2.816	793
7.6	Derivatives	15	27	-13
7.7	Deposits other than cash equivalents	375	443	-67
7.8	Other investments	0	0	0
7.9	Assets held for index-linked and unit-linked contracts	4.064	4.071	-7
8	Loans and mortgages	105	122	-17
8.1	Loans on policies	11	10	1
8.2	Loans and mortgages to individuals	5	0	5
8.3	Other loans and mortgages	89	113	-24
9	Recoverables from reinsurance contracts	498	579	-82
9.1	Non-life insurance and health insurance similar to non-life	370	471	-100
	Non-life insurance excluding health insurance	369	471	-102
	Health insurance similar to non-life	1	0	1
9.2	Life insurance and health insurance similar to life, excluding health insurance and index-linked and unit- linked insurance	127	108	19
	Health insurance similar to life	0	3	-3
	Life insurance, excluding health and index-linked and unit-linked insurance	127	105	22
9.3	Life insurance, index-linked and unit-linked	0	0	0
10	Deposits with cedants	8	8	0
11	Insurance and intermediaries receivables	231	367	-136
12	Reinsurance receivables	136	139	-3
13	Receivables (trade, not insurance)	283	1.261	-977
14	Treasury shares (held directly)	14	11	3
15	Amounts due in respect of own funds items or initial funds called up but not yet paid in	0	0	0
16	Cash and cash equivalents	654	668	-14
17	Any other assets, not shown elsewhere	63	70	-7
Total	assets	26.519	28.213	-1.694

Table 33: Assets in accordance with Solvency II

The following categories of assets are not asset components of the UNIQA Group at 31 December 2022 and therefore have not been subject to comments:

- 5. Pension benefit surplus
- 7.8 Other investments
- 9.3 Recoverables from reinsurance contracts (life insurance, index-linked and unit-linked)
- 15. Amounts due in respect of own funds items or initial funds called up but not yet paid in

2022 / UNIQA GROUP 71

A separate description for each class of assets is provided below of the principles, methods and main assumptions upon which the measurement is based for solvency purposes, with a quantitative and qualitative explanation of the material differences with the measurement according to IFRSs in the annual financial statements.

1. Goodwill

In € million	Solvency II	IFRS	Remeasurement
Goodwill	0	358	-358

Table 34: Goodwill

Goodwill arises upon acquisition of subsidiaries and represents the surplus of the consideration transferred for acquisition of the company above the fair value of UNIQA's share in the identifiable assets acquired, the liabilities assumed, contingent liabilities and all non-controlling shares in the acquired company at the time of the acquisition. Under IFRSs, this goodwill is measured at cost less accumulated impairment losses.

Under Solvency II, goodwill is measured at zero, thereby differing from statements according to IFRSs.

2. Deferred acquisition costs

In € million	Solvency II	IFRS	Remeasurement
Deferred acquisition costs	0	1.204	-1.204

Table 35: Deferred acquisition costs

Deferred acquisition costs comprise costs that exist especially upon the conclusion of the policy from the underwritten insurance risks and the sale of insurance contracts.

Deferred acquisition costs are accounted for in accordance with IFRS 4 in conjunction with US GAAP. In the case of property and casualty insurance contracts, costs directly attributable to the acquisition are deferred and distributed over the expected contract term or according to the unearned premiums. In life insurance, the deferred acquisition costs are amortised in line with the pattern of expected gross profits or margins. The acquisition costs for long-term health insurance are amortised on the basis of the proportion of premiums earned to the present value of future expected premiums.

Under Solvency II, the deferred acquisition costs are measured at zero, which explains the difference in value.

3. Intangible assets

In € million	Solvency II	IFRS	Remeasurement
Intangible assets	0	666	-666

Table 36: Intangible assets

Intangible assets comprise the value of business in force from insurance contracts and other intangible assets.

Intangible assets are amortised in accordance with their useful lives over a defined period.

The values of life, property and casualty insurance policies relate to expected future margins from purchased operations and are recognised in the IFRS consolidated financial statements at the fair value at the acquisition date. The value of business in force in life insurance is amortised in accordance with the progression of the estimated gross margins.

No values of business in force are assessed under Solvency II, meaning that the value that arises for the item "Intangible assets" is zero.

Other intangible assets include both purchased and internally generated software, which is amortised on a straight-line basis in the IFRS consolidated financial statements over its useful life of 2 to 20 years. Intangible assets from both purchased and internally generated software can be recognised for Solvency II purposes provided that they can be sold separately and the fair values can be reliably determined. Accordingly, under Solvency II, no intangible assets are recognised.

No usage rights are recognised for leased intangible assets.

4. Deferred tax assets

In € million	Solvency II	IFRS	Remeasurement
Deferred tax assets	84	163	-78

Table 37: Deferred tax assets

Differences between the Solvency II and IFRS values arise through the different reference values used to recognise deferred tax assets. Deferred tax assets are recognised in the solvency balance sheet in respect of differences in carrying amounts between the tax base and the solvency balance sheet. By contrast, deferred tax assets in the IFRS consolidated financial statements are recognised based on the different measurements between the tax balance sheet and the IFRS consolidated financial statements. If the difference between IFRS or solvency financial statements and the tax base means that the tax expense is too high in relation to the reference figures, and the excess tax expense will reverse in subsequent financial years, an asset must be recognised in accordance with IAS 12 for future tax refund.

It should be noted that an overall netting approach is required in relation to the recognition of deferred tax if there are tax assets and liabilities due from/to the same tax authority and these assets and liabilities can be offset. All temporary differences that meet the relevant criteria and are expected to reverse in subsequent financial years must therefore be included and netted in the calculation of deferred tax. This then results in either a net deferred tax asset or a net deferred tax liability. This overall approach is not affected by differing maturities.

A deferred tax asset is recognised for unused tax losses, for unused tax credits and for deductible temporary differences to the extent that it is probable that future taxable profit or deferred tax liabilities will be available for offsetting in the future.

An assessment of the ability to recover deferred tax assets requires an estimate of the amount of future taxable profits, or an estimate of the amount of deferred tax liabilities, to be offset. The amount and type of these taxable earnings, the periods in which they are incurred, and the available tax planning measures are all taken into account in budget calculations.

Offsetting the deferred tax assets with the deferred tax liabilities results in a surplus on the assets side in accordance with the Austrian Commercial Code. For an explanation of the origins of the UNIQA Group's deferred taxes, we therefore refer to Chapter D.3, Deferred tax liabilities.

6. Property, plant and equipment held for own use

In € million	Solvency II	IFRS	Remeasurement
Property, plant and equipment held for own use	533	339	194

Table 38: Property, plant and equipment held for own use

For the IFRS consolidated financial statements, property, plant and equipment held for own use is measured according to the cost model in accordance with IAS 16, meaning that there is a remeasurement for the solvency balance sheet.

The values of the properties for own use for Solvency II purposes are determined using expert reports prepared by independent experts. These expert reports are prepared based on the income approach. It requires making assumptions about the future, principally concerning the discount rate, the exit yield, the expected utilisation (vacancy rate), the development of future rental charges and the condition of the land and buildings. Property value, location, usable area and usage category for the property are also taken into account.

Since the cost model does not take into account the increased value of land and buildings, this model significantly underestimates the fair value in many cases and that explains the high remeasurement in comparison with IFRSs.

For considerations of materiality, the usage rights of the leases shown in the solvency balance sheet have not been revalued. A description of the measurement method applied can be found in Chapter A.4.

7. Investments (other than assets held for index-linked and unit-linked contracts)

The measurement approaches and differences for the investments of the UNIQA Group are explained in detail in the following chapters.

2022 / UNIQA GROUP 73

7.1. Property (other than for own use)

In € million	Solvency II	IFRS	Remeasurement
Property (other than for own use)	2.948	1.300	1.649

Table 39: Property (other than for own use)

Property (other than for own use) includes investment property, land and building including buildings on third-party land held as long-term investments to generate rental income and/or for the purpose of capital appreciation. Under IFRSs, these are measured upon acquisition at cost. Subsequent measurement follows the cost model in accordance with IAS 40.56 in conjunction with IAS 16.

The values of the investment properties for Solvency II purposes are determined using expert reports prepared by independent experts. These expert reports are prepared based on the income approach. It requires making assumptions about the future, principally concerning the discount rate, the exit yield, the expected utilisation (vacancy rate), the development of future rental charges and the condition of the land and buildings. Property value, location, usable area and usage category for the property are also taken into account.

Since the cost model does not take into account the increased value of land and buildings, this model significantly underestimates the fair value in many cases and that explains the high remeasurement in comparison with IFRSs.

7.2 Shares in affiliated companies, including equity investments

In € million	Solvency II	IFRS	Remeasurement
Shares in affiliated companies including equity investments	919	778	141

Table 40: Shares in affiliated companies, including equity investments

Shares in affiliated companies, which are not included as consolidated in the Solvency II fully consolidated balance sheet in accordance with Article 335 of the Delegated Regulation (EU) 2015/35, are measured in accordance with the regulations under Article 13.

This category includes companies over which the Group exercises a substantial influence or that are involved in the joint control of a company in which investments are held. In agreement with IFRSs, these assets are recognised using the equity method accounting. They are initially recognised at acquisition cost, which also includes transaction costs. After the initial recognition, the consolidated financial statements include the Group's share in the total comprehensive income of the financial investments recognised using the equity method until the date the significant influence or joint control ends. Under Solvency II, these companies are measured in accordance with the measurement hierarchy pursuant to Article 13 of the Delegated Regulation (EU) 2015/35. Accordingly, the shares in STRABAG SE are measured at the current fair value of the equities, whereas the net asset value (NAV) is calculated in accordance with the adjusted equity method.

UNIQA also has 23 equity investments that are not included in the basis of consolidation on materiality grounds according to IFRSs, and these are measured at amortised cost. All of these companies represent service companies and their measurement corresponds to the IFRS value in accordance with Solvency II as per Article 13(1)(c) of the Delegated Regulation (EU) 2015/35.

By way of derogation from the IFRS basis of consolidation, the companies UNIQA Capital Markets GmbH, UNIQA Towarzystwo Funduszy Inwestycyjnych Spółka Akcyna, UNIQA Powszechne Towarzystwo Emerytalne S.A., UNIQA penzijní společnost a.s., UNIQA investiční společnost a.s., UNIQA d.d.s. a.s. and UNIQA d.s.s. a.s. are not fully consolidated but are included in the solvency balance sheet with a pro-rata investment value. The calculation is in accordance with the sectoral regulations in accordance with Article 335(1)(e) of the Delegated Regulation (EU) 2015/35.

7.3 Equities

In € million	Solvency II	IFRS	Remeasurement
Equities	368	378	-11
Equities – listed	143	153	-10
Equities – unlisted	225	225	0

Table 41: Fauities

The UNIQA Group ascertains fair values in accordance with IFRS 13 for the reporting data for the IFRS consolidated financial statements. As there was a price listed on an active market at the observation date, these equities were measured at the unchanged stock exchange or market price (mark-to-market). The fair values ascertained correspond with the economic value in accordance with Solvency II and can therefore be used in the solvency balance sheet. The remeasurement of listed equities is due to the different reporting – mainly from treasury shares. The fair values used for the unlisted shares are from the IFRS consolidated financial statements.

7.4 Bonds

In € million	Solvency II	IFRS	Remeasurement
Bonds	11.612	12.446	-834
Government bonds	7.233	7.906	-673
Corporate bonds	4.146	4.512	-367
Structured notes	234	28	206
Collateralised securities	0	0	0

Table 42: Bonds

In the UNIQA Group, bonds are allocated to the following categories in accordance with IAS 39:

"available for sale", "at fair value through profit or loss" and "loans and receivables". In the event of a measurement at "available for sale" and "at fair value through profit or loss", the fair values ascertained correspond with the economic value in accordance with Solvency II and can be used in the solvency balance sheet. The bonds stated in the "loans and receivables" category are reassessed at fair value for the economic balance sheet. Further variances arise from reporting bonds differently in special funds subject to mandatory consolidation. Only the bonds held directly by the UNIQA Group are reported in this item in Solvency II, whereas a look-through approach is applied for IFRSs.

The UNIQA Group ascertains fair values in accordance with IFRS 13 for the IFRS consolidated financial statements. Any bonds for which there was a price listed on an active market at the observation date were measured at the unchanged stock exchange or market price (mark-to-market). If there are no prices available from an active market, then the economic value is derived from comparable assets, with due regard to any adjustment required to specific parameters (marking-to-market). If no marking-to-market measurement was possible, alternative measurement methods were used in order to ascertain the value (mark-to-model). The mark-to-model techniques used are described in brief below.

Measurement of non-liquid fixed interest rate bonds

Non-liquid fixed interest rate bonds or other fixed-income securities for which the company is unable to determine reliable fair values are measured using the method described below.

The first step involves identification of those securities for which no reliable fair value can be determined. The credit spread is then ascertained as follows for each security: if there is a CDS curve available for the relevant issuer, then this is used. If there is no CDS curve available, then a bond curve is used based on liquid bonds from the same issuer. If there are no liquid bonds available from this same issuer, then liquid bonds from similar issuers or spread curves for the same sector (e.g. banks, insurance companies, etc.) and seniority (subordinated, etc.) are used. The credit spreads determined using this method can be adjusted to specific situations and/or insolvency if required.

As part of the third step, these securities are measured by discounting the cash flow with the parameters described above.

Measurement of structured products

payment flows and the discounting factors.

Structures are presented under the item "Bonds" in the solvency balance sheet.

The method used for determining the price depends on the relevant product. Analytical models are applied if these are available. If there are no such analytical models available (e.g. for exotic options), then a suitable simulation procedure is used where possible (Monte Carlo simulation). If there are no pricing models available, a suitable model is developed using generally accepted pricing methods. In this case, a contract-specific model is applied.

The review is normally carried out using external pricing information so that the model calibration is as up to date as possible. The measurement results are crucially affected by the underlying assumptions, in particular by the determination of the

2022 / UNIQA GROUP 75

7.5 Undertakings for collective investment in transferable securities

In € million	Solvency II	IFRS	Remeasurement
Undertakings for collective investment	3.609	2.816	793

Table 43: Undertakings for collective investment in transferable securities

Measurement is at fair value in accordance with IFRS 13 for both the IFRS consolidated financial statements and Solvency II.

The variances arise because of a difference in treatment relating to institutional funds subject to consolidation. Under Solvency II, the funds are reported under this item whereas IFRSs specify application of a look-through approach.

7.6 Derivatives

In € million	Solvency II	IFRS	Remeasurement
Derivatives	15	27	-13

Table 44: Derivatives

Derivatives are measured in accordance with IAS 39. The UNIQA Group ascertains fair values in accordance with IFRS 13 for the IFRS consolidated financial statements. The fair values ascertained correspond with the economic value in accordance with Solvency II and can therefore be used in the solvency balance sheet. As described in the previous paragraph, variances arise as a result of the difference in treatment for institutional funds subject to consolidation. Fair values are ascertained as follows:

Any derivatives for which there was a price listed on an active market at the observation date are measured at the unchanged stock exchange or market price (mark-to-market). If there are no prices available from an active market, then the economic value is derived from comparable assets, with due regard to any adjustment required to specific parameters (marking-to-market). If no marking-to-market measurement was possible either, alternative measurement methods were used in order to ascertain the value (mark-to-model).

7.7 Deposits other than cash equivalents

In € million	Solvency II	IFRS	Remeasurement
Deposits other than cash equivalents	375	443	-67

Table 45: Deposits other than cash equivalents

Deposits other than cash equivalents are reported in the economic balance sheet at the present value of the estimated future cash flows. This explains the difference in measurement because deposits other than cash equivalents are measured at their amortised cost under IFRSs.

7.9 Assets held for index-linked and unit-linked contracts

In € million	Solvency II	IFRS	Remeasurement
Assets held for index-linked and unit-linked contracts	4.064	4.071	-7

Table 46: Assets held for index-linked and unit-linked contracts

The assets held for index-linked and unit-linked contracts are recognised at fair value both for the IFRS consolidated financial statements and for the solvency balance sheet. There are no material differences in measurement because the approaches used in the IFRS and Solvency II statements are consistent.

8. Loans and mortgages

In € million	Solvency II	IFRS	Remeasurement
Loans and mortgages	105	122	-17
Loans on policies	11	10	1
Loans and mortgages to individuals	5	0	5
Other loans and mortgages	89	113	-24

The remeasurement of loan receivables shown above is due to measurement differences related to other loans, and to differences in the presentation between Solvency II and IFRSs, as loans and mortgages to private individuals are not reported separately under IFRSs.

9. Recoverables from reinsurance contracts

In € m	illion	Solvency II	IFRS	Remeasurement
9	Recoverables from reinsurance contracts	498	579	-82
9.1	Non-life insurance and health insurance similar to non-life	370	471	-100
	Non-life insurance excluding health insurance	369	471	-102
	Health insurance similar to non-life	1	0	1
9.2	Life insurance and health insurance similar to life,	127	108	19
9.2	excluding health insurance and index-linked and unit-linked insurance	127	106	19
	Health insurance similar to life	0	3	-3
	Life insurance, excluding health and index-linked and unit-linked insurance	127	105	22
9.3	Life insurance, index-linked and unit-linked	0	0	0

Table 48: Recoverables from reinsurance contracts

The item "Recoverables from reinsurance contracts" includes amounts outstanding based on reinsurance contracts external to the Group. In accordance with the economic assessment of the technical provisions under Solvency II, i.e. based on discounted best estimates, the claims against reinsurance companies are stated under the reinsurance receivables minus the agreed reinsurance premiums (time difference between the demands and the direct payments).

Ceded reinsurance is also subject to the application of IFRS 4 and is therefore presented in a separate item under assets.

The differences between the values assessed in the financial reporting and the solvency balance sheet arise analogously to the gross measurement from changing to the best estimate approach under Solvency II.

10. Deposits with cedants

In € million	Solvency II	IFRS	Remeasurement
Deposits with cedants	8	8	0

Table 49: Deposits with cedants

The deposits with cedants from inward reinsurance business are reported under this item. For the IFRS consolidated financial statements, these are measured at the principal amount or the cost of the receivables unless a lower fair value is recognised in the case of identified individual risks. There are no differences in measurement because the approaches used in the IFRS and Solvency II statements are consistent.

11. Insurance and intermediaries receivables

In € million	Solvency II	IFRS	Remeasurement
Insurance and intermediaries receivables	231	367	-136

Table 50: Insurance and intermediaries receivables

Receivables from policyholders and insurance brokers due within twelve months are recognised at their nominal values both for the IFRS consolidated financial statements and for the solvency balance sheet. Receivables due in more than twelve months are measured at the present value of future cash flows. Irrespective of the maturity for the receivables, the counterparty default risk is determined using an internal rating procedure based on historical default rates and this is taken into account accordingly in the measurement.

The measurement difference is mainly due to the reporting of the impairment of receivables from policyholders, which under Solvency II is reported directly under receivables.

2022 / UNIQA GROUP 77

12. Reinsurance receivables

In € million	Solvency II	IFRS	Remeasurement
Reinsurance receivables	136	139	-3

Table 51: Reinsurance receivables

This item comprises receivables from reinsurers that are not allocated to the item "Deposits with cedants". Receivables due within twelve months are recognised at their nominal values for the solvency balance sheet. Receivables due in more than twelve months are measured at the present value of future cash flows. Irrespective of the maturity for the receivables, the counterparty default risk is determined using an internal rating procedure based on historical default rates and this is taken into account accordingly in the measurements. There are no material differences between the IFRS consolidated financial statements and the solvency balance sheet.

13. Receivables (trade, not insurance)

In € million	Solvency II	IFRS	Remeasurement
Receivables (trade, not insurance)	283	1.261	-977

Table 52: Receivables (trade, not insurance)

This item comprises all receivables that do not originate from the insurance business. Receivables due within twelve months are recognised at their nominal values for the solvency balance sheet. Receivables due in more than twelve months are measured at the present value of future cash flows. Irrespective of the maturity for the receivables, the counterparty default risk is determined using an internal rating procedure based on historical default rates and this is taken into account accordingly in the measurements.

The main difference between the Solvency II and IFRS values results from the deferral of measurement differences relating to policyholder profit participation of €942 million recognised in the IFRS balance sheet, which results from a reclassification from the provision for deferred profit participation item.

14. Treasury shares (held directly)

In € million	Solvency II	IFRS	Remeasurement
Treasury shares (held directly)	14	11	3

Table 53: Treasury shares (held directly)

Treasury shares comprise shares that are held by the UNIQA Group.

Treasury shares are reported in the IFRS consolidated financial statements at cost, and in the solvency balance sheet at economic value, which corresponds to the fair value.

16. Cash and cash equivalents

In € million	Solvency II	IFRS	Remeasurement
Cash and cash equivalents	654	668	-14

Table 54: Cash and cash equivalents

Current bank balances, cheques and cash in hand are stated under this item. They are measured at the economic value which corresponds with the nominal value. Differences between IFRSs and Solvency II arise from the reporting of the business transactions in accordance with the trading day in the solvency balance sheet, and in accordance with the value date in the IFRS balance sheet.

17. Any other assets, not shown elsewhere

In € million	Solvency II	IFRS	Remeasurement
Any other assets, not shown elsewhere	63	70	-7

Other assets include all assets that have not already been included in other asset items (e.g. prepaid expenses). Under Solvency II they are measured at the economic value. There are no material differences between Solvency II and IFRS.

D.2 TECHNICAL PROVISIONS

Technical provisions within the UNIQA Group are measured almost exclusively on the basis of a best estimate plus a risk margin because of the nature of the liabilities. A replication of technical cash flows with the help of financial instruments, thus measuring these elements together, is only done on a Group level for a small unit-linked portfolio in Croatia.

Calculation of the provisions based on the best estimate involves restating technical provisions in the IFRS balance sheet to arrive at an economic measurement. According to the principle of equivalence, a provision for life insurance is defined as the difference between the present value of future benefits/costs and the present value of future premiums. Best estimate of provisions or best estimate of liabilities are determined by using assumptions regarding the best estimate when calculating these future cash flows (instead of the prudent measurement assumptions). Time value of financial options and guarantees (TVFOG) are included in the best estimate for the provisions where relevant.

The following table compares the Solvency II provisions of the UNIQA Group with the relevant corresponding provisions in accordance with IFRSs at 31 December 2021 and 31 December 2022:

Measurement of technical provisions

2022	202

'			2022			2021
In € million	Solvency II	IFRS eme	easurement	Solvency II	IFRS tem	easurement
Technical provisions – non-life insurance	3.318	4.565	-1.247	3.708	4.370	-663
Technical provisions – 1.1 non-life insurance (excluding health)	3.077	4.183	-1.106	3.442	3.956	-514
Technical provisions calculated as a whole	n. a.	n. a.	n. a.	n. a.	n. a.	n. a.
Best estimate	2.913	n. a.	n. a.	3.157	n.a.	n. a.
Risk margin	164	n. a.	n. a.	285	n.a.	n. a.
1.2 Technical provisions – Health insurance (similar to non-life)	240	382	-142	265	414	-148
Technical provisions calculated as a whole	n. a.	n. a.	n. a.	n. a.	n.a.	n. a.
Best estimate	235	n. a.	n. a.	252	n.a.	n. a.
Risk margin	6	n. a.	n. a.	14	n.a.	n. a.
Technical provisions – life (excluding index-linked and unit-linked)	10.296	14.146	-3.850	13.361	14.804	-1.443
Technical provisions – health (similar to life)	913	3.986	-3.073	1.781	3.816	-2.034
Technical provisions calculated as a whole	n. a.	n. a.	n. a.	n. a.	n.a.	n. a.
Best estimate	616	n. a.	n. a.	1.425	n. a.	n. a.
Risk margin	297	n. a.	n. a.	357	n. a.	n. a.
Technical provisions – life (excluding health and index-linked and unit-linked)	9.384	10.160	-777	11.579	10.988	591
Technical provisions calculated as a whole	n. a.	n. a.	n. a.	n.a.	n. a.	n. a.
Best estimate	9.174	n. a.	n. a.	11.176	n. a.	n. a.
Risk margin	209	n. a.	n. a.	404	n. a.	n. a.
Technical provisions – index-linked and unit-linked	4.001	3.995	6	5.120	5.166	-46
3.1 Technical provisions calculated as a whole	25	n. a.	n. a.	28	n. a.	n. a.
3.2 Best estimate	3.921	n. a.	n. a.	5.024	n. a.	n. a.
3.3 Risk margin	55	n. a.	n. a.	69	n. a.	n. a.
4 Other technical provisions	n. a.	0	0	n. a.	0	0
Total technical provisions	17.615	22.707	-5.091	22.189	24.340	-2.152

Table 56: Measurement of technical provisions

A description is provided in the following sections of the principles, methods and main assumptions upon which the measurement is based for solvency purposes – individually for the life and non-life technical provisions – with a quantitative and qualitative explanation of the material differences with the measurement in accordance with IFRSs in the consolidated financial statements.

In non-life and health (similar to non-life technique), the decline in technical provisions is mainly due to the effects of high interest rates.

In life and health insurance (similar to life technique), the fall in provisions under Solvency II is primarily the result of an increase in the interest rate assumptions for the Austrian portfolio.

Moreover, the technical provisions for index-linked and unit-linked insurance include liabilities from investment contracts.

D.2.1 Non-life technical provisions

The methods used for the measurement of technical provisions in non-life and health (similar to non-life technique) are stipulated by the Group and governed in standards. This Group standard is applied in all operating units and business lines for non-life insurance. The non-life methods are also generally used in health insurance business pursued on a similar technical basis to that of non-life insurance (health similar to non-life technique).

A distinction is made between the following parts of the technical provisions in Solvency II:

- Claims reserve
- Premium reserve
- Risk margin

All expenses also stated in Article 31 of the Delegated Regulation (EU) 2015/35 are taken into account in calculating the technical provisions:

- Expenses for new business acquisition
- Administrative expenses
- Expenses for claim settlements
- Asset management expenses

The assumptions of the future cost ratios in the cash flow projections are based on the scheduled expenses in the business plans for the operational units and the Group.

Different methods are generally used to measure the individual components, as described further below.

Claims reserves

Claim triangles for each business line form the principles for measuring reserves for unsettled claims. General statistically recognised methods are used for measuring the best estimate.

If these methods are not appropriate (e.g. for business lines where the available claims data is limited), then other best practice methods are used (e.g. based on claims frequency/amount of the claims).

Sample cash flows using the claim triangles are used to ascertain the discounted best estimate reserves and the specified reference interest rates are used for the discounting.

The new provisions are calculated based on a gross/net factor which is determined based on IFRS data. This means the Group-external reinsurance coverage is deducted from the gross provisions at Group level in order to ascertain the Group's net claims reserve.

Premium reserve

The following categories are taken into account in calculating the premium reserve:

- Unearned premium: based on premiums not yet earned
- Unincepted premium: based on future premiums (the boundary/lapse concept is applied here)

The estimate for this provision is based on the cash flow modelling from inflows (premiums paid) and outflows (claims, commissions, costs) which are determined based on budget data along with historical time series.

The contract boundaries are measured based on the individual contract data as at the reference measurement date as defined in the Delegated Acts. Lapse behaviour is analysed based on portfolio at the level of the relevant business line.

As opposed to the claims reserve, when modelling the premium reserve, the proportional and non-proportional contracts of the reinsurance are shown separately.

Risk margin

The risk margin is calculated as the present value of all future costs of capital. The future solvency capital requirements are first updated with this, and the costs of capital are set at 6 per cent as defined by statute. It is assumed that all market risks are hedgeable.

An assessment is used at the UNIQA Group which calculates the future SCRs via its risk drivers, i.e. future premiums and reserves.

The risk margin is calculated for each operating company on a net basis following deduction of the reinsurance. Thus the risk margin at Group level arises from the sum of all operating companies. No diversification effects or intercompany transactions are taken into account.

Degree of uncertainty

The parameters or assumptions used to calculate the technical provisions are subject to natural uncertainty based on potential fluctuations in the benefits and costs, along with economic assumptions such as discount rates.

The UNIQA Group therefore carries out continuous sensitivity analyses aimed at testing the sensitivity of the parameters and assumptions used for the best estimate provisions. The following parameters and assumptions are specifically analysed in non-life insurance:

- Changes in the development of the future loss ratio
- Changes in the development of the future cost ratio
- Changes in the claims reserve
- Changes to the discount rate

The resulting changes to the amount of the technical provisions are subject to both quantitative and qualitative analyses and are also reported in the Actuarial Function Report to the Group Management Board. This report also includes back-testing in which the basic assumptions of the calculations are compared with actual results.

In non-life insurance, the following factors constitute the major sources of uncertainty when measuring the best estimate:

- Assumed discount rate
- Assumptions about future claims processing in long-term business lines (liability insurance)
- Assumptions about loss ratios for multi-year policies

Overview of the non-life and health insurance (similar to non-life technique) technical provisions (best estimate and risk margin) at the reporting date of 31 December 2022:

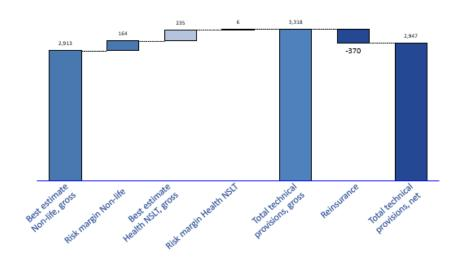


Figure 20: Non-life and health technical provisions (similar to non-life, in € million)

The best estimate reserves are largely determined by the claims reserves, with the premium reserve representing a smaller share. As the UNIQA Group does not take up any significant external proportional reinsurance business ceded, the reinsurance shares of the best estimate reserves arise primarily from the existing non-proportional reinsurance and are therefore relatively low at Group level compared with the gross provision.

No significant simplified methods were used to calculate the technical provisions. This also applies to calculation of the risk margin.

The following table shows a reconciliation between Solvency II and the IFRS balance sheet for the gross technical provisions relating to non-life and health (similar to non-life technique).

Measurement of non-life technical provisions

– gross 2022 2021

In € million	Solvency II	IFRS	Remeasurement	Solvency II	IFRS	Remeasurement	
Technical provisions –	3.318	4.565	-1.247	3.708	4.370	-663	
non-life insurance	3.316	4.303	-1.247	3.700	4.370	-003	
Technical provisions –	3.077	4.183	-1.106	3.442	3.956	-514	
non-life insurance (excluding health)	3.077	4.103	-1.106	3.442	3.930	-314	
Technical provisions calculated as a whole	n. a.	n. a.	n. a.	n. a.	n. a.	n. a.	
Best estimate	2.913	n. a.	n. a.	3.157	n. a.	n. a.	
Risk margin	164	n. a.	n. a.	285	n. a.	n. a.	
Technical provisions –	240	382	-142	265	414	-148	
Health insurance (similar to non-life)	240	302	-142	203	414	-140	
Technical provisions calculated as a whole	n. a.	n. a.	n. a.	n. a.	n. a.	n. a.	
Best estimate	235	n. a.	n. a.	252	n. a.	n. a.	
Risk margin	6	n. a.	n. a.	14	n. a.	n. a.	

Table 57: Measurement of non-life technical provisions – gross

While the technical provisions for non-life and health (similar to non-life insurance) increase significantly compared to 31 December 2021 under IFRS due to the current major claims situation within the UNIQA Group, an even more significant decrease can be seen under Solvency II due to the increase in interest rates.

The measurement of the technical provisions in property and casualty insurance is lower under Solvency II than under IFRSs. The main reasons for this are as follows:

• In Solvency II, the claims reserves are presented discounted, which results in greater effects in the liability business lines in particular, as there are large reserves here with a long processing period.

- The unearned premium reserve (UPR) represents the equivalent to the premium best estimate in accounting according to IFRSs. There is a remeasurement effect here also in Solvency II, since it is not the entire UPR that is set aside but just the part for the expected future claims and administrative costs. Closure commissions have already been paid and are therefore no longer taken into account in the cash flow analysis.
- Expected profit from future contributions on multi-year agreements also reduces the best estimate. This is not taken into account under IFRSs.

The following table shows the reconciliation of balance sheet values from IFRSs to Solvency II for each segment of the non-life and health (similar to non-life) insurance business:

Technical provisions 2022 2021

province province in	2022			2021			
In € million	Solvency II	IFRS Re	emeasurement	Solvency II	IFRS en	IFRS emeasurement	
Technical provisions –	3.318	4.565	-1.247	3.708	4.370	-663	
non-life insurance	3.310	4.505	-1.2-7/	5.700	7.57 0	-005	
Technical provisions –	3.077	4.183	-1.106	3.442	3.956	-514	
non-life insurance (excluding health)	1.1.0	1 407	220	1 202	1 460	166	
Motor vehicle liability insurance Technical provisions calculated as a whole	1.168 n.a.	1.496 1.496	-329 -1.496	1.303 n.a.	1.469 1.469	-166 -1.469	
Best estimate	1.146	n.a.	1.146	1.244	n.a.	1.244	
Risk margin	22	n.a.	22	59	n.a.	59	
Other motor insurance	257	320	-63	238	299	-61	
Technical provisions calculated as a whole	n.a.	320	-320	n.a.	299	-299	
Best estimate	236	n.a.	236	217	n.a.	217	
Risk margin	21	n.a.	21	21	n.a.	21	
Marine, aviation and transport insurance	49	66	-17	56	64	-8	
Technical provisions calculated as a whole	n.a.	66	-66	n.a.	64	-64	
Best estimate	45	n.a.	45	50	n.a.	50	
Risk margin	3	n.a.	3	6	n.a.	6	
Fire and other damage to property insurance	615	869	-254	626	755	-128	
Technical provisions calculated as a whole	n.a.	869	-869	n.a.	755	-755	
Best estimate	539 76	n.a.	539 76	527 100	n.a.	527 100	
Risk margin General liability insurance	872	n.a. 1.098	-226	1.032	n.a. 1.060	-28	
Technical provisions calculated as a whole	n.a.	1.098	-1.098	n.a.	1.060	-1.060	
Best estimate	843	n.a.	843	955	n.a.	955	
Risk margin	30	n.a.	30	77	n.a.	77	
Credit and suretyship insurance	39	80	-41	40	73	-34	
Technical provisions calculated as a whole	n.a.	80	-80	n.a.	73	-73	
Best estimate	38	n.a.	38	38	n.a.	38	
Risk margin	0	n.a.	0	1	n.a.	1	
Legal expenses insurance	3	162	-159	44	167	-123	
Technical provisions calculated as a whole	n.a.	162	-162	n.a.	167	-167	
Best estimate	2	n.a.	2	41	n.a.	41	
Risk margin	1	n.a.	1	4	n.a.	4	
Assistance Technical provisions calculated as a whole	11	24	-14 -24	9	21 21	-12 -21	
Technical provisions calculated as a whole Best estimate	n.a. 10	n.a.	10	n.a. 9	n.a.	9	
Risk margin	0	n.a.	0	0	n.a.	0	
Miscellaneous financial loss	56	69	-12	84	48	36	
Technical provisions calculated as a whole	n.a.	69	-69	n.a.	48	-48	
Best estimate	46	n.a.	46	68	n.a.	68	
Risk margin	10	n.a.	10	16	n.a.	16	
Non-proportional fire and other damage to property insurance	1	0	1	1	0	1	
Technical provisions calculated as a whole	n.a.	0	0	n.a.	0	0	
Best estimate	1	n.a.	1	1	n.a.	1	
Risk margin	0	n.a.	0	0	n.a.	0	
Accepted non-proportional reinsurance: property	7	0	7	8	0	8	
Technical provisions calculated as a whole Best estimate	n.a. 7	0 	7	n.a. 8	0 n.a.	8	
Risk margin	0	n.a.	0	0	n.a.	0	
Accepted non-proportional reinsurance: marine, aviation and transpo	0	0	0	0	0	0	
Technical provisions calculated as a whole	n.a.	0	0	n.a.	0	0	
Best estimate	0	n.a.	0	0	n.a.	0	
Risk margin	0	n.a.	0	0	n.a.	0	
Technical provisions –	240	382	-142	265	414	-148	
Health insurance (similar to non-life)	240	362	-142	203	414	-140	
Medical expense insurance	26	10	17	28	40	-13	
Technical provisions calculated as a whole	n.a.	10	-10	n.a.	40	-40	
Best estimate	25	n.a.	25	26	n.a.	26	
Risk margin	1	n.a.	1	1	n.a.	1 120	
Income protection insurance Technical provisions calculated as a whole	211	373	-162	235	374	-139	
Technical provisions calculated as a whole Best estimate	n.a. 207	373	-373 207	n.a. 223	374	-374 223	
Risk margin	4	n.a. n.a.	4	13	n.a. n.a.	13	
Workers' compensation insurance	2	0	2	2	0	2	

Technical provisions calculated as a whole	n.a.	0	0	n.a.	0	0
Best estimate	2	n.a.	2	2	n.a.	2
Risk margin	0	n.a.	0	0	n.a.	0
Accepted non-proportional reinsurance: health	1	0	1	1	0	1
Technical provisions calculated as a whole	n.a.	0	0	n.a.	0	0
Best estimate	1	n.a.	1	1	n.a.	1
Risk margin	0	n.a.	0	0	n.a.	0

Table 58: Measurement of technical provisions (non-life)

The main drivers for the decrease in technical provisions compared to the previous year are the "motor vehicle liability insurance" and "general liability insurance" lines, which give rise to extreme interest effects due to the long run-off patterns.

D.2.2 Life and health (similar to life) technical provisions

Description of the methods for measurement of technical provisions

The assumptions for the best estimate are determined using previous, present and projected trends along with other relevant data. The assumptions for the best estimate are reviewed and updated at least once a year.

The main assumptions used for determining the technical provisions are:

- Profit participation
- Costs
- Lapse
- Commission
- · Mortality and disability-morbidity
- Interest

Profit participation

The policyholder's assumed profit participation for the corresponding life insurance business is derived for each economic scenario with application of the management rules for each life insurance company considered. The profit participation is derived in accordance with the applicable statutory profit participation regulations.

Provisions for future profit participation in Austria which are not assigned to the contracts are classified as own funds.

Costs

Cost assumptions are based on the actual costs incurred in the years prior to the reference measurement date. There are no extraordinary costs contained in the cost schedule if these are not expected again in future. If additional costs are expected in future, then these are also included in the cost allocation.

The costs expected along the projection period are based on the performance of the portfolio, with differences in the administrative expenditure taken into account in accordance with relevant contractual features (e.g. higher administrative expenditure for contracts with mandatory premiums as compared with those that are premium-free).

Lapse

Lapse rates are based on an analysis of previous lapse rates and the average for comparable financial years. For new products the lapse assumptions are based on similar products from the past.

Commission

The commission estimates are based on the applicable commission agreements.

Mortality and disability-morbidity

Mortality and disability-morbidity assumptions are based on the best estimate for future events. Trends from the past are taken into account here. Trends from the sector are also used if this information is insufficient.

Interest rate assumptions

The interest rates assumed in the calculations of the best estimate reserves are derived under Solvency II based on the specified risk-free interest rates. The interest rate assumptions have the greatest influence on the value of the best estimate reserves in the traditional life insurance business. The interest rate assumptions for the latest measurement of best estimate of liabilities are shown in the following table:

Risk-free yield 2022 (excl. volatility adjustment)

,								
Year	EUR	CZK	HUF	PLN	CHF	RUB	RON	HRK
1	3,18 %	6,51 %	13,66 %	6,40 %	1,06 %	10,19 %	6,98 %	2,49 %
5	3,13 %	5,05 %	9,67 %	6,74 %	1,34 %	9,35 %	7,64 %	3,35 %
10	3,09 %	4,60 %	8,61 %	6,65 %	1,49 %	10,56 %	8,56 %	4,15 %
15	3,02 %	4,49 %	8,51 %	6,39 %	1,52 %	10,59 %	8,53 %	4,38 %
20	2,77 %	4,38 %	8,04 %	6,01 %	1,58 %	10,06 %	8,01 %	4,36 %
25	2,70 %	4,26 %	7,56 %	5,67 %	1,67 %	9,42 %	7,43 %	4,28 %

Table 59: Interest rate assumptions

Risk margin

The risk margin is calculated as the present value of all future costs of capital. The future SCRs are updated with this in a process similar to the development of the best estimate, and the costs of capital are set at 6 per cent. It is assumed that all market risks are hedgeable.

The UNIQA Group uses an approach in which the future SCRs are calculated via their risk drivers. One example of a risk driver would be the history of administrative costs in order to map the development of the expense risk capital. The risk margin is calculated for each company on a net basis following deduction of the reinsurance. At Group level, therefore, the risk margin arises from the sum of all companies including internal reinsurance.

Degree of uncertainty

The degree of uncertainty for the technical provisions is reviewed within the scope of the market consistent embedded value (MCEV) calculation in the change analysis. In the change analysis, the parameters observed are compared with the assumptions in the projection. If the development of the technical provisions can be explained based on the parameters observed, then this shows that all relevant risks are adequately mapped in the model.

The change analysis reveals in particular the impact of events that have taken place as compared with the parameters originally assumed on the value of the technical provision under Solvency II. Analogous information can be obtained from the variation analysis under Solvency II.

The degree of uncertainty can be stated in the form of a confidence level for stochastic models, with the empirical distribution of the capital market simulation used forming the starting point. The greatest fluctuation bands related to the value of the technical provision depending on the assumptions for the traditional life insurance business are covered with the capital market scenarios.

The figure below gives an overview of the life and health technical provisions, similar to life technique (best estimate) as at the reporting date of 31 December 2022:

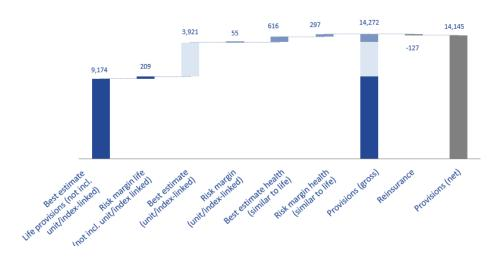


Figure 21: Life and health (similar to life technique) technical provisions (in € million)

No significant simplified methods were used to calculate the technical provisions. This also applies to calculation of the risk margin.

Reconciliation of the gross technical provisions with the IFRS balance sheet

Measurement of technical provisions – gross

2022 2021 Solvency II **IFRS** measurement Solvency II IFRS :measurement Technical provisions - life 10.296 14.146 -3.850 13.361 14.804 -1.443 (excluding index-linked and unit-linked) Technical provisions -913 3.986 -3.073 1.781 3.816 -2.034 health (similar to life) Technical provisions calculated as a whole n. a. n. a. n. a. n. a. n.a. n. a. Best estimate 1.425 n. a. n. a. Risk margin 297 n. a. n. a. 357 n. a. n. a. Technical provisions life insurance (excluding health insurance and 9.384 10.160 -777 11.579 10.988 591 index-linked and unit-linked insurance) Technical provisions calculated as a whole n. a. n. a. n. a. n. a. n. a. n. a. 9.174 11.176 Best estimate n. a. n. a. n. a. n. a. 209 404 Risk margin n. a. n. a. n. a. n. a. Technical provisions -4.001 3.995 5.120 5.166 -46 6 index-linked and unit-linked 25 28 Technical provisions calculated as a whole n. a. n. a n. a. n. a. 3.921 5.024 Best estimate n. a. n. a. n. a. n. a. 55 69 Risk margin n. a. n. a. n. a. n. a. Other technical provisions 0 n. a. 0 0 n. a.

Table 60: Measurement of technical provisions - gross

For the portfolio of classic life insurance, the technical provisions in 2022 according to IFRS exceed the values according to Solvency II (not including health or unit- and index-linked insurance). The technical provisions for unit- and index-linked insurance include liabilities from investment contracts.

The fall in technical provisions compared with 2021 under Solvency II compared with IFRSs is driven by the increase in the interest rate assumptions for the eurozone.

These sharply increased interest rates led to a steep decline in the valuation reserves on the asset side, which would be allocated to the policyholder in the projection. The second effect of the increased interest rates is the profit made over the projection period, which also leads to a reduction in the provision. The increased cost assumptions have a converse effect. However, this is far smaller than the effect of the increased interest rates.

Another effect of the increased interest rates is a decrease in the underwriting risk and an accompanying decrease in the risk margin. This also has a positive effect on remeasurement.

The remeasurement effect of IFRSs to Solvency II in the health insurance business (similar to life technique) leads to a reduction in the technical provisions, as the locked-in principle applies for IFRSs and therefore improvements following subsequent calculations in sub-portfolios with an unfavourable premium/benefit ratio are not taken into account. The provisions of adverse deviation (PADs) in the projection also have a greater effect than the safety margins in the cost-of-capital approach. The increased remeasurement effect in 2022 is due to the lower technical provisions under Solvency II. This reduction is mainly influenced by the change in interest rate and inflation assumptions. The current corporate strategy continues to assume limits on future premium adjustments. Current experience has made it necessary to adjust the limitation assumptions in higher inflation scenarios and to set less strict limitation limits in accordance with actual practice. This is a management decision. The resulting effect has also had the effect of reducing the technical provisions. Increased cost assumptions on the other hand reduce the converse effects from the change in interest rate, inflation and limitation assumptions.

Adjustments (based on the IFRS balance sheet) are made in order to prepare the solvency balance sheet: for reinsurance receivables (total of all outstanding receivables) based on discounted best estimates, in the same way as technical provisions; these receivables are based on reinsurance contracts with entities outside the Group; internal Group reinsurance is eliminated in the consolidation.

D.2.3 Use of volatility adjustments

Adaptation of the risk-free yield curve

The volatility adjustment in accordance with Section 167 of the 2016 Austrian Insurance Supervision Act was applied in the Solvency II calculation for all property and casualty business lines (non-life) and for health insurance.

This volatility adjustment is also added to the risk-free yield curve.

The effect of the volatility adjustment on the life, non-life and health provisions is shown in the following table:

Volatility adjustments		With		Without		Relative
volatility adjustifierits	volatility adjustment			adjustment	adjustment	
In € million	2022	2021	2022	2021	2022	2021
Technical provisions	17.615	22.189	17.747	22.247	1 %	0 %
Net asset value	5.417	5.112	5.307	5.067	-2 %	-1 %
Eligible own funds to meet SCR	5.607	5.314	5.497	5.269	-2 %	-1 %
SCR	2.284	2.714	2.703	3.239	18 %	19 %
Eligible own funds to meet MCR	4.733	4.382	4.625	4.367	-2 %	0 %
Minimum capital requirement	1.552	1.846	1.552	1.846	0 %	0 %

Table 61: Volatility adjustments

The greatest absolute impact from the volatility adjustment comes from traditional life insurance and health insurance (similar to life technique) because of the long-term nature of the business and the higher interest rate sensitivity compared with non-life insurance.

D.3 OTHER LIABILITIES

The table below shows a comparison of all other liabilities at the reporting date of 31 December 2022, measured in accordance with Solvency II and IFRSs:

Oth	er liabilities	Solvency II	IFRS	Remeasurement
In € mill	ion	30lvency II	IIII	Kemeasurement
1	Contingent liabilities	0	0	0
2	Provisions other than technical provisions	257	268	-11
3	Pension benefit obligations	384	385	-1
4	Deposits from reinsurers	94	94	0
5	Deferred tax liabilities	868	52	817
6	Derivatives	12	12	0
7	Liabilities to banks	2	2	0
8	Financial liabilities other than liabilities to banks	575	689	-114
9	Liabilities to insurance companies and intermediaries	278	282	-4
10	Liabilities to reinsurance companies	72	75	-4
11	Payables (trade, not insurance)	472	500	-27
12	Subordinated liabilities	952	1.059	-106
12.1	Subordinated liabilities not in basic own funds	0	0	0
12.2	Subordinated liabilities in basic own funds	952	1.059	-106
13	Any other liabilities, not shown elsewhere	17	20	-3
Total	other liabilities	3.983	3.437	546

Table 62: Other liabilities

The following classes of liabilities were not reported as at the reporting date of 31 December 2022 and were therefore not commented on:

- 1. Contingent liabilities
- 12.1 Subordinated liabilities subordinated liabilities not in basic own funds

The section below describes – separately for other non-technical provisions and liabilities – the principles, methods and main assumptions underlying the measurement for solvency purposes, with a quantitative and qualitative explanation of the material differences compared with the measurement according to IFRSs in the annual financial statements.

2. Provisions other than technical provisions

In € million	Solvency II	IFRS	Remeasurement
Provisions other than technical provisions	257	268	-11

Table 63: Provisions other than technical provisions

For the IFRS consolidated financial statements of the UNIQA Group, other non-technical provisions are measured at the expected settlement amount based on a best possible estimate in accordance with the regulations under IAS 37. Provisions with a maturity of more than one year are discounted with corresponding pre-tax discount rates in line with the risk and period until settlement with due regard to market expectations. IAS 37 is applied consistently for the measurement of other non-technical provisions in the solvency balance sheet.

This item mainly comprises provisions for jubilee benefits, customer services and marketing, legal and consulting expenses, premium adjustments from reinsurance contracts and portfolio maintenance commission.

3. Pension benefit obligations

In € million	Solvency II	IFRS	Remeasurement
Pension benefit obligations	384	385	-1

Table 64: Pension benefit obligations

The net liability of the pension obligations as well as the severance provisions of the UNIQA Group are reported under this item. The provisions are measured for the IFRS consolidated financial statements in accordance with the regulations under IAS 19 and are correspondingly used for Solvency II purposes.

The actuarial value is ascertained in accordance with the project unit credit method, with due regard to projected future salary increases, benefits and medical expenses. The discounting factor applied reflects the market conditions at the reporting date. It is derived from corporate bonds with a rating of AA (high quality) that are consistent with the currency and maturity of the liabilities (portfolio-related).

The measurement of the defined benefit obligations is based on the following actuarial calculation parameters:

Calculation factors applied 2022 3,5 Discount rate termination benefits 3.7 Discount rate Pension obligations Valorisation of remuneration 8,1 for the year 2023 for the year 2024 6,6 for the year 2025 4,5 3.3 for subsequent years Pensions inflation adjustment 10,2 for the year 2023 for the year 2024 7.7 for the year 2025 4,4 2,4 for subsequent years Dependent on Employee turnover rate years of service AVÖ 2018 P – Calculation principles salaried employees

Table 65: Calculation factors applied

4. Deposits from reinsurers

In € million	Solvency II	IFRS	Remeasurement
Deposits from reinsurers	94	94	0

Table 66: Deposits from reinsurers

The deposits from reinsurers and settlement liabilities from ceded reinsurance are reported under this item. Liabilities are measured at the settlement amount both for the IFRS consolidated financial statements and for the solvency balance sheet. There are no measurement differences as the same approach was applied under Solvency II.

5. Deferred tax liabilities

In € million	Solvency II	IFRS	Remeasurement
Deferred tax liabilities	868	52	817

Table 67: Deferred tax liabilities

Differences between the Solvency II and IFRS values arise through the different reference values used to recognise deferred tax liabilities. Deferred tax liabilities are recognised in the solvency balance sheet in respect of differences in carrying amounts between the tax base and the solvency balance sheet. By contrast, deferred tax liabilities in the IFRS consolidated financial statements are recognised based on the different measurements between the tax balance sheet and the IFRS consolidated financial statements. If the difference between IFRS or solvency financial statements and the tax base means that the tax expense is too low in relation to the reference figures, and the tax expense shortfall will reverse in subsequent financial years, a liability must be recognised in accordance with IAS 12 for future tax expense.

It should be noted that an overall netting approach is required in relation to the recognition of deferred tax if there are tax assets and liabilities due from/to the same tax authority and these assets and liabilities can be offset. All temporary differences that meet the relevant criteria and are expected to reverse in subsequent financial years must therefore be included and netted in the calculation of deferred tax. This then results in either a net deferred tax asset or a net deferred tax liability. This overall approach is not affected by differing maturities.

A deferred tax asset is recognised for unused tax losses, for unused tax credits and for deductible temporary differences to the extent that it is probable that future taxable profit or deferred tax liabilities will be available for offsetting in the future. An assessment of the ability to recover deferred tax assets requires an estimate of the amount of future taxable profits, or an estimate of the amount of deferred tax liabilities, to be offset. The amount and type of these taxable earnings, the periods in which they are incurred, and the available tax planning measures are all taken into account in budget calculations.

The origins of the UNIQA Group's deferred taxes are outlined in more detail below. The calculation was performed with an average tax rate with respect to the remeasurement between the IFRS and solvency balance sheet.

Overview of the origins of deferred tax

In € million

Origin	Solvency II	IFRS	Remeasurement
Technical items (incl. DAC)	-848	-250	-599
Investments	-61	275	-336
Social capital	33	33	0
Total	91	51	40
Loss carryforwards	2	2	0
Deferred tax balance	-784	111	-895

Table 68: Overview of the origins of deferred tax

6. Derivatives

In € million	Solvency II	IFRS	Remeasurement
Derivatives	12	12	0

Table 69: Derivatives

Derivatives with a negative economic value are stated under this item. The measurement is based on market-consistent measurement methods in line with derivatives with a positive economic value. The statements in Chapter D.1, Assets, apply accordingly.

7. Liabilities to banks

In € million	Solvency II	IFRS	Remeasurement
Liabilities to banks	2	2	0

Table 70: Liabilities to banks

The carrying amount of the liability under Liabilities to banks is the same as the fair value with the result that the amounts recognised under Solvency II and IFRSs are the same. No remeasurement is involved.

8. Financial liabilities other than liabilities to banks

In € million	Solvency II	IFRS	Remeasurement
Financial liabilities other than liabilities to banks	575	689	-114

Table 71: Financial liabilities other than liabilities to banks

This item mainly comprises loan liabilities and liabilities from leases. A description of the measurement method applied to the lease liability can be found in Chapter A.4.

9. Liabilities to insurance companies and intermediaries

In € million	Solvency II	IFRS	Remeasurement
Liabilities to insurance companies and intermediaries	278	282	-4

2022 / UNIQA GROUP 91

This item includes liabilities to insurance companies and intermediaries. For the solvency balance sheet these are measured at the settlement amount. There are no material differences versus IFRS.

10. Liabilities to reinsurance companies

In € million	Solvency II	IFRS	Remeasurement
Liabilities to reinsurance companies	72	75	-4

Table 73: Liabilities to reinsurance companies

This item includes other liabilities to reinsurance companies. For the solvency balance sheet these are measured at the settlement amount. There are no material differences versus IFRS.

11. Payables (trade, not insurance)

In € million	Solvency II	IFRS	Remeasurement
Payables (trade, not insurance)	472	500	-27

Table 74: Payables (trade, not insurance)

This item includes other liabilities that cannot be allocated to any of the other categories. For the solvency balance sheet these are measured at the settlement amount. There are no material differences versus IFRS.

12. Subordinated liabilities

In € million	Solvency II	IFRS	Remeasurement
Subordinated liabilities	952	1059	-106
Subordinated liabilities in basic own funds	952	1059	-106

Table 75: Subordinated liabilities

This item includes the subordinated liabilities issued on the capital market by UNIQA Insurance Group AG, the parent company of the UNIQA Group.

Please refer to Chapter E.1., Capital management, in this report for information on the composition and details such as maturities and interest rates.

For UNIQA Insurance Group AG's economic balance sheet, the financial liabilities were measured in accordance with the Solvency II principles. The initial measurement of the subordinated liabilities was based on a fair-value approach in accordance with the IFRS framework. Subsequent measurement will not take any changes in the company's own creditworthiness into account.

13. Any other liabilities, not shown elsewhere

In € million	Solvency II	IFRS	Remeasurement
Any other liabilities, not shown elsewhere	17	20	-3

Table 76: Any other liabilities, not shown elsewhere

This item mainly comprises deferred income. For the solvency balance sheet these are measured at the settlement amount. There are no material differences versus IFRS.

D.4 ALTERNATIVE METHODS FOR MEASUREMENT

For assets and liabilities whose measurement is not done using listed market prices in active markets (mark-to-market) or using listed market prices for similar instruments (marking-to-market), the UNIQA Group uses alternative measurement methods.

The UNIQA Group uses these measurement methods mainly for bonds, investment property and unlisted shares. In the case of bonds, these are mainly loans, infrastructure financing, private equities, hedge funds and structured products. Investment property refers to real estate held as a financial investment.

The measurements with the help of alternative measurement methods are primarily based on the discounted cash flow method, benchmark procedures with instruments for which there are observable prices and other procedures. The inputs and pricing models for the individual assets and liabilities are set out in detail below:

Assets and liabilities	Pricing method	Valuation techniques	Inputs	Pricing model
Property (other than for own use)	Theoretical price	Capital value- oriented	Construction value and base value, position, usable area, usage type, condition, current contractual leases and	Income approach, intrinsic value approach, weighted income and net asset value
Bonds	Theoretical price	Capital value- oriented	CDS spread, yield curves, verified net asset values (NAV), volatilities	Present value approach, discounted cash flow, Net asset value method
Unlisted equities	Theoretical price	Capital value- oriented	WACC, (long-term) revenue growth rate, (long-term) profit margins, control premium	Expert valuation report
Loans and mortgages	Theoretical price	Capital value- oriented	Cash flows already fixed or determined via forward rates, yield curve, credit risk of the contracting parties, collateral, creditworthiness of the debtor	Discounted cash flow
Derivatives	Theoretical price	Capital value- oriented	CDS spread, yield curves, Volatilities (FX, cap/floor, swaption, constant maturity swap, shares)	Contract specific model, Black-Scholes-Garman-Kohlhagen Monte Carlo N-DIM, LMM

Table 77: Overview of inputs and pricing models for the individual assets and liabilities

D.5 ANY OTHER INFORMATION

No other disclosures.

2022 / UNIQA GROUP 93

E Capital management

E.1 OWN FUNDS

This chapter contains information on the capital management and control processes of the UNIQA Group as is also documented in the capital management guidelines. The numbers in the subsequent tables and figures in this report are presented in € million, therefore there may be rounding differences.

Capital management at the UNIQA Group takes place with due regard to the regulatory and statutory requirements.

The UNIQA Group uses active capital management to ensure that the individual Group companies and the Group as a whole have a reasonable capital base at all times. Both the available and the eligible own funds must suffice in order to meet the regulatory capital requirements under Solvency II as well as UNIQA's own internal regulations. Aside from the five-year planning, another objective of active capital management is also to actively guarantee the UNIQA Group's financial capacity, including under difficult economic conditions, in order to safeguard the continued existence of the insurance business.

In addition to the solvency capital/minimum capital requirements, the UNIQA Group has set itself a target capitalisation for the Group of over 170 per cent.

The solvency ratio is managed using strategic measures which result in a reduction in the capital requirements and/or increase the amount of existing capital.

The solvency of the UNIQA Group is monitored on a regular basis in order to meet the regulatory overall solvency needs. The processes for monitoring and management of own funds and solvency levels are set out in UNIQA's internal Group policies on capital management and risk management. The Group policies set up among other things:

- A quarterly review of the coverage of the solvency and minimum capital requirements in Pillar 1
- Regular reporting to the Management Board on the current overall solvency
- · Measures for restoring adequate solvency in the event of undercapitalisation
- Determination of internal limits and triggers for operational implementation of a target capital ratio

No material process adjustments were implemented in relation to management of own funds in the reporting period.

Methods for calculating consolidated own funds

The UNIQA Group's consolidated own funds are calculated based on the consolidated financial statements using method 1 in accordance with Section 211 of the 2016 Austrian Insurance Supervision Act. The consolidation method differs from IFRSs in the way the relevant Group companies are included in the consolidation.

The UNIQA Group uses one of the following five methods for inclusion of affiliated companies or equity investments as consolidated own fund items:

- 1. In full consolidation, the individual own fund items of the subsidiaries are included in their entirety in the calculation of consolidated own funds.
- 2. In proportionate consolidation, the calculation of the consolidated own funds includes the individual own fund items of the relevant equity investments but limited according to the proportion of capital held.
- 3. In the adjusted equity method, equity investments and their own funds components are included on the basis of the pro rata excess of assets over equity and liabilities.
- 4. Affiliated companies in other financial sectors are subject to different sector requirements. A relative proportion of the solvency capital requirements for the Group is determined for these companies.

5. The risk consolidation method covers equity investments that are not included in methods 1 to 4.

Categorisation of own funds into classes

In accordance with the Solvency II Directive, own fund instruments are categorised into three different classes of quality, known as tiers.

Categorisation of the own fund items depends upon whether the relevant instrument needs to be categorised as a basic own fund item or ancillary own fund item and on the relevant characteristics featured pursuant to Article 93 of the Framework Directive 2009/138/EC. Tier 1 own fund instruments are normally judged to have greater loss-absorbing capacity than Tier 2 or Tier 3 own fund instruments.

The accompanying figure shows the loss-absorbing capacity of own fund instruments in the different tier classes.

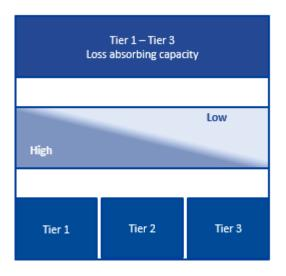


Figure 22:Loss absorption

Reconciliation of IFRS Group equity with regulatory own funds

The following table shows the reconciliation of IFRS equity including non-controlling interests to regulatory own funds:

Reconciliation of IFRS equity with regulatory own funds	2022	2021
In € million	2022	2021
IFRS equity	2.052	3.323
Treasury shares	17	17
Remeasurement of assets	-1.694	-579
Goodwill	-358	-353
Deferred acquisition costs	-1.204	-1.183
Shares in affiliated companies including equity investments	141	239
Property	1.843	1.725
Loans and mortgages	-17	1
Other	-2.098	-1.008
Remeasurement of technical provisions	5.091	2.152
Technical non-life and health provisions (by type of non-life insurance)	1.247	663
Technical insurance provisions for life and health insurance (similar to life)	3.850	1.443
Technical provisions – index-linked and unit-linked insurance	-6	46
Other technical provisions	0	0
Remeasurement of other liabilities	-546	-390
Deferred tax liabilities	-817	-446
Total	271	56
Total remeasurement	2.852	1.182
Net asset value	4.921	4.522
Planned dividends	-173	-172
Treasury shares	-14	-16
Tier 2 – subordinated liabilities	952	1.081
Deduction items	-268	-290
Own funds from other financial areas	190	189
Basic own funds	5.607	5.314

Table 78: Reconciliation of IFRS Group equity with regulatory own funds

Net asset value refers to the excess of assets over liabilities and represents Tier 1 capital.

At the reporting date of 31 December 2022, the IFRS equity amounted to €2,052 million (2021: €3,323 million). Own funds in accordance with the regulatory measurement principles amounted to €5,607 million (2021: €5,314 million).

The difference between the IFRS equity less treasury shares and the net asset value amounted to a total of €2,852 million (2021: €1,182 million) and is a result of the different treatment of individual items in the relevant measurement approach.

A solvency balance sheet is prepared in accordance with the stipulations under the Delegated Regulation (EU) 2015/35 for the calculation of the regulatory own funds. Assets are measured in accordance with mark-to-market values for this. If these are unavailable for the balance sheet items, mark-to-model values are used.

Liabilities are measured using a mark-to-model assessment which models the future payment flows of the existing business. The main measurement differences in relation to regulatory own funds are in connection with the following items:

- The goodwill, value of business in force and intangible assets are measured at zero.
- The deferred acquisition costs are measured at zero.
- The IFRS carrying amounts for equity investments, land and buildings and investments not measured at fair value are replaced by market values under Solvency II.
- Technical provisions and reinsurance receivables are measured in regulatory own funds with a significantly lower value than under IFRSs, based on the discounted best estimate plus a risk margin.

Reconciliation of regulatory own funds with regulatory basic own funds

On a regulatory basis, the net asset value amounted to €4,921 million (2021: €4,522 million). The planned dividends in the amount of €173 million (2021: €172 million) were deducted as part of the reconciliation of the available own funds and were added to the subordinated liabilities.

The "Planned dividends" item includes the planned dividend payments for 2023 based on the 2022 profits that have not yet been paid out and do not represent own funds.

Information on own funds	2022	2021
In € million	2022	2021
Basic own funds	5.607	5.314
Tier 1	4.612	4.214
Share capital including capital reserves	1.991	1.991
Surplus funds (free provision for policyholder bonuses)	28	39
Initial fund	2	31
Reconciliation reserve	2.615	2.203
Eligible non-controlling interests	42	38
Deduction items	-256	-277
Own funds from other financial sectors	190	189
Tier 2	952	1.081
Subordinated liabilities	952	1.081
Deduction items	0	0
Tier 3	43	19
Deferred tax assets	55	31
Non-controlling interests	0	0
Deduction items	12	12
Reduction in eligibility thresholds	0	0
Own funds to cover SCR	5.607	5.314

Table 79: Information on own funds

The basic own funds in the UNIQA Group consisted almost exclusively of Tier 1 capital at the reporting date. The consolidated Tier 1 capital essentially consisted of the subscribed share capital including the allocated share premium account and the reconciliation reserve. This is determined from the total surplus of the assets over the liabilities less treasury shares, planned dividend payments and other basic own funds. Tier 1 instruments including own funds from other financial sectors rose from €4,214 million to €4,612 million in the reporting year. This change essentially resulted from the rise in the net asset value. Reference is made here to the explanations in Chapter D, Measurement for solvency purposes, of this report in order to avoid redundancies.

The Tier 2 capital amounting to €952 million (2021: €1,081 million) consisted of 100 per cent subordinated liabilities in the 2022 financial year. Due to the significant increase in the general interest rate level, the fair values of the subordinated liabilities fell by €129 million.

The following table shows the features of the subordinated liabilities:

Subordinated liabilities

In € million	Interest rate 2.375%	Interest rate 3.25%	Interest rate 6.00%	Interest rate 6.875%
Nominal value	375	200	326	149
Solvency II value	302	184	314	152
Tier	2	2	2	2
Transitional regulations	No	No	No	No
Issue date	09.12.2021	09.07.2020	27.07.2015	31.07.2013
First cancellation date	at any time between	at any time between	27.07.2026	31.07.2023
First Cancellation date	09/06/2031 and 09/12/2031	09/07/2025 and 09/10/2025	27.07.2026	31.07.2023
Coupon reset date	09.12.2031	09.10.2025	n.a.	n.a.
Date of maturity	09.12.2041	09.10.2035	27.07.2046	31.07.2043
Chahan	Subordinated and unsecured	Subordinated and unsecured	Subordinated and	Subordinated and unsecured
Status	tus Subordinated and unsecured Subordinated and unsecured		unsecured	subordinated and unsecured
	Fixed until the first reset date	Fixed wetil the first reset date	Fixed until the first	Fixed until the first
Interest	Fixed until the first reset date, variable thereafter	' cancellation d		cancellation date,
	variable thereafter	variable thereafter	variable thereafter	variable thereafter

Table 80: Subordinated debt securities

There were Tier 3 own fund items of €43 million in the 2022 financial year (2021: €19 million), which consisted almost entirely of net deferred tax assets. Taking into account the transferability, €12 million of the deferred tax assets were not eligible at Group level and had to be deducted.

There were no supplementary own funds in the UNIQA Group over the entire reporting year of 2022. No supplementary own funds had been applied for from the national supervisory authorities by the time that the report had been completed.

Eligible own funds (SCR and MCR cover for each tier)

Tier 1 own funds can be used in full to cover the regulatory capital requirement. The Solvency II Framework Directive provides for a limit on the eligibility of Tier 2 and Tier 3 own fund items, and therefore not all basic own funds are necessarily eligible with respect to the solvency capital requirement or the minimum capital requirement. The eligibility limits depend on the amount of the solvency capital requirement and minimum capital requirement, and on the quality of the instrument.

The following table shows the limit on coverage of the solvency and minimum capital requirements. The amount is calculated based on the total solvency and minimum capital requirement.

SCR and MCR cover for each tier (equity category)	Restriction In per cent		In € million
	·	2022	2021
Solvency capital requirement		2.284	2.714
SCR cover			
Tier 1	Min. 50% of the SCR	1.142	1.357
Tier 1 – restricted	Max. 20% of total Tier 1	884	805
Tier 3	Max. 15% of the SCR	343	407
Tier 2 + Tier 3	Max. 50% of the SCR	1.142	1.357
Minimum capital requirement		1.552	1.846
MCR cover			
Tier 1	Min. 80% of the MCR	1.242	1.477
Tier 1 – restricted	Max. 20% of total Tier 1	884	805
Tier 2	Max. 20% of the MCR	310	369

Table 81: Eligible own funds (general)

Own funds eligible for the SCR for each tier		Basic own funds		Own funds eligible to coverage of the SCR
In € million	2022	2021	2022	2021
Tier 1 – unrestricted	4.612	4.214	4.612	4.214
Tier 1 – restricted	0	0	0	0
Tier 2	952	1.081	952	1.081
Tier 3	43	19	43	19
Total	5.607	5.314	5.607	5.314
Own funds eligible for the MCR for each tier		Basic own funds		Own funds eligible to coverage of the MCR
In € million	2022	2021	2022	2021
Tier 1 – unrestricted	4.422	4.025	4.422	4.025
Tier 1 – restricted	0	0	0	0
Tier 2	952	1.081	310	369
Total	5.374	5.105	4.733	4.394

Table 82: Eligible own funds at the reporting date

As at 31 December 2022, there was no limitation of the eligibility of own fund items to cover the Group's solvency capital requirements. With respect to the minimum capital requirement, €641 million of the basic own funds (2021: €711 million) was not used to cover the minimum capital requirement as a result of the limitation.

Additional Group information

A consolidation method is used to prepare the consolidated solvency balance sheet in a process that is similar to reporting under IFRSs.

The restrictions on transferability of own funds are reviewed in order to determine own fund items that are used to cover the UNIQA Group's SCR. A total of €42 million (2021: €38 million) in non-controlling interests are eligible for own funds. Of this total, an amount of €42 million (2021: €32 million) is capped for the calculation of the consolidated own funds as a result of restrictions on eligibility.

Furthermore, €24 million (2021: €56 million) of own funds components of participations for which there is insufficient information available were deducted from own funds. A total of €55 million (2021: €100 million) are own fund items that are not available at Group level.

The following table also shows that there were own funds from companies from other financial sectors in the reporting year.

Information on own funds eligible for the SCR for each tier	31.12.2022	31.12.2021	Change
In € million			
Available consolidated own funds before capping of restricted transferable	5,496	5.225	271
own funds and non-controlling interests	3.490	3.223	271
of which Tier 1	4.488	4.113	376
of which Tier 2	952	1.081	-129
of which Tier 3	55	31	24
- Capping of own funds for which transfer is restricted	12	12	0
of which Tier 1	0	0	0
of which Tier 2	0	0	0
of which Tier 3	12	12	0
– Capping of non-controlling interests	42	32	11
of which Tier 1	42	32	11
of which Tier 2	0	0	0
of which Tier 3	0	0	0
= Available consolidated own funds after capping non-controlling interests and own funds	5.441	5.181	261
with restricted transferability	3.441	3.161	201
+ Proportion of own funds of entities in other financial sectors	190	189	0
– Deduction of equity investments	24	56	-33
– Limitation of eligibility	0	0	0
= Eligible own funds (after taking into account the own funds of entities in	F (07	£ 212	202
other financial sectors)	5.607	5.313	293

Table 83: Restrictions on transferability at Group level

Solvency ratio

Available surplus

Minimum capital requirement (MCR)

E.2 SOLVENCY CAPITAL REQUIREMENT AND MINIMUM CAPITAL REQUIREMENT

Risk profile (in accordance with future profit distribution)

The UNIQA Group uses a partial internal model to calculate the solvency capital requirement at Group level.

The solvency capital requirement is generally calculated using method 1 (as explained in Chapter E.1) in accordance with the applicable Solvency II regulations based on the principle of a going concern.

The solvency capital requirement is calibrated in such a way that guarantees that all guantifiable risks to which the UNIQA Group is exposed are taken into account. This includes both current operating activities and the new business expected in the subsequent twelve months. It only covers unexpected losses in relation to ongoing business activities. The solvency capital requirement corresponds with the value-at-risk of the UNIQA Group's basic own funds at a confidence level of 99.5 per cent over a one-year period.

Affiliated companies that are institutions under company pension scheme or which are UCITS management companies are taken into account at Group level in accordance with Art. 329 of Delegated Regulation (EU) 2015/35 with their respective industry-specific solvency capital requirement.

The following overview shows the amounts for the solvency capital requirement for each risk module and for the minimum capital requirement at the end of the reporting period at 31 December 2022 at Group level.

2022

246 %

3.323

1.552

In € million	
Solvency capital requirement (SCR)	2.284
Basic solvency capital requirement	2.339
Market risk	2.066
Counterparty default risk	154
Life underwriting risk	463
Non-life underwriting risk	492
Health underwriting risk	145
Diversification	-980
Operational risk	220
Loss-absorbing capacity of deferred tax	-330
Capital requirement for other companies	56
Own funds to cover the solvency capital requirement	5.607
Ordinary share capital (including treasury shares)	309
Share premium account related to ordinary share capital	1.682
Surplus funds	28
Reconciliation reserve	2.615
Excess of assets over liabilities	4.921
Treasury shares (held directly and indirectly)	-14
Foreseeable dividends, distributions and charges	-173
Other basic own fund items	-2.118
Non-controlling interests	42
Subordinated liabilities	952
Amount equal to the value of net deferred tax assets	55
Own funds for other companies	190

Table 84: UNIQA Group overview

None of the group-specific parameters pursuant to Section 178 of the 2016 Austrian Insurance Supervision Act are applied at the UNIQA Group.

In accordance with Section 211(1) of the 2016 Austrian Insurance Supervision Act, the consolidated solvency capital requirement for the Group is based on the total sum of the minimum capital requirements of the solo companies as a minimum. Provided that a solo company is subject to the 2016 Austrian Insurance Supervision Act, then the minimum capital requirement is used, in accordance with Section 193 of the 2016 Austrian Insurance Supervision Act. Otherwise that local capital requirement is applied that would result in a discontinuation of business operations if this requirement were not met.

The regulatory own funds, solvency capital requirement and minimum capital requirement for the UNIQA Group are shown in detail in the table above.

The diversification effects at Group level that arise in an analysis of the solvency capital requirements of the solo insurance companies compared with the solvency capital requirement for the UNIQA Group result from:

- Elimination of intragroup business relationships (reinsurance, equity investments)
- Diversification as a result of the pooling of risk in a larger portfolio

E.3 USE OF THE DURATION-BASED EQUITY RISK SUB-MODULE IN THE CALCULATION OF THE SOLVENCY CAPITAL REQUIREMENTS

The duration-based equity risk sub-module is not used to determine the SCR for the UNIQA Group.

E.4 DIFFERENCES BETWEEN THE STANDARD FORMULA AND ANY INTERNAL MODELS USED

The objective of the partial internal model at UNIQA is to ascertain the solvency capital requirement (SCR) and therefore the amount of own funds that are to be used to absorb unforeseen losses over a certain period of time. Currently the non-life and health (similar to non-life) risk modules are included in the scope of the SCR framework. All other risk modules (e.g. life underwriting risk, credit risk, etc.) are consistently measured and evaluated using the Solvency II standard formula.

The non-life and health (similar to non-life) risk describes the uncertainties associated with taking out non-life and health (similar to non-life) primary and reinsurance contracts. It also includes the uncertainties of the payment flows arising from this, i.e. premiums, receivables and expenditures. The market risk describes the uncertainties associated with capital market developments and their impact on the company's own funds.

Due to the different types of sources of uncertainty, the partial internal model of the UNIQA Group is broken down into:

- Non-life and health (similar to non-life) risk
 - Premium risk
 - Business risk
 - Catastrophe risk (CAT)
 - Non-catastrophe risk (non-CAT)
 - Reserve risk
- Market risk
 - o Interest rate risk
 - Equity risk
 - Property risk
 - Credit spread risk
 - Foreign currency risk
 - Concentration risk

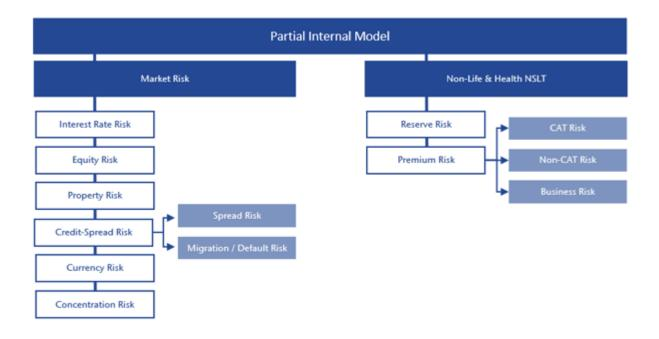


Figure 23: Structure of the partial internal model

The partial internal model is used for different purposes within the UNIQA Group. Aside from the regulatory SCR calculation, the partial internal model also provides data for the following processes:

- Own Risk and Solvency Assessment (ORSA)
- Strategic asset allocation
- · Risk strategy and limit system
- Profit testing
- Planning
- Monitoring the effectiveness of reinsurance

The following businesses are mapped within the framework of the UNIQA Group's partial internal model:

		Used in the Solo SCR?		Used in the Group SCR?	
Name	Country	Market risk	Risk non-life	Market risk	Risk non-life
UNIQA Insurance Group AG	Austria	Yes	No	Yes	Yes
UNIQA Österreich Versicherungen AG	Austria	Yes	Yes	Yes	Yes
UNIQA Re AG	Switzerland	No	No	Yes	Yes
UNIQA pojišťovna, a.s.	Czech Republic	No	Yes	Yes	Yes
UNIQA osiguranje d.d.	Croatia	No	No	Yes	Yes
UNIQA TU S.A.	Poland	No	No	Yes	Yes
UNIQA Biztosító Zrt.	Hungary	No	Yes	Yes	Yes
UNIQA osiguranje d.d. Sarajevo	Bosnia	Not an EU country	Not an EU country	Yes	Yes
UNIQA Insurance plc.	Bulgaria	No	No	Yes	Yes
UNIQA Versicherung	Ukraine	Not an EU country	Not an EU country	Yes	Yes
UNIQA neživotno osiguranje a.d.o.	Serbia	Not an EU country	Not an EU country	Yes	Yes
UNIQA Asigurari	Romania	No	Yes	Yes	Yes

Table 85: Businesses within the framework of the partial internal model

As only a part of the UNIQA Group's business is covered in the partial internal model, this part is combined with the rest of the business that is handled using the Solvency II standard assessment. Integration techniques ("Technique 3") for partial internal models pursuant to Solvency II Delegated Regulation (EU) 2015/35 are used for this purpose. Diversification effects between the business covered within the framework of the partial internal model and business that is not covered are also accounted for with the selected integration technique.

The following table shows the most significant differences between the methodology used and risk categorisation in the standard formula and the partial internal model:

Standard formula Sub-module			(Partial) internal model Module	(Partial) internal model Sub-module
Interest rate risk		=>	Market risk	Interest rate risk
Equity risk		=>	Market risk	Equity risk
Property risk		=>	Market risk	Property risk
Spread risk		=>	Market risk	Credit spread risk
Foreign currency risk		=>	Market risk	Foreign currency risk
Concentration risk		=>	Market risk	Concentration risk
Premium and reserve	Duamium viel	=>	Premium risk	Non-catastrophe risk
risk	Premium risk ->		Premium risk	Business risk
TISK	Reserve risk	=>	Reserve risk	Reserve risk
	Catastrophe risk	=>	Premium risk	Catastrophe risk
CAT risk	Man-made catastrophe risk ("man-made CAT")	=>	Premium risk	Man-made catastrophe risk
Lapse risk	Lapse risk	=>	Premium risk	Business risk

Table 86: Risk categorisation in the standard formula and the partial internal model

The most significant differences between the standard formula and the partial internal model are as follows:

- Detailed structure of the model which is adjusted to the UNIQA-specific portfolio
- Parameters based on UNIQA-specific data which best describes the risk profile of the companies
- Correct mapping of reinsurance contracts, especially non-proportional reinsurance

The confidence level for the partial internal model in accordance with the SCR framework for UNIQA is set at 99.5 per cent, which equates to a recurrence interval of 1 in 200 years. The retention period is set at one year.

The ultimate risk (i.e. the risk until maturity of the existing business and of that business that is written in the year being modelled) is used instead of the one-year risk for the non-CAT premium risk. Both the premium and the reserve risk are aggregated in order to obtain the comprehensive non-life risk. This is done using a Gaussian copula-based approach. In the market risk module, a t-copula is applied to aggregate individual risks.

Compared with the standard formula, UNIQA's partial internal model explicitly includes the business risk in a separate risk module. It covers the uncertainty related to the future development in premiums and costs over the period being modelled (non-life part).

The following methods are applied in order to calculate the probability distribution:

(Partial) internal model Module	(Partial) internal model Sub-module	Method used
	Non-catastrophe risk	· Stochastic loss ratio model for basic damage
	Non-catastrophe hisk	· Individual risk model for major damage
	Business risk	· Stochastic model for premiums and operating expenses
Premium risk	Dusiliess lisk	· Acquisition costs in connection with actual premiums
		· Use of models from external providers
	Catastrophe risk	· Otherwise individual and collective risk model
		· Scenario approach
Reserve risk	Reserve risk	· Model for loss development
	Interest rate risk	· Stochastic model for yield curves
	interest rate risk	· Stochastic model for implied interest rate volatilities
	Equity risk	· Stochastic model for equity or index prices
	Equity 113k	· Stochastic model for implied equity volatilities
Market risk	Property risk	· Stochastic model for property-specific risk drivers (e.g. rental income)
	Credit spread risk	 Stochastic model for spreads and migration and default probability
	Foreign currency risk	· Stochastic model for exchange rates
	Concentration risk	· Stochastic model for concentrations of securities with spreads, which results in a volatility
	Concentiation risk	evaluation of the migration and default probabilities (in credit risk)

Table 87: Calculation of the probability distribution

The data used in the partial internal model is provided by various departments: Accounting, Controlling, Reinsurance, Actuarial Services, Risk Management, Claims and Underwriting, UNIQA Capital Markets. In addition, most Nat-CAT models and market data come from external service providers.

The crucial data required depends on the risk model:

Risk categories	Data required
	· Accounting (e.g. premiums & expenses)
	· Forecast data (e.g. forecast premiums & budgeted expenses)
Premium risk –	· Historical loss information per individual loss event
Non-catastrophe	· Historical information on total amounts insured and time in-force per individual contract
	· Detailed information on reinsurance contracts
	· Information on business performance (e.g. expected change in claims progress)
	Natural catastrophes (loss events tables): internal exposure and contract data at the level of granularity required
Premium risk –	for the external models
Catastrophe	· Man-made scenarios: detailed information on the insured sum and on the probable maximum loss (PML) for the
·	contracts in force as at the measurement date
Premium risk – business	· Forecast data (forecast premiums, budgeted expenses, planned exposure) from historical years for the following
	year
risk	· Accounting data (premiums & expenses) from previous years
Reserve risk	· Historical loss information per individual loss event
Interest rate risk	· Historical interest rate swaps
interest rate risk	· Historical implied interest rate volatilities
Equity risk	· Historical stock and index time series
Equity risk	· Historical implied equity volatilities
Property risk	· Expert parameters
	· Historical spread time series
Cuadit spussed viels	· Historical one-year migration matrices
Credit spread risk	· Long-term one-year migration matrices
	· Long-term recovery rates
Foreign currency risk	· Historical exchange rates
Concentration risk	· Long-term one-year migration matrices

Table 88: Categories of risk and data required

Data quality is ensured using a strict governance framework with a particular focus on validation. This is intended to validate the accuracy, adequacy and completeness of the data. Another objective involves ensuring that all internal and external data required for parameterisation of the partial internal model and for the validation process is available and up to date. With external data it is also important that its use is explained and reasons are provided, and that any training carried out with the aim of ensuring understanding of the external data is documented.

The most important assumptions are those regarding diversification and dependencies. Here, the UNIQA Group considers concentrations and dependencies between different hierarchy levels in the portfolio here (except at Group level). This takes place in order to account for the fact that not all causes of risk occur at the same time. This effect is known as the diversification

effect. Managing diversification plays an important role in UNIQA's risk management approach. A separate system has been set up for the purpose of measuring diversification within the framework of the partial internal model. The objective is to structure the non-life and health (similar to non-life technique) portfolio in such a way that the diversification effects are exploited to optimum effect. The diversification effect also assists here in neutralising adverse events in certain sections of the portfolio through positive developments in other parts of the portfolio. The optimum level of diversification is generally generated with a balanced portfolio without any major concentration on just a few business lines or sources of risks.

The dependency parameters are generally derived from historical data from the UNIQA Group's non-life and health (similar to non-life technique) portfolio.

As regards non-life insurance, the UNIQA Group considers all available historical years annually. These parameters are merged with a series of parameters defined previously (for each source of risk) through use of risk rankings for the purposes of damage. This approach is known as the shrinkage method. Expert assessments can be added later in order to account for local features. The UNIQA Group also does not permit any negative dependency parameters (i.e. the worst-case losses in a portfolio increase the chance of a gain in another portfolio) for the dependencies between different claims for damage.

In market risk, only the observed developments of the market risk factors are used to derive parameters for the dependencies. No expert opinion is applied here, and since the nature of the risks is different from non-life, negative dependency parameters are also allowed.

The UNIQA Group defines the dependency parameters in such a way that the dependency of the risks is presented under adverse conditions. A Gaussian copula-based (non-life) or t-copula (market) approach is applied, using these parameters in order to determine the comprehensive dependency structure of all sources of risks and portfolios for the business covered.

E.5 NON-COMPLIANCE WITH THE MINIMUM CAPITAL REQUIREMENT OR SOLVENCY CAPITAL REQUIREMENT

The UNIQA Group met the minimum capital requirement and solvency capital requirement at all times in the 2022 financial year.

E.6 ANY OTHER INFORMATION

No other disclosures.

Appendix I – Affiliated companies and associates as at 31 December 2022

IFRS BASIS OF CONSOLIDATION (CONSOLIDATED FINANCIAL STATEMENTS)

			Equity interest at 31 Dec.
Company	Type of consolidation	Registered office	2022 In per cent
Austrian insurance companies			
UNIQA Insurance Group AG (Group Holding Company)		Vienna	
UNIQA Österreich Versicherungen AG	Consolidated	Vienna	100,0
Foreign insurance companies			
Limited Liability Company "Insurance Company "Raiffeisen Life"	Consolidated	Russia, Moscow	75,0
SIGAL LIFE UNIQA Group AUSTRIA sh.a	Consolidated	Kosovo, Pristina	86,9
SIGAL LIFE UNIQA Group AUSTRIA sh.a.	Consolidated	Albania, Tirana	86,9
SIGAL UNIQA Group AUSTRIA sh.a.	Consolidated Consolidated	Albania, Tirana Kosovo, Pristina	86,9
SIGAL UNIQA Group AUSTRIA sh.a.	Consolidated	North Macedonia,	86,9
UNIQA AD Skopje	Consolidated	Skopje	86,9
UNIQA Asigurari de Viata S.A.	Consolidated	Romania, Bucharest	100,0
UNIQA Asigurari S.A.	Consolidated	Romania, Bucharest	100,0
UNIQA Biztosító Zrt.	Consolidated	Hungary, Budapest	100,0
UNIQA Insurance Company, Private Joint Stock Company	Consolidated	Ukraine, Kiev	100,0
UNIQA Insurance plc	Consolidated	Bulgaria, Sofia	99,9
UNIQA Life AD Skopje	6 "1	North Macedonia,	06.0
	Consolidated Consolidated	Skopje Bulgaria, Sofia	86,9 99,8
UNIQA Life Insurance plc UNIQA LIFE Private Joint Stock Company	Consolidated	Ukraine, Kiev	100,0
UNIQA neživotno osiguranje a.d.	Consolidated	Serbia, Belgrade	100,0
· · · · · · · · · · · · · · · · · · ·		Montenegro,	, -
UNIQA neživotno osiguranje a.d.	Consolidated	Podgorica	100,0
UNIQA osiguranje d.d.	Consolidated	Croatia, Zagreb	100,0
		Bosnia and	
UNIQA osiguranje d.d.		Herzegovina,	
10.104	Consolidated	Sarajevo	100,0
UNIQA pojišťovna, a.s. UNIQA Re AG	Consolidated Consolidated	Czechia, Prague Switzerland, Zurich	100,0 100,0
UNIQA Re AG UNIQA Towarzystwo Ubezpieczeń na Życie S.A.	Consolidated	Poland, Warsaw	100,0
UNIQA Towarzystwo Ubezpieczeń S.A.	Consolidated	Poland, Warsaw	99,7
UNIQA Versicherung AG		Liechtenstein, Vaduz	100,0
UNIQA životno osiguranje a.d.	Consolidated	Serbia, Belgrade	100,0
UNIQA životno osiguranje a.d.		Montenegro,	
	Consolidated	Podgorica	100,0
Austrian Group service companies			
Assistance Beteiligungs-GesmbH	Consolidated	Vienna	100,0
call us Assistance International GmbH Mavie Holding GmbH (formerly: UNIQA 5 Star GmbH)	Consolidated Consolidated	Vienna Vienna	100,0 100,0
Real Versicherungsvermittlung GmbH	Consolidated	Vienna	100,0
UNIQA Capital Markets GmbH	Consolidated	Vienna	100,0
UNIQA IT Services GmbH	Consolidated	Vienna	100,0
UNIQA Real Estate Finanzierungs GmbH	Consolidated	Vienna	100,0
UNIQA Real Estate Management GmbH	Consolidated	Vienna	100,0
Valida Holding AG	Equity method	Vienna	40,1
Versicherungsmarkt-Servicegesellschaft m.b.H.	Consolidated	Vienna	100,0
Foreign Group service companies			
CherryHUB BSC Kft.	Consolidated	Hungary, Budapest	100,0
DEKRA-Expert Műszaki Szakértői Kft. (deconsolidation: 31/12/2022)	Equity method	Hungary, Budapest	0,0
sTech d.o.o. UNIQA GlobalCare SA	Consolidated	Serbia, Belgrade	100,0
UNIQA Giodalcare SA UNIQA Group Service Center Slovakia, spol. s r.o.	Consolidated	Switzerland, Geneva Slovakia, Nitra	100,0 100,0
UNIQA Gloup service Center Slovakia, spot. \$ 1.0.	Consolidated	Hungary, Budapest	100,0
UNIQA investiční společnost, a.s.	Consolidated	Czechia, Prague	100,0
UNIQA Management Services, s.r.o.	Consolidated	Czechia, Prague	100,0
UNIQA Polska S.A.	Consolidated	Poland, Warsaw	100,0
UNIQA Raiffeisen Software Service Kft.	Consolidated	Hungary, Budapest	60,0
UNIQA Software Service S.R.L.		Romania, Cluj-	
• • • • • • • • • • • • • • • • • • • •	Consolidated	Napoca	100,0

Vitosha Auto OOD	Consolidated	Bulgaria, Sofia	99,9
Financial and strategic equity investments, Austria			
Goldenes Kreuz Privatklinik BetriebsGmbH (merged: 1/7/2022)	Consolidated	Vienna	0,0
PremiaFIT GmbH	Consolidated	Vienna	100,0
PremiQaMed Ambulatorien GmbH	Consolidated	Vienna	100,0
PremiQaMed Beteiligungs GmbH	Consolidated	Vienna	100,0
PremiQaMed Holding GmbH	Consolidated	Vienna	100,0
PremiQaMed Privatkliniken GmbH	Consolidated	Vienna Vienna	100,0
Speedinvest Co-Invest UVG GmbH & Co KG (initial consolidation: 1/1/2022) STRABAG SE	Consolidated Equity method	Villach	100,0 15,3
UNIQA Beteiligungs-Holding GmbH	Consolidated	Viiden	100,0
UNIQA acquisition of participations	consonaucca	Vicinia	. 55,5
Gesellschaft m.b.H.	Consolidated	Vienna	100,0
UNIQA Leasing GmbH	Equity method	Vienna	25,0
UNIQA Ventures GmbH	Consolidated	Vienna	100,0
Real-estate companies			
"Hotel am Bahnhof" Errichtungs GmbH & Co KG	Consolidated	Vienna	100,0
Asena LLC	Consolidated	Ukraine, Kiev	100,0
AVE-PLAZA LLC	Consolidated	Ukraine, Kharkiv	100,0
Black Sea Investment Capital LLC	Consolidated	Ukraine, Kiev	100,0
City One Park Sp. z o.o.	Consolidated	Poland, Warsaw	100,0
Design Tower GmbH	Consolidated	Vienna	100,0
DIANA-BAD Errichtungs- und Betriebs GmbH EZL Entwicklung Zone	Equity method	Vienna	33,0
Lassallestraße GmbH & Co. KG	Consolidated	Vienna	100,0
Floreasca Tower SRL	Consolidated	Romania, Bucharest	100,0
IPM International Property Management Kft.	Consolidated	Hungary, Budapest	100,0
Knesebeckstraße 8–9 Grundstücksgesellschaft mbH (deconsolidated: 30/9/2022)	Consolidated	Germany, Berlin	0,0
Light Investment Cotroceni SRL	Consolidated	Romania, Bucharest	100,0
Maraton Park Sp.z o.o. (initial consolidation: 31/12/2022)	Consolidated	Poland, Warsaw	100,0
Praterstraße Eins Hotelbetriebs GmbH	Consolidated	Vienna	100,0
PremiQaMed Immobilien GmbH	Consolidated	Vienna	100,0
Pretium Ingatlan Kft.	Consolidated Consolidated	Hungary, Budapest	100,0
Renaissance Plaza d.o.o. R-FMZ Immobilienholding GmbH	Consolidated	Serbia, Belgrade Vienna	100,0 100,0
Software Park Kraków Sp. z o.o.	Consolidated	Poland, Warsaw	100,0
Treimorfa Hotel Sp. z o.o.	Consolidated	Poland, Krakow	92,5
Treimorfa Project Sp. z o.o.	Consolidated	Poland, Krakow	92,5
UNIQA Linzer Straße 104 GmbH & Co KG	Consolidated	Vienna	100,0
UNIQA Plaza Irodaház és Ingatlankezelő Kft.	Consolidated	Hungary, Budapest	100,0
UNIQA poslovni centar korzo d.o.o.	Consolidated	Croatia, Rijeka	100,0
UNIQA Real Estate CZ, s.r.o.	Consolidated	Czechia, Prague	100,0
UNIQA Real Estate GmbH UNIQA Real Estate Inlandsholding GmbH	Consolidated Consolidated	Vienna Vienna	100,0 100,0
UNIQA Real Estate Polska Sp. z o.o.	Consolidated	Poland, Warsaw	100,0
UNIQA Real Estate Property Holding GmbH	Consolidated	Vienna	100,0
UNIQA Real III, spol. s r.o.	Consolidated	Slovakia, Bratislava	100,0
UNIQA Real s.r.o.	Consolidated	Slovakia, Bratislava	100,0
UNIQA Retail Property GmbH	Consolidated	Vienna	100,0
UNIQA Szolgáltató Kft.	Consolidated	Hungary, Budapest	100,0
UNIQA-Invest Kft.		Hungary, Budapest	100,0
Zablocie Park Sp. z o.o.	Consolidated	Poland, Warsaw	100,0
Zablocie Park B Sp.z o.o. (initial consolidation: 30/6/2022)	Consolidated	Poland, Warsaw	100,0
(initial consolidation, 50/0/2022)	Consolidated	roiana, warsaw	100,0
Pension and investment funds			
SSG Valluga Fund	Consolidated	Ireland, Dublin	100,0
UNIQA Capital Partners S.A. SICAV-RAIF – Infrastructure Equity Select	Consolidated	Luxembourg, Munsbach	100.0
UNIQA Capital Partners S.A. SICAV-RAIF – Private Equity Select (initial consolidation:	Consolidated	Luxembourg,	100,0
1/10/2022)	Consolidated	Munsbach	100,0
	Consolidated	Luxembourg,	100,0
UNIQA Capital Partners S.A. SICAV-RAIF – Private Equity Select	Consolidated	Munsbach	100,0
UNIQA Corporate Bond	Consolidated	Vienna	100,0
UNIQA d.d.s., a.s.	Consolidated	Slovakia, Bratislava	100,0
UNIQA d.s.s., a.s.	Consolidated	Slovakia, Bratislava	100,0
UNIQA Eastern European Debt Fund	Consolidated	Vienna	100,0
UNIQA Emerging Markets Debt Fund	Consolidated	Vienna	100,0
UNIQA Euro Government Bond Fund (deconsolidated: 30/4/2022)	Consolidated	Vienna	0,0
UNIQA penzijní společnost, a.s. UNIQA Powszechne Towarzystwo Emerytalne S.A.	Consolidated Consolidated	Czechia, Brno Poland, Warsaw	100,0 100,0
UNIQA Powszechne Towarzystwo Emerytaine S.A. UNIQA Towarzystwo Funduszy Inwestycyjnych S.A.	Consolidated	Poland, Warsaw Poland, Warsaw	100,0
UNIQA Vorld Selection	Consolidated	Vienna	100,0
· · · · · · · · · · · · · · · · · · ·	20.1301104104	Vicinia	100,0

Appendix II – QRTs

S.02.01.02 Balance sheet In EUR Thousand

IN EUR	inousanc
Assets	

UR Thousand		Solvency II value
ets		C0010
Intangible assets	R0030	
Deferred tax assets	R0040	84,352
Pension benefit surplus	R0050	
Property, plant & equipment held for own use	R0060	533,399
Investments (other than assets held for index-linked and unit-linked contracts)	R0070	19,845,308
Property (other than for own use)	R0080	2,948,286
Holdings in related undertakings, including participations	R0090	918,972
Equities	R0100	367,587
Equities - listed	R0110	142,951
Equities - unlisted	R0120	224,636
Bonds	R0130	11,612,125
Government Bonds	R0140	7,232,665
Corporate Bonds	R0150	4,145,522
Structured notes	R0160	233,937
Collateralised securities	R0170	0
Collective Investments Undertakings	R0180	3,608,646
Derivatives	R0190	14,569
Deposits other than cash equivalents	R0200	375,124
Other investments	R0210	
Assets held for index-linked and unit-linked contracts	R0220	4,063,753
Loans and mortgages	R0230	105,181
Loans on policies	R0240	10,730
Loans and mortgages to individuals	R0250	5,211
Other loans and mortgages	R0260	89,240
Reinsurance recoverables from:	R0270	497,554
Non-life and health similar to non-life	R0280	370,495
Non-life excluding health	R0290	369,194
Health similar to non-life	R0300	1,301
Life and health similar to life, excluding health and index-linked and unit-linked	R0310	127,003
Health similar to life	R0320	112
Life excluding health and index-linked and unit-linked	R0330	126,891
Life index-linked and unit-linked	R0340	56
Deposits to cedants	R0350	7,572
Insurance and intermediaries receivables	R0360	231,187
Reinsurance receivables	R0370	136,230
Receivables (trade, not insurance)	R0380	283,322
Own shares (held directly)	R0390	14,243
Amounts due in respect of own fund items or initial fund called up but not yet paid in	R0400	
Cash and cash equivalents	R0410	653,763
Any other assets, not elsewhere shown	R0420	63,341
Total assets	R0500	26,519,204

		Solvency II value
iabilities		C0010
Technical provisions – non-life	R0510	3,317,880
Technical provisions – non-life (excluding health)	R0520	3,077,409
Technical provisions calculated as a whole	R0530	
Best Estimate	R0540	2,913,158
Risk margin	R0550	164,251
Technical provisions - health (similar to non-life)	R0560	240,470
Technical provisions calculated as a whole	R0570	
Best Estimate	R0580	234,744
Risk margin	R0590	5,726
Technical provisions - life (excluding index-linked and unit-linked)	R0600	10,296,417
Technical provisions - health (similar to life)	R0610	912,897
Technical provisions calculated as a whole	R0620	
Best Estimate	R0630	616,305
Risk margin	R0640	296,592
Technical provisions – life (excluding health and index-linked and unit-linked)	R0650	9,383,520
Technical provisions calculated as a whole	R0660	
Best Estimate	R0670	9,174,034
Risk margin	R0680	209,485
Technical provisions – index-linked and unit-linked	R0690	4,000,998
Technical provisions calculated as a whole	R0700	25,216
Best Estimate	R0710	3,920,980
Risk margin	R0720	54,802
Contingent liabilities	R0740	
Provisions other than technical provisions	R0750	256,812
Pension benefit obligations	R0760	384,053
Deposits from reinsurers	R0770	93,783
Deferred tax liabilities	R0780	868,435
Derivatives	R0790	12,019
Debts owed to credit institutions	R0800	2,431
Financial liabilities other than debts owed to credit institutions	R0810	575,094
Insurance & intermediaries payables	R0820	277,692
Reinsurance payables	R0830	71,501
Payables (trade, not insurance)	R0840	472,217
Subordinated liabilities	R0850	952,145
Subordinated liabilities not in Basic Own Funds	R0860	
Subordinated liabilities in Basic Own Funds	R0870	952,145
Any other liabilities, not elsewhere shown	R0880	16,786
Total liabilities	R0900	21,598,262
xcess of assets over liabilities	R1000	4,920,942

RThousand			Line of Business	for: non-life insur	rance and reinsura	nce obligations (di	rect business and a	Line of Business for: non-life insurance and reinsurance obligations (direct business and accepted proportional reinsurance)	al reinsurance)	
		Medical expense insurance	Income protection insurance	Workers' compensation insurance	Motor vehicle liability insurance	Other motor insurance	Marine, aviation and transport insurance	Fire and other damage to property insurance	General liability insurance	Credit and suretyship insurance
:		C0010	C0020	00000	C0040	C0050	09000	C0070	C0080	06000
riums written Gross - Direct Business	R0110	89 279	427 236		881 490	720 248	980 06	986 981	347 824	37 899
Gross - Proportional reinsurance accepted	R0120		i							
Gross - Non-proportional reinsurance accepted	R0130									
Reinsurers' share	R0140	3,967	1,741		11,402	8,791	200'6	115,012	45,560	11,328
Net	R0200	85,312	425,496		870,088	711,457	81,279	871,969	302,265	26,570
iiums earned										
Gross - Direct Business	R0210	86,952	426,010		886,043	715,729	90,365	944,851	345,182	31,991
Gross - Proportional reinsurance accepted	R0220									
Gross - Non-proportional reinsurance accepted	R0230									
Reinsurers' share	R0240	3,845	1,740		11,454	8,280	9,219	115,600	42,449	10,972
Net	R0300	83,107	424,270		874,589	707, 449	81,146	829,252	302,733	21,019
ns incurred										
Gross - Direct Business	R0310	39,394	224,947		539,944	468,607	44,363	587,286	174,886	12,309
Gross - Proportional reinsurance accepted	R0320									
Gross - Non-proportional reinsurance accepted	R0330									
Reinsurers' share	R0340	1,359	388		24,744	7,471	-1,447	74,425	12,851	8,623
Net	R0400	38,035	224,559		515,200	461,136	45,810	512,860	162,035	3,686
nges in other technical provisions										
Gross - Direct Business	R0410	-	13		14	-41	-	74	12	1
Gross - Proportional reinsurance accepted	R0420									
Gross - Non- proportional reinsurance accepted	R0430									
Reinsurers' share	R0440							-27	8	
Net	R0500	1	13		14	-41	1	101	6	1
nses incurred	R0550	34,115	149,217		219,526	200,739	25,378	307,114	105,111	6,787
er expenses	R1200									
30300000	D1300									

110 Thousand									
		Line of Busin and reinsur business an	Line of Business for: non-life insurance and reinsurance obligations (direct business and accepted proportional reinsurance)	surance (direct ortional	Line of bu	isiness for: accepted	Line of business for: accepted non-proportional reinsurance	einsurance	Total
		Legal expenses insurance	Assistance	Miscellaneous financial loss	Health	Casualty	Marine, aviation, transport	Property	
		C0100	C0110	C0120	C0130	C0140	C0150	C0160	C0200
Premiums written									
Gross - Direct Business	R0110	108,521	55,835	71,487					3,817,086
Gross - Proportional reinsurance accepted	R0120								
Gross - Non-proportional reinsurance	R0130								
Reinsurers' share	R0140	281	13,879	2,195					223,162
Net	R0200	108,240	41,955	69, 293					3,593,924
Premiums earned									
Gross - Direct Business	R0210	108,192	53,108	65,088					3,753,514
Gross - Proportional reinsurance accepted	R0220								
Gross - Non-proportional reinsurance accepted	R0230								
Reinsurers' share	R0240	281	13,142	2,741					219,723
Net	R0300	107,912	39,966	62,347					3,533,790
Claims incurred									
Gross - Direct Business	R0310	34,204	16,831	44,949					2,187,720
Gross - Proportional reinsurance accepted	R0320								
Gross - Non-proportional reinsurance	R0330								
Reinsurers' share	R0340	-27	362	20,782					149,532
Net	R0400	34,231	16,469	24,166					2,038,188
Changes in other technical provisions									
Gross - Direct Business	R0410	2		-					6/
Gross - Proportional reinsurance accepted	R0420								
Gross - Non- proportional reinsurance accepted	R0430								
Reinsurers' share	R0440								-24
Net	R0500	2	-	-					101
Expenses incurred	R0550	32,811	16,794	219,878					1,320,471
Other expenses	R1200								65,136
	00000								

In EUR Tausend			Line	Line of Business for: life insurance obligations	insurance obliga	tions		Life reinsuran	Life reinsurance obligations	
		Health insurance	Insurance with profit participation	Index-linked and unit-linked insurance	Other life insurance	Annuities stemming from non-life insurance contracts and relating to health insurance obligations	Annuities stemming from non-life insurance contracts and relating to insurance obligations other than health insurance obligations	Health reinsurance	Life reinsurance	Total
		C0210	C0220	C0230	C0240	C0250	C0260	C0270	C0280	C0300
Premiums written										
Gross	R1410	1,202,536	741,258	88,340	421,012					2,453,146
Reinsurers' share	R1420	1,522	8,065	346	28,357					38,291
Net	R1500	1,201,014	/33,193	8/,994	392,654					2,414,856
Premiums earned										
Gross	R1510	1,202,627	742,014	88,348	420,946					2,453,936
Reinsurers' share	R1520	1,708	8,079	346	28,358					38,490
Net	R1600	1,200,919	733,935	88,003	392,589					2,415,446
Aufwendungen für Versicherungsfälle										
Gross	R1610	991,728	844,448	2,631	61,841					1,900,648
Reinsurers' share	R1620	302	12,446	2	14,457					27,206
Net	R1700	991,426	832,002	2,629	47,384					1,873,441
Changes in other technical provisions										
Gross	R1710	19	2,034	-206	159					2,006
Reinsurers' share	R1720									
Net	R1800	19	2,034	-206	159					2,006
Expenses incurred	R1900	217,899	107,281	103,744	189,504					618,428
Other expenses	R2500									10,878
Total expenses	R2600									629,307

S.05.02.01
Premiums, claims and expenses by country In EUR Thousand

Premiums, claims and expenses by country								
In EUR Thousand		Home Country	Top 5 counti	Top 5 countries (by amount of gross premiums written) — nonlife obligations	t of gross pre obligations	miums writte	n) — nonlife	Total Top 5 and home country
		C0010	C0020	C0030	C0040	C0050	09000	C0070
	R0110		Poland	Czech Republik	Slovakia	Hungary	Romania	
		C0080	06000	C0100	C0110	C0120	C0130	C0140
Premiums written								
Gross - Direct Business	R0110	1,992,956	690,452	350,272	153,101	141,700	77,731	3,406,213
Gross - Proportional reinsurance accepted	R0120							
Gross - Non-proportional reinsurance accepted	R0130							
Reinsurers' share	R0140	26,037	38,307	7,311	5,297	3,198	6,921	87,072
Net	R0200	1,966,920	652,146	342,960	147,804	138,502	70,810	3,319,141
Premiums earned								
Gross - Direct Business	R0210	1,989,011	657,349	345,562	148,286	134,514	79,160	3,353,882
Gross - Proportional reinsurance accepted	R0220							
Gross - Non-proportional reinsurance accepted	R0230							
Reinsurers' share	R0240	24,964	39,043	7,878	5,101	2,327	6,957	86,271
Net	R0300	1,964,047	618,306	337,683	143,184	132,188	72,202	3,267,611
Claims incurred								
Gross - Direct Business	R0310	1,279,118	366,147	189,220	80,190	29,880	28,732	2,003,287
Gross - Proportional reinsurance accepted	R0320							
Gross - Non-proportional reinsurance accepted	R0330							
Reinsurers' share	R0340	3,053	19,311	6,541	1,466	475	-829	30,018
Net	R0400	1,276,064	346,836	182,679	78,723	59,406	29,561	1,973,269
Changes in other technical provisions								
Gross - Direct Business	R0410				-30			-30
Gross - Proportional reinsurance accepted	R0420							
Gross - Non- proportional reinsurance accepted	R0430							
Reinsurers' share	R0440							
Net	R0500				-30			-30
Expenses incurred	R0550	619,307	216,434	95,618	89,993	56,908	39,716	1,117,975
Other expenses	R1200							54,323
Total expenses	R1300							1,172,298

-2,220 650,884

18,906

13,919

37,262 -133

47,930 -2,087

85,855

447,011

R2600 R2500

R1800 R1900

R1720

Reinsurers' share

Expenses incurred Other expenses Total expenses

8,510 659,394

Fee								
in EUK Inousand		Home Country	Top 5 coun	Top 5 countries (by amount of gross premiums written) — life obligations	ınt of gross p obligations	remiums writi	ten) — life	Total Top 5 and home country
		C0150	C0160	C0170	C0180	C0190	C0200	C0210
	R0110		Poland	Czech Republik	Slovakia	Russland	Ukraine	
		C0220	C0230	C0240	C0250	C0260	C0270	C0280
Premiums written								
Gross	R1410	1,879,664	196,685	129,221	110,324	53,675	38,588	2,408,157
Reinsurers' share	R1420	13,129	17,992	401	71	800	571	32,964
Net	R1500	1,866,535	178,693	128,820	110,253	52,875	38,017	2,375,193
Premiums earned								
Gross	R1510	1,880,847	195,606	130,177	110,357	53,658	38,974	2,409,620
Reinsurers' share	R1520	13,143	17,951	423	7.1	844	059	33,082
Net	R1600	1,867,703	177,655	129,755	110,286	52,814	38,324	2,376,537
Claims incurred								
Gross	R1610	1,683,560	97,207	62,952	54,110	36,307	16,229	1,950,364
Reinsurers' share	R1620	16,530	7,878	104	28	58	622	25,220
Net	R1700	1,667,030	86,328	62,848	54,082	36,249	15,608	1,925,145
Changes in other technical provisions								
Gross	R1710			-2,087	-133			-2,220

Impact of long term guarantees and transitional measures In EUR Thousand

	Technical provisions	Basic own funds

Eligible own funds to meet Solvency Capital

Solvency Capital Requirement

Requirement

mpact of volatility Impact of matching adjustment set to adjustment set to zero	06000				
Impact of volatility adjustment set to zero	C0070	131,791	-110,106	-110,106	418,929
Impact of transitional on interest rate	C0050				
Impact of transitional on technical provisions	C0030				
Amount with Long Term Guarantee measures and transitionals	C0010	17,615,294	5,417,369	5,606,947	2,283,704
		R0010	R0020	R0050	R0090

12,331 12,331

43,136

952,145

Total deductions

Total basic own funds after deductions

S.23.01.22 Own funds						
In EUR Thousand	Ī	Total	Tier 1 - unrestricted	Tier 1 - restricted	Tier 2	Tier 3
	F	C0010	C0020	C0030	C0040	C0050
Basic own funds before deduction for participations in other financial sector	Ī					
Ordinary share capital (gross of own shares)	R0010	309,000	309,000			
Non-available called but not paid in ordinary share capital at group level	R0020					
Share premium account related to ordinary share capital	R0030	1,681,668	1,681,668			
Initial funds, members' contributions or the equivalent basic own - fund item for mutual and mutual-type undertakings	R0040	1,743	1,743			
Subordinated mutual member accounts	R0050					
Non-available subordinated mutual member accounts at group level	R0060					
Surplus funds	R0070	27,667	27,667			
Non-available surplus funds at group level	R0080					
Preference shares	R0090					
Non-available preference shares at group level	R0100					
Share premium account related to preference shares	R0110					
Non-available share premium account related to preference shares at group level	R0120					
Reconciliation reserve	R0130	2,615,290	2,615,290			
Subordinated liabilities	R0140	952,145			952,145	
Non-available subordinated liabilities at group level	R0150					
An amount equal to the value of net deferred tax assets	R0160	55,375				55,375
The amount equal to the value of net deferred tax assets not available at the group level	R0170	12,331				12,331
Other items approved by supervisory authority as basic own funds not specified above	R0180					
Non available own funds related to other own funds items approved by supervisory authority	R0190					
Minority interests (if not reported as part of a specific own fund item)	R0200	42,487	42,395			92
Non-available minority interests at group level	R0210	42,298	42,298			0
Own funds from the financial statements that should not be represented by the reconciliation reserve and do not meet the criteria to be classified as Solvency II own funds Own funds from the financial statements that shall not be represented by the reconciliation						
reserve and do not meet the criteria to be classified as Solvency II own funds	R0220					
Deductions						
Deductions for participations in other financial undertakings, including non-regulated undertakings carrying out financial activities	R0230	189,578	189,578			
whereof deducted according to art 228 of the Directive 2009/138/EC	R0240					
Deductions for participations where there is non-availability of information (Article 229)	R0250	23,799	23,799			
Deduction for participations included by using D&A when a combination of methods is used	R0260					
Total of non-available own fund items	R0270	54,629	42,298			12,331
Total deductions	R0280	268 005	255 674		í l	12 331

R0270 R0280

54,629 268,005

5,417,369

42,298 255,674

4,422,088

In EUR Thousand	ſ	Total	Tier 1 -	Tier 1 -	Tier 2	Tier 3
			unrestricted	restricted		
And the management of the second		C0010	C0020	C0030	C0040	C0050
Ancillary own funds	R0300					
Unpaid and uncalled ordinary share capital callable on demand Unpaid and uncalled initial funds, members' contributions or the equivalent basic own	KU3UU					
fund item for mutual and mutual - type undertakings, callable on demand	R0310					
Unpaid and uncalled preference shares callable on demand	R0320					
·	P0220					
A legally binding commitment to subscribe and pay for subordinated liabilities on demand	R0330					
Letters of credit and guarantees under Article 96(2) of the Directive 2009/138/EC	R0340					
Letters of credit and guarantees other than under Article 96(2) of the Directive 2009/138/EC	R0350					
Supplementary members calls under first subparagraph of Article 96(3) of the Directive 2009/138/EC	R0360					
Supplementary members calls - other than under first subparagraph of Article 96(3) of the Directive 2009/138/EC	R0370					
Non available ancillary own funds at group level	R0380					
Other ancillary own funds	R0390					
Total ancillary own funds	R0400				Ī	
Own funds of other financial sectors						
Credit Institutions, investment firms, financial institutions, alternative investment fund						
managers, UCITS	R0410	148,519	148,519			
management companies			44.050			
Institutions for occupational retirement provision	R0420	41,059	41,059			
Non regulated entities carrying out financial activities	R0430		100			
Total own funds of other financial sectors	R0440	189,578	189,578			
Own funds when using the D&A, exclusively or in combination of method 1						
Own funds aggregated when using the D&A and combination of method	R0450					
Own funds aggregated when using the D&A and combination of method net of IGT	R0460					
Total available own funds to meet the consolidated group SCR (excluding own funds from	R0520	5,417,369	4,422,088		952,145	43,136
other financial sector and from the undertakings included via D&A) Total available own funds to meet the minimum consolidated group SCR	R0530	5,374,233	4,422,088		952,145	
Total eligible own funds to meet the consolidated group SCR (excluding own funds from		3,374,233	4,422,000		932,143	
other financial sector and from the undertakings included via D&A)	R0560	5,417,369	4,422,088		952,145	43,136
Total eligible own funds to meet the minimum consolidated group SCR	R0570	4,732,547	4,422,088		310,459	
Minimum consolidated Group SCR	R0610	1,552,296				
Ratio of Eligible own funds to Minimum Consolidated Group SCR	R0650	305 %				
Total eligible own funds to meet the group SCR (including own funds from other financial sector and from the undertakings included via D&A)	R0660	5,606,947	4,611,666		952,145	43,136
Group SCR	R0680	2,283,704				
Ratio of Eligible own funds to group SCR including other financial sectors and the	R0690	246 %				
undertakings included via D&A Reconciliation reserve						
Excess of assets over liabilities	R0700	4,920,942				
Own shares (held directly and indirectly)	R0710	14,243				
Foreseeable dividends, distributions and charges	R0710	173,469				
Other basic own fund items	R0730	2,117,939				
Adjustment for restricted own fund items in respect of matching adjustment portfolios and		2,117,237				
ring fenced funds	R0740					
Other non available own funds	R0750					
Reconciliation reserve	R0760	2,615,290				
Expected profits	•					
Expected profits included in future premiums (EPIFP) – Life business	R0770	3,988,909				
Expected profits included in future premiums (EPIFP) – Non-life business	R0780	549,261				
Total EPIFP	R0790	4,538,170				
		, -,				

S.25.02.22 Solvency Capital Requirement — for groups using the standard formula and partial internal model In EUR Thousand

Unique number of component	Components description	Calculation of the Solvency Capital Requirement	Amount modelled	USP	Simplifications
C0010	C0020	C0030	C0070	C0090	C0120
1	Market Risk	2,379,771	2,067,027		
2	Counterparty Default Risk	153,729			
3	Life Underwriting Risk	914,852			
4	Health Underwriting Risk	101,688			
5	Non-Life Underwriting Risk	491,821	490,079		
9	Intangible asset risk				
7	Operational Risk	219,557			
8	LAC Technical Provisions	-483,863			
6	LAC Deferred Taxes	-330,372			

Unique number of component	Components description	Calculation of the Solvency Capital Requirement	Amount	dSN	Simplifications
C0010	C0020	C0030	C0070	06000	C0120
1	Market Risk	2,379,771	2,067,027		
2	Counterparty Default Risk	153,729			
3	Life Underwriting Risk	914,852			
4	Health Underwriting Risk	101,688			
5	Non-Life Underwriting Risk	491,821	490,079		
9	Intangible asset risk				
7	Operational Risk	219,557			
8	LAC Technical Provisions	-483,863			
6	LAC Deferred Taxes	-330,372			
Calculation of Solvency Capital Requirement		C0100			
Total undiversified components	R0110	3,447,183			
Diversification	R0060	-1,218,981			
Capital requirement for business operated in accordance with Art. 4 of Directive 2003/41/EC	R0160	נטר פני נ			
Solvency capital requirement excluding capital add-on Camital addone already set	R0210	707'877'7			
Solvency capital requirement for undertakings under consolidated method	R0220	2,283,704			
Other information on SCR					
Amount/estimate of the overall loss-absorbing capacity of technical provisions	R0300	-483,863			
Amount/estimate of the overall loss-absorbing capacity ot deferred taxes	R0310	-330,372			
Capital requirement for duration-based equity risk sub-module	R0400				
Total amount of Notional Solvency Capital Requirements for remaining part	R0410				
Total amount of Notional Solvency Capital Requirements for ring fenced funds	R0420				
Total amount of Notional Solvency Capital Requirement for matching adjustment portfolios	R0430				
Diversification effects due to RFF nSCR aggregation for article 304	R0440				
Minimum consolidated group solvency capital requirement	R0470	1,552,296			
Information on other entities					
Capital requirement for other financial sectors (Non-insurance capital requirements)	R0500	55,503			
Capital requirement for other financial sectors (Non-insurance capital requirements) — Credit institutions, investment firms and financial institutions, alternative investment funds managers, UCITS management companies	R0510	16,086			
Capital requirement for other financial sectors (Non-insurance capital requirements) — Institutions for	R0520	39,417			
occupational retirement provisions					
Capital requirement for other linancial sectors (Non-insurance capital requirements) — Capital requirement for non-regulated entities carrying out financial activities	R0530				
Capital requirement for non-controlled participation requirements	R0540				
Capital requirement for residual undertakings	R0550				
Overall SCR					
SCR for undertakings included via Dand A	R0560				
Solvency capital requirement	R0570	2,283,704			

S.32.01.22 Undertakings in the scope of the group

Country	Identification code of the undertaking	Type of code of the ID of the undertaking	Legal Name of the undertaking	Type of undertaking	Legal form	Category (mutual/non mutual)	Supervisory Authority
C0010	C0020	C0030	C0040	C0050	C0060	C0070	C0080
POLAND	LEI/2594000FPG3KJG5MW326		UNIQA POWSZECHNE TOWARZYSTWO EMERYTALNE SPÓŁKA AKCYJNA	Institutions for occupational retirement provision	Spółka akcyjna	Non-mutual	KOMISJA NADZORU FINANSOWEGO - KNF
POLAND	LEI/259400EL55G3025MIL40		UNIQA TOWARZYSTWO FUNDUSZY INWESTYCYJNYCH SPÓŁKA AKCYJNA	Credit institutions, investment firms and financial institutions	Spółka akcyjna	Non-mutual	KOMISJA NADZORU FINANSOWEGO - KNF
POLAND	LEI/259400FX3J0R7A6MU186		UNIQA Towarzystwo Ubezpieczeń na Życie S.A.	Life undertakings	Spółka akcyjna	Non-mutual	KOMISJA NADZORU FINANSOWEGO - KNF
POLAND	LEI/259400NNS5ISLPJP7921		UNIQA Towarzystwo Ubezpieczeń S.A.	Non-Life undertakings	Spółka akcyjna	Non-mutual	KOMISJA NADZORU FINANSOWEGO - KNF
CZECHIA	LEI/31570010000000041126		UNIQA investiční společnost a.s.	Credit institutions, investment firms and financial institutions	Akciová společnost	Non-mutual	ČESKÁ NÁRODNÍ BANKA - ČNB
CZECHIA	LEI/31570010000000045103		UNIQA penzijní společnost a.s.	Institutions for occupational retirement provision	Akciová společnost	Non-mutual	ČESKÁ NÁRODNÍ BANKA - ČNB
SLOVAKIA	LEI/31570020000000001923		UNIQA d.d.s. a.s.	Institutions for occupational retirement provision	Akciová spoločnosť	Non-mutual	NÁRODNÁ BANKA SLOVENSKA - NBS
SLOVAKIA	LEI/315700200000000002020		UNIQA d.s.s., a.s.	Institutions for occupational retirement provision	Akciová spoločnosť	Non-mutual	NÁRODNÁ BANKA SLOVENSKA - NBS
CZECHIA	LEI/31570053VJ0RMQ3JJK93		UNIQA pojišťovna, a.s.	Composite insurer	Akciová společnost	Non-mutual	ČESKÁ NÁRODNÍ BANKA - ČNB
AUSTRIA	LEI/391200LJQOME0JLSOT24		Versicherungsbüro Dr. Ignaz Fiala Gesellschaft m.b.H.	Ancillary services undertaking as defined in Article 1 (53) of Delegated Regulation (EU) 2015/35	GmbH	Non-mutual	
BOSNIA AND HERZEGOVINA	LEI/52990008W7D6FWJRHW55		UNIQA osiguranje d.d.	Composite insurer	dioničko društvo	Non-mutual	AGENCIJA ZA NADZOR OSIGURANJA FEDERACIJE BOSNE I HERCEGOVINE
AUSTRIA	LEI/529900566VFWLWCIFU53		call us Assistance International GmbH	Ancillary services undertaking as defined in Article 1 (53) of Delegated Regulation (EU) 2015/35	GmbH	Non-mutual	
MONTENEGRO	LEI/5299005QVZ2NKVMMW074		UNIQA životno osiguranje a.d.	Life undertakings	a.d.	Non-mutual	AGENCIJA ZA NADZOR OSIGURANJA - ANO
AUSTRIA	LEI/5299007DZYFEJHVDOH86		DIANA-BAD Errichtungs- und Betriebs GmbH	Ancillary services undertaking as defined in Article 1 (53) of Delegated Regulation (EU) 2015/35	GmbH	Non-mutual	
AUSTRIA	LEI/5299007U38CLFZMP3U51		UNIQA Real Estate Management GmbH	Ancillary services undertaking as defined in Article 1 (53) of Delegated Regulation (EU) 2015/35	GmbH	Non-mutual	
KOSOVO	LEI/5299008MJFY57C0R1O02		SIGAL LIFE UNIQA Group AUSTRIA sh.a	Life undertakings	Sh.A.	Non-mutual	BANKA QENDRORE E REPUBLIKËS SË KOSOVËS - BQK
AUSTRIA	LEI/5299009R0BCRPZWBKU46		UNIQA HealthService - Services im Gesundheitswesen GmbH	Ancillary services undertaking as defined in Article 1 (53) of Delegated Regulation (EU) 2015/35	GmbH	Non-mutual	
AUSTRIA	LEI/529900B0OFX1G2L55L25		UNIQA Österreich Versicherungen AG	Composite insurer	Aktiengesellschaft	Non-mutual	ÖSTERREICHISCHE FINANZMARKTAUFSI CHT - FMA

		Criteria o	f influence			Inclusion in the scope	of Group supervision	Group solvency calculation
% capital share	% used for the establishment of consolidated accounts	% voting rights	Other criteria	Level of influence	Proportional share used for group solvency calculation	Yes/No	Date of decision if art. 214 is applied	Method used and under method 1, treatment of the undertaking
C0180	C0190	C0200	C0210	C0220	C0230	C0240	C0250	C0260
100%	100%	100%		Dominant	100%	Included into scope of group supervision		Method 1: Sectoral rules
100%	100%	100%		Dominant	100%	Included into scope of group supervision		Method 1: Sectoral rules
100%	100%	100%		Dominant	100%	Included into scope of group supervision		Method 1: Full consolidation
100%	100%	100%		Dominant	100%	Included into scope of group supervision		Method 1: Full consolidation
100%	100%	100%		Dominant	100%	Included into scope of group supervision		Method 1: Sectoral rules
100%	100%	100%		Dominant	100%	Included into scope of group supervision		Method 1: Sectoral rules
100%	100%	100%		Dominant		Included into scope of group supervision		Method 1: Sectoral rules
100%	100%	100%		Dominant	100%	Included into scope of group supervision		Method 1: Sectoral rules
100%	100%	100%		Dominant	100%	Included into scope of group supervision		Method 1: Full consolidation
49%	0%	49%		Significant	0%	Included into scope of group supervision		Deduction of the participation in relation to article 229 of Directive 2009/138/EC
100%	100%	100%		Dominant	100%	Included into scope of group supervision		Method 1: Full consolidation
100%	100%	61%		Dominant	100%	Included into scope of group supervision		Method 1: Full consolidation
100%	100%	100%		Dominant	100%	Included into scope of group supervision		Method 1: Full consolidation
33%	0%	33%		Significant	33%	Included into scope of group supervision		Method 1: Adjusted equity method
100%	100%	100%		Dominant	100%	Included into scope of group supervision		Method 1: Full consolidation
87%	100%	100%		Dominant	87%	Included into scope of group supervision		Method 1: Full consolidation
100%	0%	100%		Dominant	0%	Included into scope of group supervision		Deduction of the participation in relation to article 229 of Directive 2009/138/EC
100%	100%	100%		Dominant	100%	Included into scope of group supervision		Method 1: Full consolidation

Country	Identification code of the undertaking	Type of code of the ID of the undertaking	Legal Name of the	Type of undertaking	Legal form	Category (mutual/non mutual)	Supervisory Authority
C0010	C0020	C0030	C0040	C0050	C0060	C0070	C0080
AUSTRIA	LEI/529900BMZFXD8CKPJO45		RSG - Risiko Service und Sachverständigen GmbH	Ancillary services undertaking as defined in Article 1 (53) of Delegated Regulation (EU) 2015/35	GmbH	Non-mutual	
ROMANIA	LEI/529900EHBJY3Z379SR41		UNIQA Asigurari S.A.	Non-Life undertakings	Societăți pe acțiuni	Non-mutual	AUTORITATEA DE SUPRAVEGHERE FINANCIARĂ - ASF
AUSTRIA	LEI/529900GHCLW1R44YWU31		Versicherungsmarkt- Servicegesellschaft m.b.H.	Ancillary services undertaking as defined in Article 1 (53) of Delegated Regulation (EU) 2015/35	GmbH	Non-mutual	
RUSSIAN FEDERATION	LEI/529900H62411VJ4YBN69		Limited Liability Company "Insurance Company "Raiffeisen Life"	Composite insurer	Aktiengesellschaft	Non-mutual	BANK OF RUSSIA - CBR
AUSTRIA	LEI/529900HMZ56PVEYFSE35		UNIQA Leasing GmbH	Ancillary services undertaking as defined in Article 1 (53) of Delegated Regulation (EU) 2015/35	GmbH	Non-mutual	
NORTH MACEDONIA	LEI/529900IO DZTCBBULHW72		UNIQA Life AD Skopje	Life undertakings	a.d.	Non-mutual	NATIONAL BANK OF THE REPUBLIC OF NORTH MACEDONIA - NBRM
AUSTRIA	LEI/529900JRE2FAV5WP2C28		UNIQA Erwerb von Beteiligungen Gesellschaft m.b.H.	Ancillary services undertaking as defined in Article 1 (53) of Delegated Regulation (EU) 2015/35	GmbH	Non-mutual	
BULGARIA	LEI/529900JXZ3AOURHL8Z49		UNIQA Life insurance plc	Life undertakings	Aktiengesellschaft	Non-mutual	FINANCIAL SUPERVISION COMMISSION - FSC
ROMANIA	LEI/529900L3YL1512DQN720		UNIQA Asigurari De Viata S.A.	Life undertakings	Societăți pe acțiuni	Non-mutual	AUTORITATEA DE SUPRAVEGHERE FINANCIARA ASF
AUSTRIA	LEI/529900LJ0W0Y74HQ0B69		UNIQA Beteiligungs- Holding GmbH	Ancillary services undertaking as defined in Article 1 (53) of Delegated Regulation (EU) 2015/35	GmbH	Non-mutual	
MONTENEGRO	LEI/529900NCGWV3EFRJTI23		UNIQA neživotno osiguranje a.d.	Non-Life undertakings	a.d.	Non-mutual	AGENCIJA ZA NADZOR OSIGURANJA - ANO
SERBIA	LEI/529900NH029TVWX6PY28		UNIQA životno osiguranje a.d.o.	Life undertakings	a.d.	Non-mutual	NATIONAL BANK OF SERBIA - NBS
AUSTRIA	LEI/529900OOW8ELHOXWZP82		UNIQA Insurance Group AG	Reinsurance undertakings	Aktiengesellschaft	Non-mutual	ÖSTERREICHISCHE FINANZMARKTAUFSI CHT - FMA
KOSOVO	LEI/529900OS3ERHXXJ4Y667		SIGAL UNIQA Group AUSTRIA sh.a.	Non-Life undertakings	Sh.A.	Non-mutual	BANKA QENDRORE E REPUBLIKËS SË KOSOVËS - BQK
NORTH MACEDONIA	LEI/529900OXQAQIADK93B31		UNIQA AD Skopje	Non-Life undertakings	a.d.	Non-mutual	NATIONAL BANK OF THE REPUBLIC OF NORTH MACEDONIA - NBRM
AUSTRIA	LEI/529900PHKKKJWP5NOY07		UNIQA IT Services GmbH	Ancillary services undertaking as defined in Article 1 (53) of Delegated Regulation (EU) 2015/35	GmbH	Non-mutual	
AUSTRIA	LEI/529900Q95SSA0F6E6J80		Real Versicherungsvermittlu ng GmbH	Ancillary services undertaking as defined in Article 1 (53) of Delegated Regulation (EU) 2015/35	GmbH	Non-mutual	
BULGARIA	LEI/529900QUFCNI937IFE22		UNIQA Insurance plc	Non-Life undertakings	Aktiengesellschaft	Non-mutual	FINANCIAL SUPERVISION COMMISSION - FSC

		Criteria o	f influence			Inclusion in the scope	of Group supervision	Group solvency calculation
% capital share	% used for the establishment of consolidated accounts	% voting rights	Other criteria	Level of influence	Proportional share used for group solvency calculation	Yes/No	Date of decision if art. 214 is applied	Method used and under method 1, treatment of the undertaking
C0180	C0190	C0200	C0210	C0220	C0230	C0240	C0250	C0260
100%	0%	100%		Dominant	0%	Included into scope of group supervision		Deduction of the participation in relation to article 229 of Directive 2009/138/EC
100%	100%	100%		Dominant	100%	Included into scope of group supervision		Method 1: Full consolidation
100%	100%	100%		Dominant	100%	Included into scope of group supervision		Method 1: Full consolidation
75%	100%	75%		Dominant	75%	Included into scope of group supervision		Method 1: Full consolidation
25%	0%	25%		Significant	25%	Included into scope of group supervision		Method 1: Adjusted equity method
87%	100%	100%		Dominant	87%	Included into scope of group supervision		Method 1: Full consolidation
100%	100%	100%		Dominant	100%	Included into scope of group supervision		Method 1: Full consolidation
100%	100%	100%		Dominant	100%	Included into scope of group supervision		Method 1: Full consolidation
100%	100%	100%		Dominant	100%	Included into scope of group supervision		Method 1: Full consolidation
100%	100%	100%		Dominant	100%	Included into scope of group supervision		Method 1: Full consolidation
100%	100%	100%		Dominant	100%	Included into scope of group supervision		Method 1: Full consolidation
100%	100%	100%		Dominant	100%	Included into scope of group supervision Included into scope of		Method 1: Full consolidation Method 1: Full consolidation
						group supervision		
87%		100%		Dominant		Included into scope of group supervision		Method 1: Full consolidation
87%	100%	100%		Dominant	87%	Included into scope of group supervision		Method 1: Full consolidation
100%	100%	100%		Dominant	100%	Included into scope of group supervision		Method 1: Full consolidation
100%	100%	100%		Dominant	100%	Included into scope of group supervision		Method 1: Full consolidation
100%	100%	100%		Dominant	100%	Included into scope of group supervision		Method 1: Full consolidation

Country	Identification code of the undertaking	Type of code of the ID of the undertaking	Legal Name of the	Type of undertaking	Legal form	Category (mutual/non mutual)	Supervisory Authority
C0010	C0020	C0030	C0040	C0050	C0060	C0070	C0080
LIECHTENSTEIN	LEI/529900SCZKCX0WMOCC24		UNIQA Versicherung AG	Non-Life undertakings	Aktiengesellschaft	Non-mutual	FINANZMARKTAUFSI CHT LIECHTENSTEIN - FMA
AUSTRIA	LEI/529900SILRELJ2C2LF08		UNIQA Real Estate GmbH	Ancillary services undertaking as defined in Article 1 (53) of Delegated Regulation (EU) 2015/35	GmbH	Non-mutual	
AUSTRIA	LEI/529900TYYSRJH2VJSP60		STRABAG SE	Other	SE (Aktiengesellschaft)	Non-mutual	
AUSTRIA	LEI/529900UVLVCYSELWF743		UNIQA Capital Markets GmbH	Credit institutions, investment firms and financial institutions	GmbH	Non-mutual	ÖSTERREICHISCHE FINANZMARKTAUFSI CHT - FMA
SWITZERLAND	LEI/529900VLUHW11YFG6K52		UNIQA Re AG	Reinsurance undertakings	Aktiengesellschaft	Non-mutual	EIDGENÖSSISCHE FINANZMARKTAUFSI CHT - FINMA
ALBANIA	LEI/529900WVIAHY6N2PA091		SIGAL LIFE UNIQA Group AUSTRIA sh.a.	Life undertakings	Sh.A.	Non-mutual	AUTORITETI I MBIKËQYRJES FINANCIARE - AMF
ALBANIA	LEI/529900YGZQYA423B1677		SIGAL UNIQA Group AUSTRIA sh.a.	Non-Life undertakings	Sh.A.	Non-mutual	AUTORITETI I MBIKËQYRJES FINANCIARE - AMF
SERBIA	LEI/529900ZGQS1JZWJXCA21		UNIQA neživotno osiguranje a.d.o.	Non-Life undertakings	a.d.	Non-mutual	NATIONAL BANK OF SERBIA - NBS
ROMANIA	LEI/549300EUO7I4HNV21S11		UNIQA Software Services S.R.L.	Ancillary services undertaking as defined in Article 1 (53) of Delegated Regulation (EU) 2015/35	S.R.L. (limited liability company)	Non-mutual	
HUNGARY	LEI/549300RLBB7L1SYSG775		UNIQA Biztosító Zrt.	Composite insurer	Biztosító részvénytársaság	Non-mutual	MAGYAR NEMZETI BANK - MNB
CROATIA	LEI/74780000P058TI5YPX93		UNIQA osiguranje d.d.	Composite insurer	dioničko društvo	Non-mutual	HRVATSKA AGENCIJA ZA NADZOR FINANCIJSKIH USLUGA - HANFA
UKRAINE	LEI/894500ENYY7S0G165U84		UNIQA LIFE, Private Joint Stock Company	Life undertakings	Aktiengesellschaft	Non-mutual	NATIONAL BANK OF UKRAINE - NBU
UKRAINE	LEI/894500F7ZJLL00XH8234		UNIQA Insurance company, Private Joint Stock Company	Non-Life undertakings	Aktiengesellschaft	Non-mutual	NATIONAL BANK OF UKRAINE - NBU
AUSTRIA	LEI/9676000HOU35XPX7TL24		TOGETHER CCA GmbH	Ancillary services undertaking as defined in Article 1 (53) of Delegated Regulation (EU) 2015/35	GmbH	Non-mutual	
ALBANIA	SC/LEI/529900OOW8ELHOXWZ P82/AL/12530		SH.A.F.P SIGAL LIFE UNIQA Group AUSTRIA sh.a.	Institutions for occupational retirement provision	Sp. z o.o.	Non-mutual	AUTORITETI I MBIKËQYRJES FINANCIARE - AMF
AUSTRIA	SC/LEI/529900OOW8ELHOXWZ P82/AT/13500		PremiQaMed Holding GmbH	Ancillary services undertaking as defined in Article 1 (53) of Delegated Regulation (EU) 2015/35	GmbH	Non-mutual	
AUSTRIA	SC/LEI/529900OOW8ELHOXWZ P82/AT/13580		Assistance Beteiligungs- GesmbH	Ancillary services undertaking as defined in Article 1 (53) of Delegated Regulation (EU) 2015/35	GmbH	Non-mutual	
AUSTRIA	SC/LEI/529900OOW8ELHOXWZ P82/AT/14000		Design Tower GmbH	Ancillary services undertaking as defined in Article 1 (53) of Delegated Regulation (EU) 2015/35	GmbH	Non-mutual	

		Criteria o	f influence			Inclusion in the scope	of Group supervision	Group solvency calculation
% capital share	% used for the establishment of consolidated accounts	% voting rights	Other criteria	Level of influence	Proportional share used for group solvency calculation	Yes/No	Date of decision if art. 214 is applied	Method used and under method 1, treatment of the undertaking
C0180	C0190	C0200	C0210	C0220	C0230	C0240	C0250	C0260
100%	100%	100%		Dominant	100%	Included into scope of group supervision		Method 1: Full consolidation
100%	100%	100%		Dominant	100%	Included into scope of group supervision		Method 1: Full consolidation
15%	0%	15%		Significant	15%	Included into scope of group supervision		Other Method
100%	100%	100%		Dominant	100%	Included into scope of group supervision		Method 1: Sectoral rules
100%	100%	100%		Dominant	100%	Included into scope of group supervision		Method 1: Full consolidation
87%	100%	100%		Dominant	87%	Included into scope of group supervision		Method 1: Full consolidation
87%	100%	87%		Dominant	87%	Included into scope of group supervision		Method 1: Full consolidation
100%	100%	100%		Dominant	100%	Included into scope of group supervision		Method 1: Full consolidation
100%	100%	100%		Dominant	100%	Included into scope of group supervision		Method 1: Full consolidation
100%	100%	100%		Dominant	100%	Included into scope of group supervision		Method 1: Full consolidation
100%	100%	100%		Dominant	100%	Included into scope of group supervision		Method 1: Full consolidation
100%	100%	100%		Dominant	100%	Included into scope of group supervision		Method 1: Full consolidation
100%	100%	100%		Dominant	100%	Included into scope of group supervision		Method 1: Full consolidation
23%	0%	23%		Significant	0%	Included into scope of group supervision		Deduction of the participation in relation to article 229 of Directive 2009/138/EC
51%	0%	51%		Dominant	0%	Included into scope of group supervision		Deduction of the participation in relation to article 229 of Directive 2009/138/EC
100%	100%	100%		Dominant	100%	Included into scope of group supervision		Method 1: Full consolidation
100%	100%	100%		Dominant	100%	Included into scope of group supervision		Method 1: Full consolidation
100%	100%	100%		Dominant	100%	Included into scope of group supervision		Method 1: Full consolidation

Country	Identification code of the undertaking	Type of code of the ID of the undertaking	Legal Name of the undertaking	Type of undertaking	Legal form	Category (mutual/non mutual)	Supervisory Authority
C0010	C0020	C0030	C0040	C0050	C0060	C0070	C0080
AUSTRIA	SC/LEI/529900OOW8ELHOXWZ P82/AT/14020		Privatklinik Villach Gesellschaft m.b.H.	Ancillary services undertaking as defined in Article 1 (53) of Delegated Regulation (EU) 2015/35	GmbH	Non-mutual	
AUSTRIA	SC/LEI/529900OOW8ELHOXWZ P82/AT/14130		UNIQA Real Estate Property Holding GmbH	Ancillary services undertaking as defined in Article 1 (53) of Delegated Regulation (EU) 2015/35	GmbH	Non-mutual	
AUSTRIA	SC/LEI/529900OOW8ELHOXWZ P82/AT/14150		"Hotel am Bahnhof" Errichtungs GmbH & Co KG	Ancillary services undertaking as defined in Article 1 (53) of Delegated Regulation (EU) 2015/35	GmbH & Co. KG	Non-mutual	
AUSTRIA	SC/LEI/529900OOW8ELHOXWZ P82/AT/14170		UNIQA Real Estate Finanzierungs GmbH	Ancillary services undertaking as defined in Article 1 (53) of Delegated Regulation (EU) 2015/35	GmbH	Non-mutual	
AUSTRIA	SC/LEI/529900OOW8ELHOXWZ P82/AT/14210		Valida Holding AG	Ancillary services undertaking as defined in Article 1 (53) of Delegated Regulation (EU) 2015/35	Aktiengesellschaft	Non-mutual	
AUSTRIA	SC/LEI/529900OOW8ELHOXWZ P82/AT/14220		EZL Entwicklung Zone Lassallestraße GmbH & Co. KG	Ancillary services undertaking as defined in Article 1 (53) of Delegated Regulation (EU) 2015/35	GmbH & Co. KG	Non-mutual	
AUSTRIA	SC/LEI/529900OOW8ELHOXWZ P82/AT/14240		PremiQaMed Immobilien GmbH	Ancillary services undertaking as defined in Article 1 (53) of Delegated Regulation (EU) 2015/35	GmbH	Non-mutual	
AUSTRIA	SC/LEI/529900OOW8ELHOXWZ P82/AT/14250		PremiQaMed Privatkliniken GmbH	Ancillary services undertaking as defined in Article 1 (53) of Delegated Regulation (EU) 2015/35	GmbH	Non-mutual	
AUSTRIA	SC/LEI/529900OOW8ELHOXWZ P82/AT/14280		PremiQaMed Ambulatorien GmbH	Ancillary services undertaking as defined in Article 1 (53) of Delegated Regulation (EU) 2015/35	GmbH	Non-mutual	
AUSTRIA	SC/LEI/529900OOW8ELHOXWZ P82/AT/14320		R-SKA Baden Betriebs- GmbH	Ancillary services undertaking as defined in Article 1 (53) of Delegated Regulation (EU) 2015/35	GmbH	Non-mutual	
AUSTRIA	SC/LEI/529900OOW8ELHOXWZ P82/AT/14340		Praterstraße Eins Hotelbetriebs GmbH	Ancillary services undertaking as defined in Article 1 (53) of Delegated Regulation (EU) 2015/35	GmbH	Non-mutual	
AUSTRIA	SC/LEI/529900OOW8ELHOXWZ P82/AT/14380		PremiaFIT GmbH	Ancillary services undertaking as defined in Article 1 (53) of Delegated Regulation (EU) 2015/35	GmbH	Non-mutual	
AUSTRIA	SC/LEI/529900OOW8ELHOXWZ P82/AT/14420		UNIQA Ventures GmbH	Ancillary services undertaking as defined in Article 1 (53) of Delegated Regulation (EU) 2015/35	GmbH	Non-mutual	
AUSTRIA	SC/LEI/529900OOW8ELHOXWZ P82/AT/14480		R-FMZ Immobilienholding GmbH	Ancillary services undertaking as defined in Article 1 (53) of Delegated Regulation (EU) 2015/35	GmbH	Non-mutual	
AUSTRIA	SC/LEI/529900OOW8ELHOXWZ P82/AT/14540		UNIQA Retail Property GmbH	Ancillary services undertaking as defined in Article 1 (53) of Delegated Regulation (EU) 2015/35	GmbH	Non-mutual	
AUSTRIA	SC/LEI/529900OOW8ELHOXWZ P82/AT/14580		PKV Beteiligungs GmbH	Ancillary services undertaking as defined in Article 1 (53) of Delegated Regulation (EU) 2015/35	GmbH	Non-mutual	
AUSTRIA	SC/LEI/529900OOW8ELHOXWZ P82/AT/14600		PremiQaMed Beteiligungs GmbH	Ancillary services undertaking as defined in Article 1 (53) of Delegated Regulation (EU) 2015/35	GmbH	Non-mutual	
AUSTRIA	SC/LEI/529900OOW8ELHOXWZ P82/AT/14630		UNIQA Real Estate Inlandsholding GmbH	Ancillary services undertaking as defined in Article 1 (53) of Delegated Regulation (EU) 2015/35	GmbH	Non-mutual	

		Criteria o	finfluence	1		inclusion in the scope	of Group supervision	Group solvency calculation
% capital share	% used for the establishment of consolidated accounts	% voting rights	Other criteria	Level of influence	Proportional share used for group solvency calculation	Yes/No	Date of decision if art. 214 is applied	Method used and under method 1, treatment of the undertaking
C0180	C0190	C0200	C0210	C0220	C0230	C0240	C0250	C0260
25%	0%	25%		Significant	0%	Included into scope of group supervision		Deduction of the participation in relation to article 229 of Directive 2009/138/EC
100%	100%	100%		Dominant	100%	Included into scope of group supervision		Method 1: Full consolidation
100%	100%	100%		Dominant	100%	Included into scope of group supervision		Method 1: Full consolidation
100%	100%	100%		Dominant	100%	Included into scope of group supervision		Method 1: Full consolidation
40%	0%	40%		Significant	40%	Included into scope of group supervision		Method 1: Adjusted equity method
100%	100%	100%		Dominant	100%	Included into scope of group supervision		Method 1: Full consolidation
100%	100%	100%		Dominant	100%	Included into scope of group supervision		Method 1: Full consolidation
100%	100%	100%		Dominant	100%	Included into scope of group supervision		Method 1: Full consolidation
100%	100%	100%		Dominant	100%	Included into scope of group supervision		Method 1: Full consolidation
49%	0%	49%		Significant	0%	Included into scope of group supervision		Deduction of the participation in relation to article 229 of Directive 2009/138/EC
100%	100%	100%		Dominant	100%	Included into scope of group supervision		Method 1: Full consolidation
100%	100%	100%		Dominant	100%	Included into scope of group supervision		Method 1: Full consolidation
100%	100%	100%		Dominant	100%	Included into scope of group supervision		Method 1: Full consolidation
100%	100%	100%		Dominant	100%	Included into scope of group supervision		Method 1: Full consolidation
100%	100%	100%		Dominant	100%	Included into scope of group supervision		Method 1: Full consolidation
35%	0%	35%		Significant	0%	Included into scope of group supervision		Deduction of the participation in relation to article 229 of Directive 2009/138/EC
100%	100%	100%		Dominant	100%	Included into scope of group supervision		Method 1: Full consolidation
100%	100%	100%		Dominant	100%	Included into scope of group supervision		Method 1: Full consolidation

Country	Identification code of the undertaking	Type of code of the ID of the undertaking	Legal Name of the undertaking	Type of undertaking	Legal form	Category (mutual/non mutual)	Supervisory Authority
C0010	C0020	C0030	C0040	C0050	C0060	C0070	C0080
AUSTRIA	SC/LEI/529900OOW8ELHOXWZ P82/AT/14640		SVS Gesundheitszentrum Betriebs-GmbH	Ancillary services undertaking as defined in Article 1 (53) of Delegated Regulation (EU) 2015/35	GmbH	Non-mutual	
AUSTRIA	P82/AT/14730		TRIPLE-A Versicherungsmakler Gesellschaft m.b.H.	Ancillary services undertaking as defined in Article 1 (53) of Delegated Regulation (EU) 2015/35	GmbH	Non-mutual	
AUSTRIA	SC/LEI/529900OOW8ELHOXWZ P82/AT/14750		UNIQA Linzer Strasse 104 GmbH& Co KG	Ancillary services undertaking as defined in Article 1 (53) of Delegated Regulation (EU) 2015/35	GmbH	Non-mutual	
AUSTRIA	SC/LEI/529900OOW8ELHOXWZ P82/AT/14760		Sanus X GmbH	Ancillary services undertaking as defined in Article 1 (53) of Delegated Regulation (EU) 2015/35	GmbH	Non-mutual	
AUSTRIA	SC/LEI/529900OOW8ELHOXWZ P82/AT/14820		UVG Management GmbH	Ancillary services undertaking as defined in Article 1 (53) of Delegated Regulation (EU) 2015/35	GmbH	Non-mutual	
AUSTRIA	SC/LEI/529900OOW8ELHOXWZ P82/AT/14840		Mavie Holding GmbH	Ancillary services undertaking as defined in Article 1 (53) of Delegated Regulation (EU) 2015/35	GmbH	Non-mutual	
AUSTRIA	SC/LEI/529900OOW8ELHOXWZ P82/AT/14870		Speedinvest Co-Invest UVG GmbH & Co KG	Ancillary services undertaking as defined in Article 1 (53) of Delegated Regulation (EU) 2015/35	GmbH & Co. KG	Non-mutual	
AUSTRIA	SC/LEI/529900OOW8ELHOXWZ P82/AT/24860		Mavie Work GmbH	Ancillary services undertaking as defined in Article 1 (53) of Delegated Regulation (EU) 2015/35	GmbH	Non-mutual	
AUSTRIA	SC/LEI/529900OOW8ELHOXWZ P82/AT/44850		Cura Domo Holding GmbH	Ancillary services undertaking as defined in Article 1 (53) of Delegated Regulation (EU) 2015/35	GmbH	Non-mutual	
BOSNIA AND HERZEGOVINA	SC/LEI/529900OOW8ELHOXWZ P82/BA/16110		UNIQA Assistance d.o.o. Sarajevo	Ancillary services undertaking as defined in Article 1 (53) of Delegated Regulation (EU) 2015/35	d.o.o.	Non-mutual	
BULGARIA	SC/LEI/529900OOW8ELHOXWZ P82/BG/15660		Vitosha Auto OOD	Ancillary services undertaking as defined in Article 1 (53) of Delegated Regulation (EU) 2015/35	OOD	Non-mutual	
BULGARIA	SC/LEI/529900OOW8ELHOXWZ P82/BG/15920		UNIQA Software Service Bulgaria OOD	Ancillary services undertaking as defined in Article 1 (53) of Delegated Regulation (EU) 2015/35	OOD	Non-mutual	
SWITZERLAND	SC/LEI/529900OOW8ELHOXWZ P82/CH/12160		UNIQA GlobalCare S.A.	Ancillary services undertaking as defined in Article 1 (53) of Delegated Regulation (EU) 2015/35	S.A. (Aktiengesellschaft)	Non-mutual	
CYPRUS	SC/LEI/529900OOW8ELHOXWZ P82/CY/16540		Lindorcenia Ltd.	Ancillary services undertaking as defined in Article 1 (53) of Delegated Regulation (EU) 2015/35	LC	Non-mutual	
CZECHIA	SC/LEI/529900OOW8ELHOXWZ P82/CZ/15060		UNIQA Real Estate CZ, s.r.o.	Ancillary services undertaking as defined in Article 1 (53) of Delegated Regulation (EU) 2015/35	s.r.o. (limited liability company)	Non-mutual	
CZECHIA	SC/LEI/529900OOW8ELHOXWZ P82/CZ/16430		UNIQA Management Services s.r.o.	Ancillary services undertaking as defined in Article 1 (53) of Delegated Regulation (EU) 2015/35	s.r.o. (limited liability company)	Non-mutual	
CROATIA	SC/LEI/529900OOW8ELHOXWZ P82/HR/15700		UNIQA poslovni centar korzo d.o.o.	Ancillary services undertaking as defined in Article 1 (53) of Delegated Regulation (EU) 2015/35	d.o.o.	Non-mutual	
HUNGARY	SC/LEI/529900OOW8ELHOXWZ P82/HU/15020		UNIQA Raiffeisen Software Service Kft.	Ancillary services undertaking as defined in Article 1 (53) of Delegated Regulation (EU) 2015/35	Kft. (limited liability company)	Non-mutual	

		Criteria o	f influence			Inclusion in the scope	of Group supervision	Group solvency calculation
% capital share	% used for the establishment of consolidated accounts	% voting rights	Other criteria	Level of influence	Proportional share used for group solvency calculation	Yes/No	Date of decision if art. 214 is applied	Method used and under method 1, treatment of the undertaking
C0180	C0190	C0200	C0210	C0220	C0230	C0240	C0250	C0260
49%	0%	49%		Significant	0%	Included into scope of group supervision		Deduction of the participation in relation to article 229 of Directive 2009/138/EC
100%	0%	100%		Dominant	0%	Included into scope of group supervision		Deduction of the participation in relation to article 229 of Directive 2009/138/EC
100%	100%	100%		Dominant	100%	Included into scope of group supervision		Method 1: Full consolidation
100%	0%	100%		Dominant	0%	Included into scope of group supervision		Deduction of the participation in relation to article 229 of Directive 2009/138/EC
100%	0%	100%		Dominant	0%	Included into scope of group supervision		Deduction of the participation in relation to article 229 of Directive 2009/138/EC
100%	100%	100%		Dominant	100%	Included into scope of group supervision		Method 1: Full consolidation
100%	100%	100%		Dominant	100%	Included into scope of group supervision		Method 1: Full consolidation
100%	0%	100%		Dominant	0%	Included into scope of group supervision		Deduction of the participation in relation to article 229 of Directive 2009/138/EC
39%	0%	39%		Significant	0%	Included into scope of group supervision		Deduction of the participation in relation to article 229 of Directive 2009/138/EC
100%	0%	100%		Dominant	0%	Included into scope of group supervision		Deduction of the participation in relation to article 229 of Directive 2009/138/EC
100%	100%	100%		Dominant	100%	Included into scope of group supervision		Method 1: Full consolidation
100%	0%	100%		Dominant	0%	Included into scope of group supervision		Deduction of the participation in relation to article 229 of Directive 2009/138/EC
100%	100%	100%		Dominant	100%	Included into scope of group supervision		Method 1: Full consolidation
50%	0%	50%		Significant	0%	Included into scope of group supervision		Deduction of the participation in relation to article 229 of Directive 2009/138/EC
100%	100%	100%		Dominant	100%	Included into scope of group supervision		Method 1: Full consolidation
100%	100%	100%		Dominant	100%	Included into scope of group supervision		Method 1: Full consolidation
100%	100%	100%		Dominant	100%	Included into scope of group supervision		Method 1: Full consolidation
60%	100%	60%		Dominant	60%	Included into scope of group supervision		Method 1: Full consolidation

Country	Identification code of the undertaking	Type of code of the ID of the undertaking	Legal Name of the undertaking	Type of undertaking	Legal form	Category (mutual/non mutual)	Supervisory Authority
C0010 HUNGARY	C0020 SC/LEI/529900OOW8ELHOXWZ	C0030	C0040 UNIQA Plaza Irodaház	C0050	C0060 Kft. (limited liability	C0070 Non-mutual	C0080
	P82/HU/15050		és Ingatlankezelő Kft.	Ancillary services undertaking as defined in Article 1 (53) of Delegated Regulation (EU) 2015/35	company)	Non-mutual	
HUNGARY	SC/LEI/529900OOW8ELHOXWZ P82/HU/15140		UNIQA Ingatlanhasznosító Kft.	Ancillary services undertaking as defined in Article 1 (53) of Delegated Regulation (EU) 2015/35	Kft. (limited liability company)	Non-mutual	
HUNGARY	SC/LEI/529900OOW8ELHOXWZ P82/HU/15180		UNIQA Szolgáltató Kft.	Ancillary services undertaking as defined in Article 1 (53) of Delegated Regulation (EU) 2015/35	Kft. (limited liability company)	Non-mutual	
HUNGARY	SC/LEI/529900OOW8ELHOXWZ P82/HU/15190		UNIQA Claims Services International Kft.	Ancillary services undertaking as defined in Article 1 (53) of Delegated Regulation (EU) 2015/35	Kft. (limited liability company)	Non-mutual	
HUNGARY	SC/LEI/529900OOW8ELHOXWZ P82/HU/15690		Pretium Ingatlan Kft.	Ancillary services undertaking as defined in Article 1 (53) of Delegated Regulation (EU) 2015/35	Kft. (limited liability company)	Non-mutual	
HUNGARY	SC/LEI/529900OOW8ELHOXWZ P82/HU/15710		UNIQA-Invest Kft.	Ancillary services undertaking as defined in Article 1 (53) of Delegated Regulation (EU) 2015/35	Kft. (limited liability company)	Non-mutual	
HUNGARY	SC/LEI/529900OOW8ELHOXWZ P82/HU/15840		IPM International Property Management Kft.	Ancillary services undertaking as defined in Article 1 (53) of Delegated Regulation (EU) 2015/35	Kft. (limited liability company)	Non-mutual	
HUNGARY	SC/LEI/529900OOW8ELHOXWZ P82/HU/16270		CherryHUB BSC Kft.	Ancillary services undertaking as defined in Article 1 (53) of Delegated Regulation (EU) 2015/35	Kft. (limited liability company)	Non-mutual	
HUNGARY	SC/LEI/529900OOW8ELHOXWZ P82/HU/16510		CherryHUB Scale 55150 Kft.	Ancillary services undertaking as defined in Article 1 (53) of Delegated Regulation (EU) 2015/35	Kft. (limited liability company)	Non-mutual	
POLAND	SC/LEI/529900OOW8ELHOXWZ P82/PL/15850		UNIQA Real Estate Polska Sp. z o.o.	Ancillary services undertaking as defined in Article 1 (53) of Delegated Regulation (EU) 2015/35	Sp. z o.o.	Non-mutual	
POLAND	SC/LEI/529900OOW8ELHOXWZ P82/PL/16180		UNIQA Services Sp. z o.o.	Ancillary services undertaking as defined in Article 1 (53) of Delegated Regulation (EU) 2015/35	Sp. z o.o.	Non-mutual	
POLAND	SC/LEI/529900OOW8ELHOXWZ P82/PL/16280		Software Park Kraków Sp. z o.o.	Ancillary services undertaking as defined in Article 1 (53) of Delegated Regulation (EU) 2015/35	Sp. z o.o.	Non-mutual	
POLAND	SC/LEI/529900OOW8ELHOXWZ P82/PL/16290		Zablocie Park Sp.z.o.o	Ancillary services undertaking as defined in Article 1 (53) of Delegated Regulation (EU) 2015/35	Sp. z o.o.	Non-mutual	
POLAND	SC/LEI/529900OOW8ELHOXWZ P82/PL/16300		City One Park Sp.z o.o.	Ancillary services undertaking as defined in Article 1 (53) of Delegated Regulation (EU) 2015/35	Sp. z o.o.	Non-mutual	
POLAND	SC/LEI/529900OOW8ELHOXWZ P82/PL/16360		TREIMORFA PROJECT Sp.z o.o.	Ancillary services undertaking as defined in Article 1 (53) of Delegated Regulation (EU) 2015/35	Sp. z o.o.	Non-mutual	
POLAND	SC/LEI/529900OOW8ELHOXWZ P82/PL/16370		Treimorfa Hotel Sp. z o.o.	Ancillary services undertaking as defined in Article 1 (53) of Delegated Regulation (EU) 2015/35	Sp. z o.o.	Non-mutual	
POLAND	SC/LEI/529900OOW8ELHOXWZ P82/PL/16380		UNIQA Polska S.A.	Ancillary services undertaking as defined in Article 1 (53) of Delegated Regulation (EU) 2015/35	Spółka akcyjna	Non-mutual	
POLAND	SC/LEI/529900OOW8ELHOXWZ P82/PL/16520		Carpathia Office Sp.z o.o.	Ancillary services undertaking as defined in Article 1 (53) of Delegated Regulation (EU) 2015/35	Sp.zo.o.	Non-mutual	

		Criteria o	f influence			Inclusion in the scope	of Group supervision	Group solvency calculation
% capital share	% used for the establishment of consolidated accounts	% voting rights	Other criteria	Level of influence	Proportional share used for group solvency calculation	Yes/No	Date of decision if art. 214 is applied	Method used and under method 1, treatment of the undertaking
C0180	C0190	C0200	C0210	C0220	C0230	C0240	C0250	C0260
100%		100%		Dominant		Included into scope of group supervision		Method 1: Full consolidation
100%	100%	100%		Dominant	100%	Included into scope of group supervision		Method 1: Full consolidation
100%	100%	100%		Dominant	100%	Included into scope of group supervision		Method 1: Full consolidation
100%	0%	100%		Dominant	0%	Included into scope of group supervision		Deduction of the participation in relation to article 229 of Directive 2009/138/EC
100%	100%	100%		Dominant	100%	Included into scope of group supervision		Method 1: Full consolidation
100%	100%	100%		Dominant	100%	Included into scope of group supervision		Method 1: Full consolidation
100%	100%	100%		Dominant	100%	Included into scope of group supervision		Method 1: Full consolidation
100%	100%	100%		Dominant	100%	Included into scope of group supervision		Method 1: Full consolidation
100%	0%	100%		Dominant	0%	Included into scope of group supervision		Deduction of the participation in relation to article 229 of Directive 2009/138/EC
100%	100%	100%		Dominant	100%	Included into scope of group supervision		Method 1: Full consolidation
100%	0%	100%		Dominant	0%	Included into scope of group supervision		Deduction of the participation in relation to article 229 of Directive 2009/138/EC
100%	100%	100%		Dominant	100%	Included into scope of group supervision		Method 1: Full consolidation
100%	100%	100%		Dominant	100%	Included into scope of group supervision		Method 1: Full consolidation
100%	100%	100%		Dominant	100%	Included into scope of group supervision		Method 1: Full consolidation
93%	100%	93%		Dominant	93%	Included into scope of group supervision		Method 1: Full consolidation
93%	100%	93%		Dominant	93%	Included into scope of group supervision		Method 1: Full consolidation
100%	100%	100%		Dominant	100%	Included into scope of group supervision		Method 1: Full consolidation
50%	0%	50%		Significant	0%	Included into scope of group supervision		Deduction of the participation in relation to article 229 of Directive 2009/138/EC

Country	Identification code of the undertaking	Type of code of the ID of the undertaking	Legal Name of the undertaking	Type of undertaking	Legal form	Category (mutual/non mutual)	Supervisory Authority
C0010 POLAND	C0020 SC/LEI/529900OOW8ELHOXWZ	C0030	C0040	C0050 Ancillary services undertaking	C0060	C0070	C0080
POLAND	P82/PL/16530		Meduza M65 Sp.z o.o.	as defined in Article 1 (53) of Delegated Regulation (EU) 2015/35	Sp.zo.o.	Non-mutual	
POLAND	SC/LEI/529900OOW8ELHOXWZ P82/PL/16550		GD&K Consulting Sp.z o.o.	Ancillary services undertaking as defined in Article 1 (53) of Delegated Regulation (EU) 2015/35	Sp.zo.o.	Non-mutual	
POLAND	SC/LEI/529900OOW8ELHOXWZ P82/PL/16570		Zablocie Park B Sp.z o.o.	Ancillary services undertaking as defined in Article 1 (53) of Delegated Regulation (EU) 2015/35	Sp.zo.o.	Non-mutual	
POLAND	SC/LEI/529900OOW8ELHOXWZ P82/PL/16640		Maraton Park Sp.z o.o.	Ancillary services undertaking as defined in Article 1 (53) of Delegated Regulation (EU) 2015/35	Sp.zo.o.	Non-mutual	
POLAND	SC/LEI/529900OOW8ELHOXWZ P82/PL/26590		OVOTZ Design Lab Sp.z o.o.	Ancillary services undertaking as defined in Article 1 (53) of Delegated Regulation (EU) 2015/35	Sp.zo.o.	Non-mutual	
POLAND	SC/LEI/529900OOW8ELHOXWZ P82/PL/26600		GD&K Investment sp. Z o.o. & s-ka Projekt Bosacka sp. k	Ancillary services undertaking as defined in Article 1 (53) of Delegated Regulation (EU) 2015/35	Sp.k.	Non-mutual	
POLAND	SC/LEI/529900OOW8ELHOXWZ P82/PL/26610		OVOTZ Design Lab Sp.z o.o. & ska sp.k.	Ancillary services undertaking as defined in Article 1 (53) of Delegated Regulation (EU) 2015/35	Sp.k.	Non-mutual	
POLAND	SC/LEI/529900OOW8ELHOXWZ P82/PL/26620		Projekt Bosacka Sp. z o.o.	Ancillary services undertaking as defined in Article 1 (53) of Delegated Regulation (EU) 2015/35	Sp.zo.o.	Non-mutual	
ROMANIA	SC/LEI/529900OOW8ELHOXWZ P82/RO/15680		Floreasca Tower SRL	Ancillary services undertaking as defined in Article 1 (53) of Delegated Regulation (EU) 2015/35	S.R.L. (limited liability company)	Non-mutual	
ROMANIA	SC/LEI/529900OOW8ELHOXWZ P82/RO/16500		Light Investment Cotroceni s.r.l.	Ancillary services undertaking as defined in Article 1 (53) of Delegated Regulation (EU) 2015/35	S.R.L. (limited liability company)	Non-mutual	
SERBIA	SC/LEI/529900OOW8ELHOXWZ P82/RS/15830		Renaissance Plaza d.o.o.	Ancillary services undertaking as defined in Article 1 (53) of Delegated Regulation (EU) 2015/35	d.o.o.	Non-mutual	
SERBIA	SC/LEI/529900OOW8ELHOXWZ P82/RS/16160		sTech d.o.o	Ancillary services undertaking as defined in Article 1 (53) of Delegated Regulation (EU) 2015/35	d.o.o.	Non-mutual	
SLOVAKIA	SC/LEI/529900OOW8ELHOXWZ P82/SK/15080		UNIQA Real s.r.o.	Ancillary services undertaking as defined in Article 1 (53) of Delegated Regulation (EU) 2015/35	s.r.o. (limited liability company)	Non-mutual	
SLOVAKIA	SC/LEI/529900OOW8ELHOXWZ P82/SK/15810		UNIQA Group Service Center Slovakia, spol. s r.o.	Ancillary services undertaking as defined in Article 1 (53) of Delegated Regulation (EU) 2015/35	s.r.o. (limited liability company)	Non-mutual	
SLOVAKIA	SC/LEI/529900OOW8ELHOXWZ P82/SK/15890		UNIQA Real III, spol. s r.o.	Ancillary services undertaking as defined in Article 1 (53) of Delegated Regulation (EU) 2015/35	s.r.o. (limited liability company)	Non-mutual	
UKRAINE	SC/LEI/529900OOW8ELHOXWZ P82/UA/15860		Black Sea Investment Capital LLC	Ancillary services undertaking as defined in Article 1 (53) of Delegated Regulation (EU) 2015/35	ШС	Non-mutual	
UKRAINE	SC/LEI/529900OOW8ELHOXWZ P82/UA/16050		AVE-PLAZA LLC	Ancillary services undertaking as defined in Article 1 (53) of Delegated Regulation (EU) 2015/35	ШС	Non-mutual	
UKRAINE	SC/LEI/529900OOW8ELHOXWZ P82/UA/16060		Asena LLC	Ancillary services undertaking as defined in Article 1 (53) of Delegated Regulation (EU) 2015/35	ШС	Non-mutual	

		Criteria o	f influence			Inclusion in the scope	of Group supervision	Group solvency calculation
% capital share	% used for the establishment of consolidated accounts	% voting rights	Other criteria	Level of influence	Proportional share used for group solvency calculation	Yes/No	Date of decision if art. 214 is applied	Method used and under method 1, treatment of the undertaking
C0180	C0190	C0200	C0210	C0220	C0230	C0240	C0250	C0260
50%	0%	50%		Significant		Included into scope of group supervision		Deduction of the participation in relation to article 229 of Directive 2009/138/EC
50%	0%	50%		Significant	0%	Included into scope of group supervision		Deduction of the participation in relation to article 229 of Directive 2009/138/EC
100%	100%	100%		Dominant	100%	Included into scope of group supervision		Method 1: Full consolidation
100%	100%	100%		Dominant	100%	Included into scope of group supervision		Method 1: Full consolidation
100%	0%	100%		Dominant	0%	Included into scope of group supervision		Deduction of the participation in relation to article 229 of Directive 2009/138/EC
100%	0%	100%		Dominant	0%	Included into scope of group supervision		Deduction of the participation in relation to article 229 of Directive 2009/138/EC
100%	0%	100%		Dominant	0%	Included into scope of group supervision		Deduction of the participation in relation to article 229 of Directive 2009/138/EC
100%	0%	100%		Dominant	0%	Included into scope of group supervision		Deduction of the participation in relation to article 229 of Directive 2009/138/EC
100%	100%	100%		Dominant	100%	Included into scope of group supervision		Method 1: Full consolidation
100%	100%	100%		Dominant	100%	Included into scope of group supervision		Method 1: Full consolidation
100%	100%	100%		Dominant	100%	Included into scope of group supervision		Method 1: Full consolidation
100%	100%	100%		Dominant	100%	Included into scope of group supervision		Method 1: Full consolidation
100%	100%	100%		Dominant	100%	Included into scope of group supervision		Method 1: Full consolidation
100%	100%	100%		Dominant	100%	Included into scope of group supervision		Method 1: Full consolidation
100%	100%	100%		Dominant	100%	Included into scope of group supervision		Method 1: Full consolidation
100%	100%	100%		Dominant	100%	Included into scope of group supervision		Method 1: Full consolidation
100%	100%	100%		Dominant	100%	Included into scope of group supervision		Method 1: Full consolidation
100%	100%	100%		Dominant	100%	Included into scope of group supervision		Method 1: Full consolidation

Appendix III - Regulatory requirements for the SFCR

This section lists the regulatory requirements upon which this SFCR is based and with which it corresponds and complies. In addition to these regulatory requirements this document is also in accordance with Articles 51 to 56 of Directive (EU) 2009/138/EC (Level 1) and Sections 241 to 245 of the 2016 Austrian Insurance Supervision Act (VAG 2016, Level 4).

Chapter A

This chapter contains information on the company's business and performance, in accordance with Article 293 of the Delegated Regulation (EU) (Level 2) as well as guidelines 1 and 2 EIOPA-BoS-15/109 (Level 3). Article 359 (a) of the Delegated Regulation (EU) (Level 2) also applies for the reporting at Group level, as well as guideline 14 EIOPA-BoS-15/109 (Level 3).

Chapter B

This chapter contains information on the company's system of governance, in accordance with Article 294 of the Delegated Regulation (EU) (Level 2) as well as guidelines 3 and 4 EIOPA-BoS-15/109 (Level 3). Article 359 (b) of the Delegated Regulation (EU) (Level 2) also applies for the reporting at Group level.

Chapter C

This chapter contains information on the company's risk profile, in accordance with Article 295 of the Delegated Regulation (EU) (Level 2) as well as guideline 5 EIOPA-BoS-15/109 (Level 3). Article 359 (c) of the Delegated Regulation (EU) (Level 2) also applies for the reporting at Group level.

Chapter D

This chapter contains information on the measurement requirements for Solvency II, in accordance with Article 296 of the Delegated Regulation (EU) (Level 2) as well as guidelines 6 to 10 EIOPA-BoS-15/109 (Level 3). Article 359 (d) of the Delegated Regulation (EU) (Level 2) also applies for the reporting at Group level.

Chapter E

This chapter contains information on the company's capital management, in accordance with Articles 297 and 298 of the Delegated Regulation (EU) (Level 2) as well as guidelines 11 to 13 EIOPA-BoS-15/109 (Level 3). Article 359 (e) of the Delegated Regulation (EU) (Level 2) also applies for the reporting at Group level, as well as guideline 15 EIOPA-BoS-15/109 (Level 3).

List of figures

Figure 1: Distribution of premiums by UNIQA Group's lines of business	5
Figure 2: Risk profile of the UNIQA Group (in € million)	
Figure 3: Distribution of the overall capital requirement across risk sub-modules	7
Figure 4: Shareholder structure of UNIQA Insurance Group AG	9
Figure 5: Group structure of the UNIQA Group	9
Figure 6: Premiums written, including savings portions from unit- and index-linked life insurance (in € million)	10
Figure 7: Premiums by geographical areas (in € million)	11
Figure 8: Distribution of departments	23
Figure 9: Presentation of the reporting lines of the key functions	27
Figure 10: Core remuneration principles	33
Figure 11: Process for reviewing professional qualifications and personal trustworthiness	38
Figure 12: Organisational structure of the risk management system	40
Figure 13: Risk strategy	41
Figure 14: Target capitalisation of the UNIQA Group	41
Figure 15: Strategy and planning process	44
Figure 16: Risk identification	45
Figure 17: Structure of the solvency capital requirement	49
Figure 18: Risk profile of the UNIQA Group (in € million)	51
Figure 19: Presentation of the net asset value approach for underwriting risk	55
Figure 20: Non-life and health technical provisions (similar to non-life, in € million)	81
Figure 21: Life and health (similar to life technique) technical provisions (in € million)	86
Figure 22: Loss absorption	94
Figure 23: Structure of the partial internal model	100

List of tables

Table 1: Reports on the solvency and financial condition of the subsidiaries in the UNIQA Group	7
Table 2: Technical result in non-life insurance by essential business lines – gross	12
Table 3: Technical result in non-life insurance by essential business lines – net	12
Table 4: Technical result in non-life insurance by main geographic areas	13
Table 5: Technical result in life insurance by essential business lines – gross	13
Table 6: Technical result in life insurance by essential business lines – net	14
Table 7: Technical result in life insurance by main geographic areas	14
Table 8: Changes in premiums, insurance benefits and operating expenses	15
Table 9: Net investment income by type of income, excluding loans	16
Table 10: Amounts recognised in the consolidated financial statements in accordance with IFRSs	18
Table 11: Other income according to IFRSs	18
Table 12: Other expenses according to IFRSs	19
Table 13: Related party transactions – companies	35
Table 14: Related party transactions – individuals	35
Table 15: Risk profile of the UNIQA Group	50
Table 16: Risk sub-modules for non-life and health (similar to non-life) underwriting risk	52
Table 17: Risk sub-modules for life underwriting risk	52
Table 18: Non-life underwriting risk	53
Table 19: Life underwriting risk	53
Table 20: Health underwriting risk	54
Table 21: Health underwriting risk (similar to life technique)	54
Table 22: Shocks used for each risk sub-module	55
Table 23: Shocks used for each risk sub-module	56
Table 24: Market risk modules including change factors	59
Table 25: Capital requirement for market risk	59
Table 26: Results of the sensitivity calculation	62
Table 27: Type 1 and Type 2 credit and default risk	62
Table 28: Expected profits included in future premiums (EPIFP)	
Table 29: Solvency capital requirement for the operational risk	65
Table 30: Exposure by NACE categories	67
Table 31: Exposure by country	68
Table 32: Foreign currency exchange rates	
Table 33: Assets in accordance with Solvency II	70
Table 34: Goodwill	71
Table 35: Deferred acquisition costs	71
Table 36: Intangible assets	71
Table 37: Deferred tax assets	72
Table 38: Property, plant and equipment held for own use	72
Table 39: Property (other than for own use)	
Table 40: Shares in affiliated companies, including equity investments	
Table 41: Equities	
Table 42: Bonds	
Table 43: Undertakings for collective investment in transferable securities	75
Table 44: Derivatives	

Table 45: Deposits other than cash equivalents	75
Table 46: Assets held for index-linked and unit-linked contracts	75
Table 47: Loans and mortgages	75
Table 48: Recoverables from reinsurance contracts	76
Table 49: Deposits with cedants	76
Table 50: Insurance and intermediaries receivables	76
Table 51: Reinsurance receivables	77
Table 52: Receivables (trade, not insurance)	77
Table 53: Treasury shares (held directly)	77
Table 54: Cash and cash equivalents	77
Table 55: Any other assets, not shown elsewhere	77
Table 56: Measurement of technical provisions	78
Table 57: Measurement of non-life technical provisions – gross	81
Table 58: Measurement of technical provisions (non-life)	84
Table 59: Interest rate assumptions	85
Table 60: Measurement of technical provisions – gross	86
Table 61: Volatility adjustments	87
Table 62: Other liabilities	88
Table 63: Provisions other than technical provisions	88
Table 64: Pension benefit obligations	88
Table 65: Calculation factors applied	89
Table 66: Deposits from reinsurers	89
Table 67: Deferred tax liabilities	89
Table 68: Overview of the origins of deferred tax	90
Table 69: Derivatives	90
Table 70: Liabilities to banks	90
Table 71: Financial liabilities other than liabilities to banks	90
Table 72: Liabilities to insurance companies and intermediaries	90
Table 73: Liabilities to reinsurance companies	91
Table 74: Payables (trade, not insurance)	91
Table 75: Subordinated liabilities	91
Table 76: Any other liabilities, not shown elsewhere	91
Table 77: Overview of inputs and pricing models for the individual assets and liabilities	92
Table 78: Reconciliation of IFRS Group equity with regulatory own funds	94
Table 79: Information on own funds	95
Table 80: Subordinated debt securities	96
Table 81: Eligible own funds (general)	96
Table 82: Eligible own funds at the reporting date	97
Table 83: Restrictions on transferability at Group level	
Table 84: UNIQA Group overview	
Table 85: Businesses within the framework of the partial internal model	
Table 86: Risk categorisation in the standard formula and the partial internal model	
Table 87: Calculation of the probability distribution	
Table 88: Categories of risk and data required	

Glossary

Term	Notes
(Partial) internal model	Internally generated model developed by the insurance or reinsurance entity concerned and at the instruction of the FMA to calculate
(Partial) internal model	the solvency capital requirement or relevant risk modules (on a partial basis).
Reinsurance premiums ceded	Proportion of premiums to which the reinsurer is entitled as a result of assuming certain risks within the scope of reinsurance coverage.
Premiums earned - gross	Total gross premiums written less the change in gross premiums carried forward for the direct insurance business.
	Total gross premiums written minus the change in gross premiums carried forward in relation to the total direct insurance business and
Premiums earned - net	inward reinsurance business, reduced by the amount in relation to reinsurance ceded. Total gross premiums written less change in
	gross unearned premiums related to the sum of direct business and business accepted for reinsurance, less the amount ceded to
Deferred acquisition costs	These include the costs of the insurance company incurred in connection with the acquisition of new or the extension of existing
Deferred acquisition costs	contracts. Costs such as acquisition commissions as well as costs for processing applications and risk assessments are some of the
Expenses incurred	All the entity's technical expenses allocated to the reporting period.
Acquisition costs	The amount paid to acquire an asset in cash or cash equivalents or the fair value of another form of compensation at the time of
N	Interests in the profit/(loss) for the period which are attributable to third parties outside of the Group that hold shares in affiliates and
Non-controlling interests	not to the Group.
A + - U + i	The structure of investments, i.e. the proportional composition of the overall investments from the different types of investment (e.g.
Asset allocation	equities, fixed-income securities, holdings, land and buildings, money market instruments).
	Management concept whereby decisions related to company assets and the equity and liabilities are coordinated. Strategies on the
Asset liability management	assets and liabilities are formulated, implemented, monitored and revised for this in a continuous process in order to achieve the
	financial targets with specified risk tolerances and limitations.
	Associates are all the entities over which UNIOA has significant influence but does not exercise control or joint control over their
Associates	financial and operating policies. This is generally the case as soon as there is a voting share of between 20 and 50 per cent or a
	comparable significant influence is guaranteed legally or in practice via other contractual regulations.
	This item includes acquisition expenses, portfolio management expenses and the expenses for implementing reinsurance. The operating
Operating expenses	expenses remain for the company's own account following deduction of the commissions and profit participation received from the
	reinsurance business ceded.
Fair value	The fair value is the price that would be collected in an ordinary business transaction between market participants for the sale of an
Tan Yarao	asset or that would be paid for transferring a liability.
Benchmark method	An accounting and valuation method preferred in IFRS accounting.
Value of business in force (VBI)	Designates the present value of future profits arising from life insurance contracts, less the present value of the costs arising from the
value of business in force (VBI)	capital to be held in connection with this business.
Best estimate	This is the probability-weighted average of future cash flows taking into account the expected present value and using the relevant risk-
Dest estimate	free yield curve.
Combined ratio	Sum of the operating expenses and insurance benefits relative to the premiums earned, net in all cases – in property and casualty
Corporate governance	Corporate governance refers to the legal and factual frame-work for managing and monitoring companies. Corporate governance
- Corporate governance	regulations are used in order to ensure transparency and thereby boost confidence in responsible company management and controls
Insurance provision	Provision in the amount of the existing obligation to pay insurance benefits and reimbursements, predominantly in life and health
·	insurance. The provision is determined using actuarial methods as a balance of the present value of future obligations less the present
Direct insurance/insurance business	This relates to those contracts that a direct insurer enters into with private individuals or companies. The opposite of this is insurance
acquired with the company itself	acquired as a reinsurer (indirect business) for business acquired from another primary insurer or a reinsurer.

Duration	Duration refers to the weighted average term of an interest rate-sensitive investment or of a portfolio and is a measure of risk for the sensitivity of investments in the event of changes to interest rates.
	The ECM is UNIQA's assessment is based on the EIOPA standard formula for calculating the risk capital requirement with the variations
Economic capital model (ECM)	of the risk exposure for EEA (European Economic Area) government bonds and handling of asset backed securities, and using the partial internal model for property and casualty insurance.
Economic capital requirement (ECR)	The ECR is the risk capital requirement that results from the economic capital model. See also Overall solvency needs.
Net	The part of risk which is assumed but that the insurer/reinsurer does not cede as reinsurance.
Return on equity (ROE)	The return on equity is the ratio of the profit/(loss) for the period to the average equity, after deducting non-controlling interests in each of
Own funds	In the case of stock corporations, the paid-in share capital; in the case of insurance associations (to the extent that the own funds are used to cover losses), the capital reserves, the retained earnings and the risk reserve together with the net retained profit not
Equity method	Investment in associates is accounted for using this method. The value assessed corresponds with the Group's share in these companies' equity. With investments in companies that prepare consolidated financial statements themselves, their Group equity is assessed accordingly in each case. Within the scope of ongoing measurement, this value must be updated to incorporate proportional changes in equity with the share of net income/(loss) being allocated to consolidated profit/(loss).
Supplementary capital	Paid-in capital that is provided to the insurance company for a minimum of five years with a waiver of the right to cancel under the relevant agreement, and for which interest may only be paid provided that this is covered by the annual net profit.
Financial Accounting Standards (FAS)	US Financial Accounting Standards which set out the details on US GAAP (Generally Accepted Accounting Principles).
Amortised cost	Amortised cost is the acquisition cost less permanent impairment (such as ongoing depreciation, amortisation and impairment losses).
Gross (premiums written)	The gross (premiums written) includes details on the items in the balance sheet and the income statement, excluding the proportion from reinsurance.
Overall solvency needs (OSN)	Designates the company's individual risk assessment and capital requirements resulting from this. Corresponds to the ECR at UNIQA.
Profit participation	In life and health insurance the policyholders with profit participation insurance contracts must be allowed under statutory and contractual provisions to participate appropriately in the company's surpluses generated. The level of this profit participation is
Hedging	Hedging against unwanted changes in exchange rates or prices using an appropriate offsetting item, particularly derivative financial
IAS International	Accounting Standards.
IFRS International	Financial Reporting Standards. Since 2002 the term IFRSs has applied to the overall concept of standards adopted by the International Accounting Standards Board. Standards already adopted beforehand continue to be referred to as International Accounting Standards
Tiers	Classification of the basic own fund components into Tier 1, Tier 2 and Tier 3 capital using the own funds list in accordance with the criteria specified in the EU implementing regulation. If a component of basic own funds is not included in the list, an entity must carry out its own assessment and decide on a classification.
Cost ratio	Ratio of total insurance operating expenses (net of reinsurance commissions received and share of profit from reinsurance ceded) to consolidated premiums earned (including savings portions of unit-linked and index-linked life insurance).
Minimum capital requirement (MCR)	The MCR is the minimum level of security below which the eligible basic own funds should not fall. It is calculated using a formula in relation to the solvency capital requirement (see SCR).
Subordinated liabilities	Liabilities that can only be repaid following the rest of the liabilities in the event of liquidation or bankruptcy.
Revaluation reserves	Unrealised gains and losses resulting from the difference between the fair value and the amortised cost are recorded directly in the equity in the item "Revaluation reserve" without affecting profit, and following deduction of deferred tax and deferred profit participation
Own risk and solvency assessment (ORSA)	Forward-looking risk and solvency assessment process carried out by the entity itself. It forms an integral part of corporate strategy and
Net asset value (NAV)	the planning process - but at the same time also part of the overall risk management strategy. The net asset value results from the residual amount between the assets measured at fair value and the liabilities measured at fair value
Premiums	and is a synonym for economic own funds. Total premiums written. All premiums from contracts written in the financial year from business acquired by the company directly and as
Tromanic	inward reinsurance.
Unearned premiums	The part of the premiums that represents the compensation for the insurance period after the reporting date but which has not yet been earned as at the reporting date. Except in the case of life insurance, unearned premiums must be stated in the balance sheet as a separate item under the technical provisions.
Retrocession	Retrocession means reinsurance of inward reinsurance and is used as a risk policy instrument by professional reinsurance companies as well as in active reinsurance by other insurance companies.
Risk appetite	Conscious assumption and handling of risk within risk-bearing capacity.
Risk limit	Limits the level of risk and ensures that, based on a specified probability, a certain level of loss or a certain negative variance from budgeted values (estimated performance) is not exceeded.
Risk margin	Pursuant to the Section 161 of the Austrian Insurance Supervision Act 2016, the risk margin is an add-on to the best estimate to ensure that the value of technical provisions equates to the amount that insurers and reinsurers would need so that they are able to assume and satisfy their insurance and reinsurance obligations.
Provision for unsettled claims	Also known as a claims provision; takes into account obligations from claims that have already occurred as at the reporting date but which have not yet been settled in full.
Provisions for premium refunds and profit participation	The part of the surplus set aside for future distribution to the policyholders is placed in the provisions for premium refunds or profit participation. Deferred amounts are also accounted for in the provision.
Reinsurance	An insurance company insures part of its risk via another insurance company.
Loss ratio	The ratio of insurance benefits in property and casualty insurance to premiums earned.
	Bodies or committees that must be established under mandatory statutory requirements; they prepare regular reports to be submitted
Key functions Solvency capital requirement (SCR)	to the management board and supervisory board of an entity. The reported information is used for the purposes of review and decision— The eligible own funds that insurers or reinsurers must hold to enable them to absorb significant losses and give reasonable assurance to policyholders and beneficiaries that payments will be made as they fall due. It is calculated to ensure that all quantifiable risks (such as market risk, credit risk, underwriting risk) are taken into account. It covers both current operating activities and the new business
	expected in the subsequent twelve months.

Solvency	An insurance company's equity base.
Solvency II	European Union Directive on publication obligations and solvency regulations in terms of insurance company's own funds.
	Total of the assets and liabilities of an insurance or reinsurance entity (defined differently from the financial reporting requirements
Solvency balance sheet	under IFRS). Assets and liabilities are measured at the amount that would be agreed for exchange or settlement between independent,
	knowledgeable, willing parties.
Standard formula	Standard formula for calculating the solvency capital requirement in accordance with section 177 of the Austrian Insurance Supervision
Standard formula	Act 2016
Stress test	Stress tests are a special form of scenario analysis. The objective is to provide a quantitative statement on the loss potential for
Stress test	portfolios in the event of extreme market fluctuations.
US GAAP	The United States Generally Accepted Accounting Principles are the US accounting principles.
Malica at state	Risk quantification method. This involves the calculation of the expected value of a loss that may arise in the event of unfavourable
Value-at-risk	market developments with a probability specified within a defined period.
A CCILI-1- d	The parent company and its subsidiaries are affiliated companies.
Affiliated company	Subsidiaries are entities controlled by UNIQA.
	All premiums due during the financial year arising from insurance contracts under direct insurance business, regardless of whether
Premiums written – gross	these premiums relate (either wholly or partially) to a later financial
	year.
Premiums written - net	Total premiums from direct insurance business and inward reinsurance less amounts in respect of reinsurance ceded.
	Total of insurance benefit payments and changes in the claims provision during the financial year in connection with direct insurance
Insurance benefits – gross	and reinsurance contracts. This does not include claims settlement expenses and changes in the provisions for claims settlement
	Total of insurance benefit payments and changes in the claims provision during the financial year in relation to the total of direct
Insurance benefits - net	insurance and inward reinsurance business, less the amount related to reinsurance ceded. This does not include claims settlement
	expenses and changes in the provisions for claims settlement expenses.
	The available-for-sale financial assets include financial assets that are neither due to be held until final maturity, nor have they been
Available-for-sale financial assets	acquired for short-term trading purposes. Available-for-sale financial assets are measured at fair value. Fluctuations in value are
	recorded in other comprehensive income in the consolidated statement of comprehensive income.

Imprint

Owner and publisher

UNIQA Insurance Group AG Commercial registry no.: 92933t

Concept, advice, editorial work and design

Male Huber Friends GmbH / www.mhfriends.at **Translation and linguistic consulting**

ASI GmbH / www.asint.at

Contact

UNIQA Österreich Versicherungen AG Integrated Risk Management Untere Donaustrasse 21, 1029 Vienna, Austria E-Mail: rmr@uniqa.at

www.uniqagroup.com